SMART DELIVERABLE

Sustainability Hotspots Analysis of the Mobile Phone Lifecycle



We study the barriers and drivers for market actors' contribution to the UN Sustainable Development Goals within planetary boundaries, with the aim of achieving Policy Coherence for Development.

Project coordinator

University of Oslo

Project leader

Professor Beate Sjåfjell

| Project number: | Project acronym: |
|---|-------------------------------------|
| 693642 | SMART |
| Start date: 01.03.2016 | Duration: 48 months |
| Deliverable ID: D4.1 | Due date of deliverable: 30.11.2017 |
| Lead beneficiary for this deliverable: University of Oslo | Dissemination: Public |
| Authorlist | · |

Author list:

Maja van der Velden, Department of Informatics, University of Oslo

Mark B. Taylor, Fafo Research Foundation, Oslo


Document history:

First version, submitted 30.11.2017

FUNDED BY THE EUROPEAN UNION



This project has received funding from the European Union's Horizon 2020 research and innovation programme under grant agreement No 693642. The contents of this presentation are the sole responsibility of the SMART project and do not necessarily reflect the views of the European Union.



Sustainability Hotspots Analysis of the Mobile Phone Lifecycle

Interim Report of Findings in Work Package 4, Sustainable Market Actors for Responsible Trade (SMART)

Authors: Maja van der Velden and Mark B. Taylor



This report is a delivery in the Horizon2020 financed project Sustainable Market Actors for Responsible Trade (SMART). SMART is funded by the European Union under the Horizon 2020 programme, grant agreement 693642. The contents of this report are the sole responsibility of the SMART project and do not necessarily reflect the views of the European Union.

Authors:

Maja van der Velden | Department of Informatics, University of Oslo | majava@ifi.uio.no Mark B. Taylor | Fafo Research Foundation, Oslo, Norway | mark.taylor@fafo.no Oslo, 30 November 2017

van der Velden, M. & M.B. Taylor (2017). Sustainability Hotspots Analysis of the Mobile Phone Lifecycle. Oslo: University of Oslo/SMART, pp. 82

Front photo: Mobile phone repairer in Accra, Ghana | SMART/Maja van der Velden







Contents

| Acknowledgements | 4 |
|--|----|
| Glossary of terms | 4 |
| List of Tables | 6 |
| List of Figures | 6 |
| 1. Introduction | 7 |
| 2. Methodology | 9 |
| Case Selection | 9 |
| Cataloguing Risks and Impacts | 10 |
| From risks to impact categories | 11 |
| From impact categories to hotspots | 12 |
| Triangulation | 14 |
| 3. Impact Categories | 15 |
| 4. Hotspots Analysis | 22 |
| Design | 23 |
| Resource Extraction | 25 |
| Manufacturing | 31 |
| Use | 38 |
| End of Life | 41 |
| Annex 1. Description of Planetary Boundaries and Social Foundation | 44 |
| Annex 2. Risks in the lifecycle of mobile phones | 51 |
| Annex 3. Hotspots Analysis (Summary) | 52 |
| Annex 4. Literature Review | 56 |
| Resources | 78 |

Acknowledgements

We would like to acknowledge the contribution of the following people and organisations to this report: the Stakeholders for their time and valuable feedback; Dr. Martin Oteng-Ababio, of the University of Ghana - a partner in the SMART project, who contributed both with his knowledge as well as facilitated our fieldwork in Ghana; Dr. Hanne Cecilie Geirbo, of the Department of Informatics of the University of Oslo, for support with the literature review; and Robbie Andrew and Glen Peters, of Cicero, for their work on the macro-analysis. Last but not least, we would like to acknowledge the support and guidance of Prof. Beate Sjåfjell, SMART project coordinator, and our SMART colleagues.

Glossary of terms

Hotspot: A life cycle stage, process or elementary flow, which accounts for a significant proportion of a product's impact on a planetary boundary or a dimension of the social foundation.

Hotspots Analysis: The rapid collection and analysis of information resources, such as LCAs, stakeholder interests, research, and expert opinions in order to identify and prioritise the most significant social and environmental sustainability impacts. The results of this qualitative process will then guide more detailed research.

Impact: A verified breach of defined planetary foundation or social foundation by an activity in a product's lifecycle.

Impact category: a class or category of actual or potential negative impact on planetary or social foundation by an activity in a product's lifecycle.

Key informants: Interview subjects who have an overview of activities in a particular field of activity; in this case, those with a meso-level understanding of the mobile phone lifecycle (e.g. investors, producers, but not workers or consumers).

Planetary Boundaries: the non-negotiable planetary preconditions that humanity needs to respect in order to avoid the risk of deleterious or even catastrophic environmental change. [1], [2]. The nine boundaries are climate change, novel entities, ozone depletion, aerosol loading, ocean acidification, biochemical flows, freshwater use, land-system change, and biosphere integrity. Between the planetary boundaries and social foundation lies an environmentally safe and socially just space in which humanity can thrive.

Producer: The company which produces and markets a product, in this case a mobile phone; usually the owner of the brand and owner/director of the product life cycle.

Product lifecycle: Based on lifecycle thinking, a product lifecycle consists of activities that need to take place in order to produce and consume a project. These activities can be described as phases: and idea and design phase, the production phase including material processing, the use and service phase, and the end of life phase.

Regulatory Ecology: The result of a mapping of a system of polycentric regulation; useful for understanding regulation based on a polycentric approach involving four modes of regulatory constraint (law, markets, social norms, materials/design).

Risk: A potential impact, that is an activity in a product's lifecycle that poses a threat of a breach of defined planetary boundaries or social dimensions.

Salience: A qualitative assessment of the significance of an impact or risk (identified in a particular lifecycle phase) to the planetary boundaries and social foundation.

Social Foundation: the minimum standards of living conditions and human rights below which people can be said to be living in deprivation The twelve dimensions of the social foundation are derived from internationally agreed minimum social standards, as identified by the world's governments in the Sustainable Development Goals in 2015. The twelve social dimensions are food, health, education, income & work, water & sanitation, energy, gender equality, social equity, housing, political voice, peace & justice, and networks. Between the social foundation and planetary boundaries lies an environmentally safe and socially just space in which humanity can thrive [3].

Social sustainability: Human activity that meets minimum standards of social wellbeing that protects against critical human deprivations.

Stakeholders: Individuals, groups, communities or organizations that have an interest or concern in a product's life cycle.

Sustainability: A quality of human activity, which does not conflict with the Planetary Boundaries and the Social Foundation.

Sustainability Hot Spot Analysis: A tool for identifying and visualising social and environmental hotspots.

List of Tables

| Table 1. Hotspots analysis of CO ₂ emissions in Manufacturing and Transportation phase | 14 |
|---|----|
| Table 2. Impacts and hotspots of the CP in the Resource Extraction phase | 28 |
| Table 3. Impacts and hotspots of the FP2 in the Resource Extraction phase | 30 |
| Table 4. Impacts and hotspots of the CP in the Manufacturing phase | 32 |
| Table 5. Impacts and hotspots of the FP2 in the Manufacturing phase | 35 |
| Table 6. Impacts of the CP in the Transportation phase | |
| Table 7. Impacts and hotspots of the FP2 in the Transportation phase | |
| Table 8. Impacts and hotspots of the CP in the Use phase | 39 |
| Table 9. Impacts and hotspots of the FP2 in the Use phase | |
| Table 10. Impacts and hotspots of the CP in the End of Life phase | 42 |
| Table 11. Impacts and hotspots of the FP2 in the End of Life phase | |
| Table 12. The social foundation and its indicators of shortfall [3, p. 255] | 47 |
| List of Figures | |
| Figure 1. Planetary Boundaries and Social Foundation | 9 |
| Figure 2. Ranking of mobile phones. | |
| Figure 3. The top 10 mobile phones on iFixit Repairability ranking | |
| Figure 4. Elements of a mobile phone | |
| Figure 5. Child labour in the gold supply chain | |
| Figure 6. Working hours for whole factory. | |
| Figure 7. Fairphone take-back programme in numbers | 43 |
| Figure 8. The Planetary Boundaries in their current state | 44 |

1. Introduction

Sustainable Market Actors for Responsible Trade (SMART) is a Horizon2020-financed research project that seeks to advance understanding on how non-development policies and regulations reinforce or undermine development policies. We study the barriers and drivers for market actors' contribution to the UN Sustainable Development Goals within planetary boundaries, with the aim of achieving Policy Coherence for Development. We analyse the regulatory complexity within which European market actors operate, both the private sector and the public sector in its many market roles with a focus especially on international supply chains of products sold in Europe. This report, *Sustainability Hotspots Analysis of the Mobile Phone Lifecycle*, is one of the deliverables in the SMART project and presents an analysis of the social and environmental externalities in the lifecycle of the mobile phone.

A Hotspots Analysis is a qualitative approach to rapidly identify and prioritize social and environmental sustainability impacts in a product lifecycle. A Hotspots Analysis should not be mistaken for an assessment of the sustainability of a product lifecycle: it doesn't replace Life Cycle Assessments (LCAs) or other evaluations of sustainability, nor does it aim to generate new data about the sustainability of a product. Rather, a Hotspots Analysis offers a method that draws on scientific research and stakeholder inputs to select particular impacts in a product lifecycle as priorities for further research. In other words, a Hotspots Analysis is true to its name: an analysis that rapidly identifies the significant manifestations of unsustainable activity in a product lifecycle.

The Hotspots Analysis of mobile phones contained in this report was conducted as part of Work Package 4 (WP4) of the Sustainable Actors for Responsible Trade (SMART) project (2016-2020)¹. Work Package 4 is concerned with the social and environmental externalities in the product lifecycle of mobile phones, as part of the overall concern of the SMART project with EU policy coherence for social and economic development. The objectives of Work Package 4 are:

- o To identify the social and environmental *hotspots* in the lifecycle of two mobile phones.
- To identify the regulatory ecology of a selection of the identified hotspots. Further research will investigate the legal, social, economic, material (design), and environmental constraints and opportunities for improve sustainability by high tech companies seeking to make the transition to sustainable market behaviour.
- O To contribute to the SMART project's *proposals for changes* to law and policy at the EU level for improved social and environmental sustainability and, on the basis of research into the product lifecycle of mobile phones, to contribute to critical perspectives on reforms suggested by scholars in the SMART project.

This report fulfils the first objective: it identifies the social and environmental hotspots in the lifecycle (LC) of phones. To this end, the research that went into this report asked a basic question: What are the environmental and social hotspots in the mobile phone lifecycle?

_

¹ SMART: <u>http://smart.uio.no</u>

To answer that question, the research presented in this report proceeded in two steps (as described in the project work plan for Work Package 4 of the SMART project). The initial phase in the research involved 1) Establishing the phases in the mobile phone life cycle and identifying the corresponding environmental and social risks in each phase of the mobile phone LC; and 2) Identifying the hotspots in the LC.

On the basis of hotspots analysis in this report, and based on input from the project stakeholders², a selection of priority hotspots for further research will be determined by the project researchers. Under the subsequent phases of the project, the research will 3) analyse selected hotspots to better understand the regulatory ecology (see glossary) that sustains the identifies unsustainable behaviour, and 4) provide inputs to the formulation of recommendations for improving sustainability, in particular in the regulation of social and environmental impacts of the lifecycle of mobile phones. A report on the results of research in phase 3 and 4 will be published in the fall of 2019.

In Section 2 we describe the methodology used for the identification of hotspots in the lifecycle of mobile phones. A Hotspots Analysis is a qualitative approach to rapidly identify and prioritize social and environmental impacts on sustainability in a product lifecycle. We describe the process of identifying risks in the mobile phone lifecycle and we provide the descriptions of the impact categories used in this Sustainability Hot Spots Analysis of the mobile phone lifecycle.

In this study, we define an impact as a verified breach of defined planetary boundaries or social dimensions by an activity in the mobile phone lifecycle. The Planetary Boundaries framework [1], [2], and the twelve dimensions of the Social Foundation [3], provide the benchmarks against which we formulate our impact categories. In **Annex 1** we provide the descriptions of the boundaries and dimensions as well as their indicators. **In Section 3** we associate the planetary boundaries and social dimensions with the qualitative impact categories used in our analysis. In **Section 4** we present the hotspots in the Mobile Phone Lifecycle, focusing on siox lifecycle phases: Design, Resource Extraction, Manufacturing, Transportation, Use, and End of Life. **Annex 3** provides the particular values (0 to 3) for each impact and lifecycle phase. **Annex 4** provides the bibliography of the articles, book chapters, and reports that formed the data for the analysis.

_

² First Stakeholder Report: Work Package Four – Mobile Phone Lifecyle, November 30, 2017

2. Methodology

The research undertaken focuses on the steps involved in making mobile phones within their real-life contexts. The objective is to produce a comprehensive understanding of environmental and social sustainability in the mobile phone lifecycle.

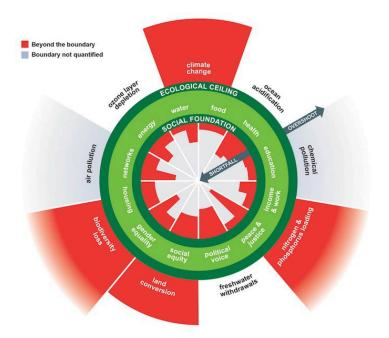


Figure 1. Planetary Boundaries and Social Foundation

The research is guided by a desire to understand the factors environmental driving and social unsustainability global product lifecycles. Our working definition of sustainability and unsustainability is framed by natural and social science research into "a safe and just for humanity" space Current data indicate that human activity is the main cause for the present overshoots of the natural boundaries imposed by our planet in at least four key

areas: climate change, biodiversity, land conversion

and nitrogen and phosphate loading. In addition, we are failing to meet the minimum social foundations - such as access to food, water and social equity - necessary for safe and just human development. Our definition assumes that sustainable human activity lies between in between the planetary boundaries and social foundation in what Raworth has called a "environmentally safe and socially just space in which humanity can thrive."

Case Selection

An overarching objective of the research under WP4 of the SMART project is concerned to locate the lifecycle of electronics in this larger context of sustainability. To operationalise this concern, we opted to focus on the mobile phone lifecycle as a case study into one product lifecycle out of many within the field of electronics [5], [6].

We located our research into the mobile phone lifecycle within the overall definition of sustainability outlined above, and began by asking three questions:

- What are the phases/stages and components of the mobile phone lifecycle (LC) in general?
- What are the environmental risks in the mobile phone LC?
- What are the social risks in the mobile phone LC?

These questions framed our first phase research in the mobile phone lifecycle. As anticipated, it rapidly became clear that it is often difficult to speak of a mobile phone lifecycle in the singular. The variety of companies involved in mobile phone production, each with their own value chain and with a range of suppliers stretched along global supply chains, confronts the researcher with a problem of complexity and diversity. In other words, there is not one mobile phone lifecycle but several. We took this on as a research challenge and decided to test the notion that a mobile phone lifecycle could be described in a general fashion but with enough specificity to allow for research into the regulatory ecology of sustainability (in the next phase of research).





Figure 2. Ranking of mobile phones

To this end, we map the hotspots across the lifecycle of what we describe as a *composite smart phone* (CP), which draws on the extensive literature review conducted in the phase one development of the Risk Catalogue. In addition, we map the hotspots in the lifecycle of the *Fairphone 2*, developed by Fairphone B.V., a social entrepreneur in the Netherlands. Fairphone functions as our best practice company, with the Fairphone 2 has our best practice case. We selected the Fairphone 2, because the main goal of Fairphone is not to sell as many mobile phones as possible, but to create a fair and sustainable LC. The Fairphone 2 is the first modular and repair-centric mobile phone on the European market. The Fairphone 2 is ranked as the most repairable mobile phone [7]. In 2016, Bas van Abel, co-founder and then CEO of Fairphone B.V., won the prestigious German Environmental Award, of the German Federal Environmental Foundation, for being "a pioneer for more resource efficiency in the smartphone industry" [8]. In 2017, Greenpeace and The Good Shopping Guide gave Fairphone the best grade of all mobile phone producers [9] (see Figure 2).³

Cataloguing Risks and Impacts

We sought answers to the questions outlined above through a systematic literature review and document analysis, as well as stakeholder consultation. For the purposes of understanding the social and environmental impacts of mobile phones, the lifecycle of a mobile phone is commonly conceived of as having six phases: design, resource extraction, manufacturing, transport, use, and end of life.

³ There are several organisations that rank ethical products, often using different sets of criteria and different data. These two examples are provided to illustrate the ranking of Fairphone amongst its competitors.

In order to get an overview of the social and environmental impacts in the mobile phone lifecycle, a catalogue of risks and impacts was developed. The literature review covered more than 400 academic articles and reports published by international organisations (research institutes, non-governmental organisations, labour unions, etc.): 304 resources were located in a systematic review and additional resources were identified after the first review was finished. In our review, we included articles and reports focusing on mobile phones as well as articles and reports related to the electronics industry in general or to particular activities related to the mobile phone LC. Phase 1 of the research generated a comprehensive risk catalogue across all phases of the LC of mobile phones (see Annex 2).

In the systematic review, scientific and non-scientific (grey) literature was explored on the basis of a set of search strings. The result was a body of 304 resources, which were systematically coded on the lifecycle phase in which the risk took place, the country in which the risk took place, and the type of risk (risk to what and risk to whom). The result was an extensive list with risks, which we formulated as a Risk Catalogue. The Risk Catalogue is available online and, once finalised, will become a comprehensive and interactive resource for the general public (see Annex 2 and online at kumu.io/majava/). The risk map was presented and discussed during the first stakeholder meeting in Amsterdam, March 2017 and through a second round of consultations in Warsaw, in October 2017.

The Risk Catalogue was intended to be comprehensive and does not exclude any risks or attempt to rank them in any way. This makes the risk catalogue a vital reference point for the overall challenges to sustainability presented by mobile phones. However, and as anticipated, the comprehensiveness of the risk catalogue also makes it unwieldly for the purposes of prioritising interventions to improve sustainability in the mobile phone lifecycle. We grouped some of the risks and impacts, in particular the long lists of hazardous materials mentioned in the literature. Still, the range of risks portrayed by the catalogue is too wide for the purposes of more focused research into regulation in the subsequent phases of Work Package 4, namely regulatory research and the identification of reform proposals.

From risks to impact categories

A key challenge in this stage of the research has been to translate the identified risks and impacts in the Risk Catalogue in ways that correlate to the Planetary Boundaries framework and the Social Foundation, which contains the benchmarks of sustainability used in the SMART project. It should be emphasised that both the planetary boundaries and the social dimensions have been defined with respect to international consensus definitions and indicators (see Annex 1. Description of Planetary Boundaries and Social Foundation). However, it was not always clear how a particular impact or risk, which arose the life cycle of a mobile phone, might translate into a salient impact or risk to a planetary boundary or social dimension. For example, we found several health risks related to working with hazardous materials in the mining, manufacturing, and informal recycling phases of the mobile phone lifecycle. However, the literature discussed particular diseases or chemicals and did not relate these to Planetary Boundaries or Social Foundation.

To achieve the translation of the identified impacts and risks into planetary boundaries and social dimensions, we adopted some of the impact categories used in Life Cycle Assessments (LCAs) of mobile phones [10]–[27]. We mapped the risks catalogued from the literature review against the impact categories commonly used in these LCAs. In doing so, we made a priority of impacts, that is, those risks to people and the planet which had occurred and for

which the impact was documented in the literature. In this way, our Risk Catalogue was translated into a set of Impact Categories. The result was that a large number of risks were combined into slightly smaller number of impacts. In addition, the categorisation of these impacts was more compatible with Planetary Boundaries framework and the Social Foundation. For example, the health risks relating to working with hazardous materials in mining, manufacturing and informal recycling were re-organised as standard impact categories, such as the *Hazardous materials/Human toxicity* impact category and the *Reduced health/Reproductive health hazards* impact category. These are impacts which breach the planetary boundary called *Introduction of Novel Entities* as well as the social boundary called *Health* (see Annex 3).

In this way, were able to draw on literatures from a number of disciplines, deploying a diverse range of methods and definitions, and correlate the evidence of verified impacts described in this literature to our overall framework for sustainability. Drawing on the LCA literature also enabled us to ensure coherence with standard LCAs, which form an important source of data for sustainability in electronics production, and to avoid contributing to the proliferation of standards, which is a constant risk in the field of sustainability.

From impact categories to hotspots

In Phase 2 of the research, we asked the question: What are the sustainability hotspots in the mobile phone lifecycle? For the Hotspots Analysis, we drew on the work of UNEP: "Hotspots Analysis: An overarching methodological framework and guidance for product and sector level application" [28]. UNEP defines a Hotspots Analysis as:

The rapid assimilation and analysis of a range of information sources, including life cycle based studies, market, and scientific research, expert opinion and stakeholder concerns. The outputs from this analysis can then be used to identify and prioritise potential actions around the most significant economic, environmental and social sustainability impacts or benefits associated with a specific country, city, industry sector, organization, product portfolio, product category or individual product or service. Hotspots analysis is often used as a precursor to developing more detailed or granular sustainability information.

The UNEP Hotspots Analysis defines a hotspot as "a life cycle stage, process or elementary flow⁴, which accounts for a significant proportion of the impact of the functional unit". In the SMART project proposal from 2015, we defined a hotspot "as a significant risk of a breach of social or planetary boundaries in a product's life cycle, e.g. resource use that results in peak climate gas emissions or an activity that violates access to clean water". Based on the research conducted so far in this Work Package, we propose to integrate these two definitions. We propose the following definition of a hotspot in the Hotspots Analysis of Mobile Phones in the SMART project:

A life cycle stage, process or elementary flow, that accounts for a significant proportion of the mobile phone's impact on a planetary boundary or a dimension of the social foundation.

The UNEP framework presents several particular methodologies. We have selected the "Sustainability Hot Spots Analysis" (SHSA) by the Wuppertal Institute for Climate, Environment and Energy [29]. This is qualitative approach, combining social and

⁴ Material or energy entering the system being studied that has been drawn from the environment without previous human transformation, or material or energy leaving the system being studied that is released into the environment without subsequent human transformation

environmental impacts, and with a clear approach to weighing impacts in order to identify hotspots [29]–[32].

As far as we are aware, this is the first time that a Hotspots Analysis is being applied to the lifecycle of the mobile phone. This is not surprising, as Hotspots Analysis is a relatively new approach. In addition, the mobile phone lifecycle is a complex lifecycle and there is no literature available that considers the full scope of potential impacts on social and environmental sustainability in the complete mobile phone lifecycle. On the other hand, the Hotspots Analysis methodology invites research into complex lifecycles. Its systematic approach enables an understanding of the connections between similar impacts in different lifecycles as well as offers a simple process to weigh the different impacts.

The SHSA presented here builds forth on the outcome of Phase 1, namely the Risk Catalogue, in which risks to planetary boundaries and social dimensions were mapped corresponding to the phases in a generic mobile phone LC. To identify the priorities for research, we conducted a weighting of the various impacts and risks. This weighting involved ranking the identified impacts, first in relation to their prevalence or likelihood in relation to a particular phase, and, second, in relation to their salience of that phase to the sustainability of the mobile phone lifecycle overall. The weighting was based on the data and analysis found in the same database of literature from which the risk was identified. The identification of the hotspots in the mobile lifecycle of two mobile phones is explained in Section 4 and summarized in Annex 3.

Our Sustainability Hot Spots Analysis consists of five steps:

- **1. Identification of the impact categories**, with each impact understood as a verified breach of a defined Planetary Boundary or Social Dimension.
- **2. Specification of the significance (likelihood) of each impact** as low (1), medium (2), and high (3) or no data (0). Significance is based on a qualitative analysis (weighting) of likelihood that a particular impact will occur in a particular phase. The data used for this analysis was gathered in Step 1 and Phase 1.
- 3. Ranking of the salience of the phase for the overall sustainability of the lifecycle. The phase is ranked (weighted) as either none (0), low (1), medium (2), or high (3) based on the number of impacts in a particular phase. This determination draws on the data gathered in the Risk catalogue and Step 1 and 2 above. The salience of the phase is therefore based on its importance as a source of environment and social unsustainability. The purpose of this ranking is to identify the phase for particular attention by the analyst.
- **4. Identification of the sustainability hotspots** takes place by multiplying the significance of an impact with the salience of the phase with which it is associated. We achieve this identification by multiplying the scores of step 2 and 3.
- 5. Stakeholder evaluation and verification of hotspots in stakeholder consultations (meetings, key informant interviews and online consultation) The hotspots were discussed in consultations with stakeholders in November 2017. In addition, stakeholders were asked to provide input in the form of selecting particular hotspots,

which they felt were the most pressing for the purposes of sustainability and innovation in their own sector in order to assist in the prioritisation of further research into regulating sustainability in the mobile phone life cycle.

Triangulation

In order to increase the validity of the qualitative approach of the SHSA, we used several methods for data collection: literature review, stakeholder consultations, LCAs, and a case study (Fairphone). These were then used to specify significance of an impact in Step 2 and salience of a phase in Step 3. These values are thus based on subjective, but informed analysis. We determined hotspots by multiplying the value in Step 2 (the significance of a particular impact), and the value in Step 3 (the salience of a lifecycle phase). The multiplication is based on the recognition that some lifecycle phases have greater salience for the sustainability of the overall lifecycle, a determined by the number of impacts in a particular phase. For example, the Resource Extraction phase is weighted with a 3 because there are a large number of impacts within that phase. One result of this method is that an impact can be a hotspot in one lifecycle phase, but not in another. For example, for example, CO_2 emissions in the Transportation phase of the mobile phone lifecycle are significant (= 3). However, the Transportation lifecycle phase has the value 1, because the impacts in the Transport phase are few. In addition, CO₂ impacts constitute only one-tenth to one-fourth of the CO₂ emissions in the Manufacturing phase [33]–[36]. Thus, while CO₂ impacts are significant within the Transportation phase, they are not as significant for the overall lifecycle as the same impacts originating in other phases.

Table 1 Hotspots analysis of the CO₂ emissions in Manufacturing and Transportation phase.

| Impact | Value | Phase | Value | Non-hotspot < 6 | Hotspot ≥ 6 |
|---------------------------|-------|---------------|-------|-----------------|-------------|
| CO ₂ emissions | 3 | Manufacturing | 3 | | 9 |
| CO ₂ emissions | 3 | Transport | 1 | 3 | |

3. Impact Categories

In order to identify the hotspots in the mobile phone lifecycle, we need to be in a position to weigh the identified impacts. To do that, we have first translated the risks collated in the Risk Catalogue into a set of Impact Categories. The substance of these is described below, with links to definitions. From the wide range of risks identified across the mobile phone lifecycle (Annex 2), we were able to identify one impact category corresponding to each of the nine planetary boundaries and 25 impact categories corresponding to 11 of the twelve social dimensions. The impact categories are described in relation to the planetary boundaries and social dimensions to which they correspond, as well as to the phase in which they have a major impact.

| Dlanetawy hour danie 5 | Description |
|---|--|
| Planetary boundaries ⁵ Impact categories | Description Impact categories as found in phases of mobile phone lifecycle |
| | Impact categories as jound in phases of mobile phone tijecycle |
| Ocean acidification | - |
| Acidification | Decrease of the ocean's pH-level as a result of uptake of CO ₂ . Acidification of water bodies is the result of mining and processing of, for example, gold, fossil fuels, and aluminium (Resource Extraction). Acidification threatens aquatic life (<i>Ecotoxicity</i>) and drinking water (<i>Drinking water pollution</i>) |
| Change in biosphere integrity | |
| Biodiversity loss | Biodiversity loss, the drastic reduction or even extinction of certain species in a habitat. Both artisanal and industrial mining have contributed to the destruction of local habitats (see also <i>Deforestation</i>), resulting in a decline and even extinction of species in particular countries (Resource Extraction). |
| Climate change | |
| CO ² emissions | The emission of carbon dioxide as a result of human activity, such as the burning of fossil fuels and deforestation. CO ² emissions can be found throughout the whole mobile phone lifecycle, but are especially relevant in the Manufacturing , Transport , and Use phases. |
| Land-system change | |
| Deforestation | Removal of a forest or stand of trees, converting land-use to non-forest. This is especially the case in forested areas with mineral deposits (Resource Extraction) (see also <i>Land use change</i>). |
| Biogeochemical flows | |
| Eutrophication | Increase of nutrients in a body of water, causing structural changes to an ecosystem. Eutrophication can be the result of mining activities (god, copper, cobalt, etc.) and run-offs from mining activities, such as acid mine drainage (Resource Extraction). Eutrophication is also found in bodies of water near sites of electronics manufacturing as a result of emissions of waste water containing toxic materials (Manufacturing), as well |

_

⁵ The non-negotiable planetary preconditions that humanity needs to respect in order to avoid the risk of deleterious or even catastrophic environmental change. For descriptions of each of the Planetary Boundaries, see Annex 1.

as in bodies of water near sites where electronics are disassembled (**End of life**).

Fresh water use

Excessive water use

Industrial water use resulting in environmental degradation and decreasing water availability for humans and wildlife. Excessive water use is found in mining (**Resource Extraction**) and in the production of mobile phones (**Manufacturing**).

Introduction of Novel Entities

Hazardous materials/Ecotoxicity

Emissions of toxic and long-lived substances such as synthetic organic pollutants, heavy metal compounds and radioactive materials affecting ecosystems. Hazardous materials are both used and produced in the mobile phone lifecycle. For example, in artisanal mining, mercury and cyanide are used to process gold from ore and uranium and cadmium are by-products of cobalt mining and cobalt processing (**Resource Extraction**).

Stratospheric ozone depletion

Ozone depletion

Decline in the planet's ozone layer as a result of man-made chemicals. In the mobile phone LC we find halogenated organic emissions, as an effect of the manufacturing of aluminium (the average mobile phone consists of 14% aluminium) and the use of flame-retardants (**Manufacturing**).

Atmospheric aerosol loading

Particulate matter

Solid and liquid particles in the air, organic and inorganic, mostly hazardous. Mining and smelting operations produce a large amount of particulate matter, containing a wide variety of materials, such as iron, aluminium, mercury, etc. (**Resource Extraction**). Particulate matter emissions are also high in the **Transport** phase (diesel-related). The burning of electronic waste contributes to high emissions of foe example nitrogen oxides, sulphuric acid, chlorine, and volatile organic compounds (VOCs) (**End of life**).

Social Dimensions⁶

Impact categories

Description

Impact categories as found in the lifecycle of mobile phones

Food

Food chain pollution

Food, as a social dimension, refers to the percentage of the population that is undernourished. In our study, this social dimension refers the pollution of the food chain with hazardous materials, resulting in contaminated food for human consumption. Food chain pollution undermines food security and results in reduced health. Food chain pollution is found in mining areas, where grazing lands and crops are contaminated with toxic elements released into air (**Resource Extraction**) and in areas where e-waste is disassembled (**End of life**).

Land-use change

Land-use change undermines food security and can contribute to undernourishment. Land-use change is found in areas with

⁶ The minimum standards of living conditions and human rights below which people can be said to be living in deprivation. For descriptions of each of the Social Dimensions, see Annex 1.

mineral deposits, where land used for growing food for the local community is converted in to mining (**Resource Extraction**). Two main changes are found: converting agricultural land-use to non-agriculture and deforestation, which affects the livelihoods of peoples depending on the forest for food.

Income & Work

Excessive overtime

Overtime that has negative consequences for the workers is considered excessive. Excessive overtime is the result of low wages and/or production demands and is found among artisanal miners (**Resource Extraction**) and among workers in the electronics industry (**manufacturing phase**).

Forced labour

The ILO defines forced labour as "all work or service, which is exacted from any person under the threat of a penalty and for which the person has not offered himself or herself voluntarily." In the mobile phone LC, we find forced labour in the mining sector, in particular in areas of conflict (*Conflict*, **Resource Extraction**). In the electronics industry, forced labour is the result of human trafficking and migration.

Low wages

Wage labour is one of the principle means for people to escape poverty. The international poverty limit is 3.10 dollars a day, however it is common to define low wages in light of a living wage in a particular context. Wage levels are dependent upon factors such as the demand for labour in a particular labour market, informality and the existence or health of systems of industrial relations (e.g. of collective bargaining). An abundant supply of workers tends to lower wage levels: artisanal miners (in Resource Extraction) or factory workers (in the Manufacturing phase) tend to be particularly vulnerable to downward pressure on wage levels. Even in tight labour markets marginalisation may also affect wage disparities, for example for women versus men, or for migrant labourers.

Precarious work

Work is deemed precarious when it subjects workers to unstable or dangerous with little social or trade union protections. The term is often used in opposition to the goal of **Decent Work** and is associated with short-term contract work and outsourcing. Women, minorities and migrant workers are much more likely to end up in jobs characterised as precarious and precarious work has been found among artisanal miners (in **Resource Extraction**), factory workers (in the **Manufacturing** phase) and workers involved in e-waste disposal (End of Life phase) tend to be particularly vulnerable to downward pressure on wage levels. Precariousness has several dimensions: temporal (low certainty over continuity of employment); organisational (lack of worker control over working conditions, e.g. shifts, work intensity, pay, health and safety); economic (poor pay); social (few legal protections against e.g. unfair dismissal, discrimination) and social protection (e.g. health coverage, unemployment insurance). **Informal work** is work undertaken without contract or legal regulation. Informal workers may be organised but they often are

not, leading to higher risks of non-payment of wages, compulsory overtime or extra shifts, lay-offs without notice or compensation, unsafe working conditions and the absence of social benefits such as pensions, sick pay and health insurance. Vulnerable workers such as women and migrants are often over-represented in the informal labour market.

Non-union work

Workers who are unorganised face higher risks of poorly paid, precarious, informal and unsafe work. Opposition to workers organisations by employers is common. This opposition may violate **basic rights at work**, such as the freedom of association and the right to collective bargaining. Non-union work is found among artisanal miners (in **Resource Extraction**), factory workers (in the **Manufacturing** phase) and workers involved in e-waste disposal (**End of Life** phase).

Unsafe work

Work is deemed unsafe when it exposes workers to unprotected risks to life or physical or emotional health. IN many countries, there is a generally accepted right of workers to refuse unsafe work, but the pressures on workers to work in risky situations remains. Occupational health and safety laws are common in many jurisdictions and often require companies to establish internal health and safety programmes. Unsafe work has been found in the workplaces of artisanal miners (in Resource Extraction), factory workers (in the Manufacturing phase) and workers involved in e-waste disposal (End of Life phase).

Water & Sanitation

Drinking water pollution/lack of access

Access to clean drinking water is a <u>human right</u>. Pollution of drinking water as a result of chemical pollution is in particular found in and around mining sites (**Resource Extraction**), near electronic industries (**Manufacturing**), and near informal electronic waste disassembling sites (**End of Life**).

Poor sanitation

Access to sanitation is part of the same <u>human right</u> as the right to clean drinking water. Poor sanitation is in particular found in and around mining sites (**Resource Extraction**) and informal electronic waste disassembling sites (**End of Life**).

Health

Reduced health/Reproductive hazards

Reproductive hazards are generally associated with workplace health and safety (*Unsafe work*), for example through the use of or exposure to hazardous materials (**Resource Extraction**; **Manufacturing**; **End of Life**; *Hazardous materials*).

Hazardous materials/Human toxicity

Emissions of toxic and long-lived substances such as synthetic organic pollutants, heavy metal compounds and radioactive materials affecting humans. Miners and communities working and living around mines and processing plants have a high risk of increased levels of concentrations of toxic materials in their blood. Many of these materials can result in acute or long-term health problems (**Resource Extraction**; *Reduced health*).

Workers in the electronics industry and communities living near these facilities have a high risk of increased levels of concentrations of toxic materials in their blood. Many of these materials can result in acute or long-term health problems (Manufacturing; Reduced health). Workers in the electronic waste, both informal and industrial, and communities living near these facilities, have a high risk of increased levels of concentrations of toxic materials in their blood. Many of these materials can result in acute or long-term health problems (End of Life; Reduced health).

Lack of information about hazardous materials

Working in mines, electronics industries, and electronic waste recycling often lack information about hazardous materials and are not able to take the necessary precautions to protect themselves from harm or they are not aware of the connection between their work and their health situation (**Resource Extraction**; **Manufacturing**; **End of Life**).

Education

Child labour

Many children work (e.g. in the home or on family farms). Whether or not particular forms of "work" can be called "child labour" depends on the child's age, the type and hours of work performed, the conditions under which it is performed and may vary from country to country, as well as among sectors within countries. The term "child labour" is often defined as work that deprives children of their childhood, their potential and their dignity, and that is harmful to physical and mental development. It refers to work that: is mentally, physically, socially or morally dangerous and harmful to children; and interferes with their schooling by: depriving them of the opportunity to attend school; obliging them to leave school prematurely; or requiring them to attempt to combine school attendance with excessively long and heavy work. In its most extreme forms (worst forms), child labour involves children being enslaved, separated from their families, exposed to serious hazards and illnesses and/or left to fend for themselves on the streets of large cities – often at a very early age. Child labour has been found in connection with the production of minerals, in factory labour and in the informal work involved in disposal of e-waste (Resource Extraction; Manufacturing; End of Life).

Low literacy

Literacy represents a potential for further intellectual growth and contribution to economic-socio-cultural development of society. Literacy and <u>illiteracy</u> are usually measured as a proportion of the total population of a country, often broken down by age group and gender.

Energy

Lack of clean energy

Access to electricity is a critical issue in all aspects of sustainable development. Data is scarce but the World Bank has launched efforts to <u>map access</u>. The cleanliness of energy is covered by the climate gas emissions categories above.

Gender equality

Lack of equal opportunities

Equality of opportunity means "women and men, and girls and boys, enjoy the same rights, resources, opportunities and protections. It does not require that girls and boys, or women and men, be the same, or that they be treated exactly alike" (UNICEF). Equality of opportunity is based on the right not to be discriminated against on the basis of gender, race, religion or national origin established as a human right by the Article 2 of the UDHR.

Social equity

Discrimination

Social equity is a general concept, which applies notions of justice and fairness in social policy. Migrant workers and their families are often discriminated against (**Manufacturing**; *Precarious work*).

Voice

Forced relocation

Forced relocation involves the movement of people from their home. It may be the result of government policy, natural disaster of conflict. We found cases of forced relocation as a result of mining companies starting explorations and mining activities (**Resource Extraction**).

Lack of representation

In cases of forced relocation, the local communities were not part of the decision-making process or the decision was supported by local people not representative of the local community (**Resource Extraction**).

Peace & Justice

Conflict

An armed conflict is a violent contestation between two or more organisations (often political organisations such as governments, insurgents), and which results in a significant damage number of casualties over a defined time period (e.g. 25 deaths per year). Armed conflict has been associated with the production of minerals (**Resource Extraction**).

Corruption

Corruption is <u>the abuse of entrusted power</u> for private gain. It can be classified as grand, petty and political, depending on the amounts of money lost and the sector where it occurs. Corruption is usually defined in relation to the bribing of public authorities but can also be found in private transactions and has been associated with the shipments of minerals (**Resource Extraction**) and monitoring of working conditions (**Manufacturing**).

Illicit trade

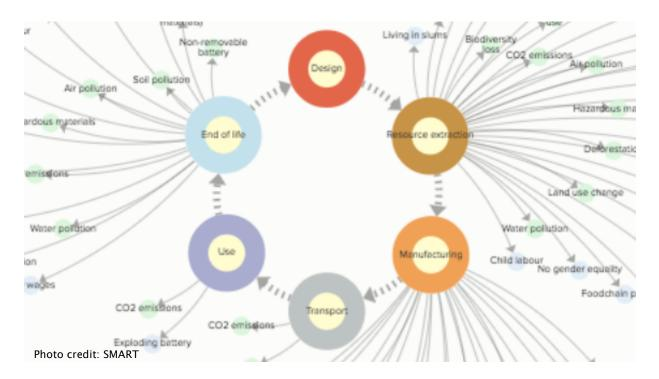
Illicit trade is the conducting of transactions across borders in violence of national or international law. Illicit trade has been detected in the smuggling of minerals (Resource Extraction) and commodities (Manufacturing; End of Life).

Sexual violence

<u>Sexual exploitation or abuse</u> (SEA) is the actual or threatened physical intrusion of a sexual nature, whether by force or under unequal or coercive conditions or any actual or attempted abuse of a position of vulnerability, differential power, or trust, for

| | sexual purposes, including, but not limited to, threatening or profiting monetarily, socially or politically from the sexual exploitation of another. Sexual exploitation or abuse involving woman underage girls has been found in association with mining (Resource Extraction) |
|-----------------|---|
| Housing | |
| Living in slums | Housing is about urban population living in slum housing in developing countries. Large slums have been found around informal electronic waste sites, which often lack proper sanitation, access to drinking water (End of Life ; <i>Water & Sanitation</i>) |
| Networks | n/a |

4. Hotspots Analysis



In this section, we present the analysis of the hotspots in the lifecycle of two mobile phones. The first one is the analysis of the *composite mobile phone* (**CP**), based on an extensive literature review and stakeholder consultations. In addition, we will present a hotspot analysis of the *Fairphone 2* (**FP2**), based on a review of the literature and initial interviews and field work with Fairphone.

In environmental Life Cycle Assessments (LCA) of mobile phones, we find a variety of ways to identify the phases in the mobile phone lifecycle. Some use the ETSI Standard, which consists of four high-level phases [37]: Raw Materials Acquisition, Production, Use, and End of Life. Proske et al., evaluating the lifecycle of the Fairphone 2, use also four high-level phases [34]: Raw Materials and Manufacturing, Use, End of Life, and Transport. Also Suckling & Lee [38] use this four-phase lifecycle. Others use five phases: Samsung [39], [40] uses Pre-Manufacturing, Manufacturing, Distribution, Use, Disposal; Möberg et al. [35] use Materials, Production, Use, Transportation, End of Life.

We identified six main phases in the lifecycle of mobile phones: Design, Resource Extraction, Manufacturing, Transportation, Use, and End of Life. Design is added as a lifecycle phase to make its central role in the sustainability visible [41], [42]. This is also recognised by the European Commission, in particular through the European Union's Ecodesign Directive, which sets EU-wide rules for the environmental performance of products [43].

Design and Transportation distinguish themselves from the other phases. They are not so much phases as well as processes that take place in or affect the other lifecycle phases. For the purpose of clarity and consistency we will use the same analysis for Design and Transportation as for the other four phases.



Design is the lifecycle phase in which important decisions are made concerning the sustainability of a mobile phone. Several reports maintain that the design phase determines 80% of the environmental impact of a product [44], [45]. This number is based on research that shows that 70-80% of the features and costs are established in the design phase [46], [47].

Choices are made in terms of materials, size, weight, but also about costs and ease of repair, recycling or replacement of components, such as the battery. These choices, early in the lifecycle, affect the social and environmental sustainability in subsequent phases, such as the health and safety of the people mining and processing the materials and the workers manufacturing the components of the mobile phone.

These choices will also affect the longevity of the mobile phone as well as the possibility to repair the mobile phone to extend its life. For example, a phone designed for reparability is modular, which affects its thickness and weight. A thin phone often uses glue to keep things together, which makes it difficult to open the phone or makes the replacement of a battery by the user impossible.

The design of a mobile phone has significance for sustainability in later phases of the mobile phone lifecycle. Several of the hotspots found in the mobile phone lifecycle can be addressed through design.

Hotspots in the Design phase:

Composite Phone

Despite the importance of the design phase for the overall sustainability of mobile phones, the literature review found no reports of environmental or social impacts particular to the design phase of the CP. This is to be expected, as the effects of decisions in the design phase are expressed in impacts in other phases. For this reason, we did not identify any hotspots in the CP design phase.

Literature and research identifying the impacts in other phases in the mobile phone lifecycle point to some of the direct connections with the design of a mobile phone. For example, the risk of exploding batteries in the *Use phase* and the adverse effects of non-removable batteries in the *End of Life phase*. During fieldwork in Ghana on the repair and recycling of mobile phones, we noted that several of the latest models of known brands use glue, which makes it much more difficult to repair the mobile phone and/or to replace the battery.

Fairphone 2

Despite the importance of the design phase for the overall sustainability of mobile phones, the literature review found no reports of environmental or social risks particular to the design phase of the FP2. This is to be expected, as the effects of decisions in the design phase are expressed in risks in other phases. For this reason, we did not identify any hotspots in the FP2 design phase.

The Fairphone 2 is designed for repair and was the only mobile phone with a 10 out of 10 in the iFixit Reparability ranking [48]. Repairability can extend the lifespan of the FP2 to 5 years. It has a modular design, with each of the components clearly marked (identified for repair) and which can be taken out and replaced with the use of a regular screwdriver. The phone itself can be opened without the use of tools. Spare parts are available via the Fairphone website.

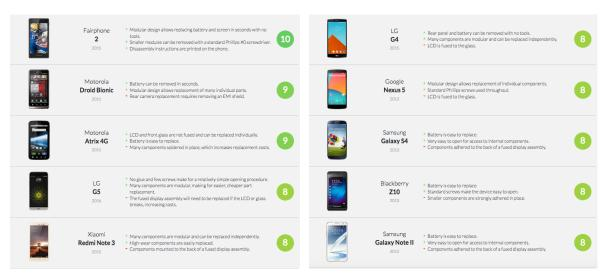


Figure 3. The top 10 mobile phones on iFixit Repairability ranking



Resource Extraction is the phase covering activities resulting in materials that will be used in the manufacturing phase, such as the extraction and processing of oil to make plastics, the mining and processing of cobalt and lithium to make materials for the battery, and the mining and processing of tungsten to make the mobile phone vibrate. Mobile phones can contain as many as 62 different metals, including 16 of the 17 rare earth metals (see Figure 3). The most used materials in a smartphone are silicon (25%), plastic (23%), iron (20%), aluminium (14%), lead (6.3%), zinc (2.2%), tin (1%), nickel 0.85%) and barium (0.03%) [49].

The most known social impact in this phase is conflict and associated illicit trade. Some of the minerals mined for mobile phones and other electronics, gold, tin, tantalum, and tungsten, are considered conflict minerals, because their extraction is associated with armed groups that control the mining and trade of the minerals. International regulation in the USA and the EU restricts the use of conflict minerals. There are several international initiatives focusing on improving the supply chain of minerals, such as the Responsible Minerals Initiative, the Responsible Sourcing Network, and the Enough Project.

ELEMENTS OF A SMARTPHONE ELEMENTS COLOUR KEY: ALXALI METAL ALXALINE EARTH METAL TRANSITION METAL OF GROUP 13 GROUP 14 GROUP 16 ALXALINE AND ALXALINE EARTH METAL EARTH

Figure 4. Elements of a mobile phone | Image: Compoundchem

© COMPOUND INTEREST 2014 - WWW.COMPOUNDCHEM.COM | Twitter: @compoundchem | Facebook: www.facebook.com/compoundchem

Composite Phone

A large part of the materials of the mobile phone are extracted in artisanal and small-scale mining operations (ASM) in many African countries as well as in countries in Asia and South-America. Both the industrial mining and ASM mining of minerals are associated with a variety of environmental and social impacts. Most impacts contribute to other impacts or have a knock-on effect on other impacts.

Acidification of water bodies is the result of the mining, processing, and production of materials such as gold, plastics, and aluminium, e.g. [13], [50]. Impacts of mining on biodiversity (biodiversity loss) are found in several countries. Mineral mining, both ASM and industrial, takes often place in areas with a large diversity of species, resulting in the destruction of local ecosystems/habitats as a result of deforestation [51], [52]. This has resulted in the drastic reduction and even extinction of species, e.g., in countries such as Bolivia [53], the Central African region [54], DR Congo [52], Nigeria [55], Mozambique [56], and Ghana [57].

Eutrophication is mainly associated with run-offs from mining activities and acid mine drainage from abandoned mines, e.g., [58] Eutrophication contributes to the release of hazardous materials in air, soil, and water (ecotoxicity), e.g., [59]. In mining, the release of hazardous materials in the environment can be the result of particular mining activities, such as the use of mercury, cyanide, arsenic in gold mining [58], [60], or the result of the mining activity itself, e.g., uranium from cobalt mining [50]. Mining activities are also associated with excessive water use [61], the release of solid particles in the air (particulate matter), and

ozone depletion.

The release of hazardous materials in soli, water, and air (also eutrophication and particulate matter) results in *foodchain pollution* and *drinking water pollution*, for example as a result from copper mining and processing activities (lead, cadmium, copper) [62], [63], artisanal cobalt mining in DR Congo [64][65], and gold mining in Ghana with arsenic and mercury as the primary contaminants [66]. *Reduced health* is the result of exposure to these and other contaminants, such as uranium (radiation), heavy metals dust inhalation in artisanal cobalt mining in DR Congo [64], general health problems as a result from contact with dust and fumes, due to poor ventilation, and pneumoconiosis [black lung] and particularly silicosis occur" [67]. The *human toxicity* of some of these *hazardous materials* is high, especially for miners. For example, chronic exposure to cobalt-containing dust can result in fatal lung disease, asthma, decreased pulmonary function [68]. Mercury is widely used by artisanal miners in at least 70 countries, with 13 to 15 million artisanal miners working worldwide who risk being directly exposed to mercury; many of them are women and children [69]. Miners and local communities often *lack information about hazardous* materials [70].

The working conditions of workers in and around mines, especially in ASM, are characterized by excessive overtime, e.g., [50], precarious working conditions, e.g., [71], with some working in mines with an anti-union policies, e.g. [67]. Mining is associated with unsafe work, e.g., landslides, mine-collapses, and lack of protective gear [50], [64]. Sexual violence is also an issue, with under-aged girls living or working in mining areas as victims of sexual exploitation and abuse" [70], [72] [73]. In addition, child labour is also widespread in mining, e.g., in artisanal cobalt mining in DR Congo [64], [50] and in gold mining [74]. Child labour also affects the educational level of the population [70]. Research from Nigeria shows the low levels of education of workers in and around the mining areas, with 55.7% of men and 60% of women having no formal education [75]. The mining of minerals may also be associated with conflict through the exploitation of labour in ways already mentioned, for example forced labour, by state or non-state armed groups or the illegal taxation of mineral flows by groups in control of mines or transportation routes, often as part of illicit trade [76], [77].

Miners and their families often live in *slums* near mining areas. They lack proper *sanitation*, *lack of clean energy*, and *access to clean drinking water*. They earn low wages, which can create tension between the different groups of miners (artisanal, small-scale, and industrial) [50].

Hotspots Analysis of the Composite Phone in the Resource Extraction phase

- 1. We found a large number of environmental and social impacts in the Resource Extraction phase. Several of these impacts are evaluated as highly significant, that is, a high likelihood that this impact will take place in this phase.
- 2. We evaluated the Resource Extraction phase as having high salience, an highly important source for environmental and social unsustainability on the overall mobile phone life cycle.
- 3. In the Resource Extraction phase of the Composite Phone, we found 9 environmental impacts and 25 social impacts. The combination of the significance of impacts and

salience of the Resource Extraction phase resulted in 7 environmental hotspots and 17 social hotspots (hotspots in bold, see Table 2). Annex 3 gives an overview of the evaluation of impacts and lifecycle phases and the identification of hotspots.

Table 2. Impacts and hotspots of the CP in the Resource Extraction phase

| Lifecycle phase | Environmental impacts | Social impacts |
|-----------------|------------------------------|--|
| Resource | 1. Acidification | 10. Food chain pollution |
| Extraction | 2. Biodiversity loss | 11. Land use change |
| | 3. CO ₂ emissions | 12. Excessive overtime |
| | 4. Deforestation | 13. Low wages |
| | 5. Eutrophication | 14. Forced labour |
| | 6. Excessive water use | 15. Precarious work |
| | 7. Hazardous | 16. Non union work |
| | materials/Ecotoxicity | 17. Unsafe work |
| | 8. Ozone depletion | 18. Drinking water pollution/Lack of access to |
| | 9. Particulate matter | drinking water |
| | | 19. Poor sanitation |
| | | 20. Reduced health/Reproductive health hazard |
| | | 21. Hazardous materials/Human toxicity |
| | | 22. Lack of information about hazardous |
| | | materials |
| | | 23. Child labour |
| | | 24. Low literacy |
| | | 25. Lack of clean energy |
| | | 26. Lack of equal opportunities |
| | | 27. Discrimination |
| | | 28. Forced relocation |
| | | 29. Lack of representation |
| | | 30. Conflict |
| | | 31. Corruption |
| | | 32. Illicit trade |
| | | 33. Sexual violence |
| | | 34. Living in slums |

Fairphone 2

In the Resource Extraction phase of the Fairphone 2 we find the same impacts as the in Composite Phone, but Fairphone's initiatives in the Resource Extraction phase have diminished some of the environmental and social impacts. In terms of *conflict minerals*, all four minerals are considered conflict-free:

- o *Tantalum*: In cooperation with the Solutions for Hope project⁷, Fairphone sources conflict-free tantalum from Katanga in DR Congo. Tantalum is extracted from the ore colombite-tantalite, also often referred to as coltan.
- o *Tin*: In cooperation with the Conflict-Free Tin Initiative (CFTI)⁸, Fairphone sources conflict-free tin from South Kivu in DR Congo
- o *Tungsten*: According to Fairphone, conflict-free tungsten is sourced from the New Bugarama Mining Company, is a semi-industrial mine located in the north of Rwanda.

28

⁷ Solutions for Hope: http://solutions-network.org/site-solutionsforhope/

⁸ Conflict-free Tin Initiative: http://solutions-network.org/site-cfti/

The mine employs between 700 and 1200 local miners (varying on demand) and is an important source of income for the community. Compared to the artisanal tin and tantalum mines in the DRC, the semi-industrial tungsten mine in Rwanda provide clear improvements in working conditions, especially in terms of *health* and *safety* [78]. The tungsten is further refined at Bergman und Hütten A.G in Germany.⁹

o Gold: Fairphone has a fully traceable gold supply chain (see Figure 4). Gold is sourced from Minera Sotrami S.A. (Sociedad de Trabajadores Mineros S.A.) in Peru. Minera Sotrami has 164 shareholders and employs 260 mineworkers as well as five engineers who manage the mine and processing plant. The gold mined here meets the Fairtrade Standard for Gold and Precious Metals [79], meaning that rigorous social, economic and environmental regulations are followed including *child protection policies*. In addition, the miners are guaranteed a Fairtrade Minimum Price and Premium that assists in sustainable development for the community. This way, the mine supports 500 families.

| Above industry standard/involved On industry standard Not involved | Has the company a policy on the eradication of child labour? | Has the company a policy on the responsible mining of minerals? | Is the company involved in specific initiatives in a multi- stakeholder setting or as an individual company on artisanal mining? | Is the company involved in specific initiatives in a multi- stakeholder setting or as an individual company on gold mining? | Is the company involved in specific initiatives in a multi- stakeholder setting or as an individual company on child labour? | Can the company trace back the origin of gold in its products? | Is the company willing to engage in new initiatives to improve labour conditions, including child labour, in gold mining? |
|--|---|--|--|---|--|---|---|
| FAIRPHONE | | | | | | | |
| É | | | | | | | |
| Microsoft | | | | | | | |
| acer | | | | | | | |
| PHILIPS | | | | | | | |
| (LG | | | | | | | |
| SAMSUNG | | | | | | | |
| SONY | | | | | | | |
| ERICSSON 📁 | | | | | | | |
| FOXCONN | | | | | | | |
| NP | | | | | | | |
| PEGATRON | | | | | | | |
| ⊘ S E A G A T E | | | | | | | |

Figure 5. Child labour in the gold supply chain [80]

Fairphone mentions it is working on the sustainable sourcing of 10 materials used in the FP2, which they call their priority materials: Indium, Copper, Nickel, Gold, Gallium, Tantalum, Tin, Rare Earths, Cobalt, and Tungsten [81]. Cobalt, found in the FP2 lithium-ion batteries, is sources from mines in DR Congo. Fairphone is working with Huayou Cobalt, a cobalt refiner, to set-up a traceable supply chain from artisanal and small-scale mining communities. Fairphone will work directly with the communities to improve working conditions [82]. The copper in the Fairphone's PCB is made with recycled *copper* [83].

_

⁹ Bergman und Htten: <u>http://www.wolfram.at/</u>

Hotspots Analysis of the Fairphone 2 in the Resource Extraction phase

- 1. We found a large number of environmental and social impacts in the Resource Extraction phase. Several of these impacts are evaluated as high significance: a high likelihood that this impact will take place in this phase.
- 2. We evaluated the Resource Extraction phase as having high salience: a highly important source for environmental and social unsustainability on the mobile phone life cycle.
- 3. In the Resource Extraction phase of the Fairphone 2, we found 9 environmental impacts and 24 social impacts. The combination of the significance of impacts and salience of the Resource Extraction phase resulted in 7 environmental hotspots and 11 social hotspots (hotspots in bold, see Table 3). Annex 3 gives an overview of the evaluation of impacts and lifecycle phases and the identification of hotspots.

Table 3. Impacts and hotspots of the FP2 in the Resource Extraction phase

| Lifecycle phase | Environmental impacts | Social impacts |
|-----------------|------------------------------|--|
| Resource | 1. Acidification | 10. Food chain pollution |
| Extraction | 2. Biodiversity loss | 11. Land use change |
| | 3. CO ₂ emissions | 12. Excessive overtime |
| | 4. Deforestation | 13. Low wages |
| | 5. Eutrophication | 14. Forced labour |
| | 6. Excessive water use | 15. Precarious work |
| | 7. Hazardous | 16. Non union work |
| | materials/Ecotoxicity | 17. Unsafe work |
| | 8. Ozone depletion | 18. Drinking water pollution/Lack of access to |
| | 9. Particulate matter | drinking water |
| | | 19. Poor sanitation |
| | | 20. Reduced health/Reproductive health hazard |
| | | 21. Hazardous materials/Human toxicity |
| | | 22. Lack of information about hazardous |
| | | materials |
| | | 23. Child labour |
| | | 24. Low literacy |
| | | 25. Lack of clean energy |
| | | 26. Lack of equal opportunities |
| | | 27. Discrimination |
| | | 28. Forced relocation |
| | | 29. Lack of representation |
| | | 30. Corruption |
| | | 31. Illicit trade |
| | | 32. Sexual violence |
| | | 33. Living in slums |



Manufacturing is the phase in which the different components of the mobile phone are produced and assembled in order to become a finished product. The main components of a mobile phone are the circuit board (PCB), battery, LCD screen, antenna, microphone, speaker, camera(s), and shell. Each of these large components consists of several smaller components.

Manufacturing takes place in factories around the world, with the largest factory, in Shenzen, China, housing up to 450.000 workers. Labour costs form 2% of the factory selling price and about 0.5 % of the retail price [84].

Composite Phone

The manufacturing of mobile phones and other electronics is an energy-intensive activity [85]. Coal-powered electricity plants produce the majority of electricity in China [86]. Several of the environmental impacts in this phase are related to this form of electricity: *Acidification*, CO_2 emissions, and Particulate matter. CO_2 emissions are considered the highest in this phase [36], [87]. This phase is also characterised by Excessive water use and Eutrophication. Water consumption (including ultrapure water) in the production of ICs and PCBs is very high, because of the many cleaning and rinsing processes. Eutrophication is the result of the use of Hazardous materials in production, resulting in toxic wastewater that is not always properly treated [16]. The use of Hazardous materials, such as flame-retardants and halogenated organic emissions as a result of production processes, contribute to Ozone depletion. All emissions contribute to air pollution in the form of Particulate matter.

The use of *Hazardous materials* also results in high levels of *Human toxicity*, which can result in increased cancer risks, e.g., [88]. Workers are exposed to ionizing radiations, organic solvents, heavy metals like cadmium and lead, and to chemicals that damage reproductive organs, such as arsenic and phosphate. Female workers report *Reproductive health* disorders, such as spontaneous abortions [83] [84]. Workers are generally not informed about the names of the chemicals or the risks involved in their use [89], [90]. This *Lack of information about hazardous materials* contributes to *Unsafe work* [91]

In terms of working conditions, this phase is characterised by *Excessive overtime* [89], [92], which is also the effect of the *Low wages* in this sector [84]–[89], *Precarious work* [96], [90], and *No union work* [98], [89].

Hotspots Analysis of the Composite Phone in the Manufacturing phase

- 1. We found a large number of environmental and social impacts in the Manufacturing phase. Several of these impacts are evaluated as high significance: a high likelihood that this impact will take place in this phase.
- 2. We evaluated the Manufacturing phase as having high salience: a highly important source for environmental and social unsustainability on the mobile phone life cycle.
- 3. In the Manufacturing phase of the Composite Phone, we found 7 environmental impacts and 13 social impacts. The combination of the significance of impacts and salience of the Manufacturing phase resulted in 7 environmental hotspots and 8 social hotspots (hotspots in bold, see Table 4). Annex 3 gives an overview of the evaluation of impacts and lifecycle phases and the identification of hotspots.

Table 4. Impacts and hotspots of the CP in the Manufacturing phase

| Lifecycle phase | Environmental impacts | Social impacts |
|-----------------|------------------------------|---|
| Manufacturing | 1. Acidification | 8. Excessive overtime |
| | 2. CO ₂ emissions | 9. Low wages |
| | 3. Eutrophication | 10. Forced labour |
| | 4. Excessive water use | 11. Precarious work |
| | 5. Hazardous | 12. No union work |
| | materials/Ecotoxicity | 13. Unsafe work |
| | 6. Ozone depletion | 14. Drinking water pollution/Lack of access |
| | 7. Particulate matter | 15. Reduced health/Reproductive health |
| | | hazards |
| | | 16. Hazardous materials/Human toxicity |
| | | 17. Lack of information about hazardous |
| | | materials |
| | | 18. Child labour |
| | | 19. Lack of equal opportunities |
| | | 20. Discrimination |

Fairphone 2

As mobile phone brands and models are quite similar, the Fairphone 2 has similar environmental impacts as well as similar social impacts in the Manufacturing phase. Almost

100 suppliers are involved in the manufacturing of the FP2. The Tier 1 supplier (assemblage) is Hi-P, based in Suzhou, China. Hi-P is supplier for other companies too. In contrast to some of the other mobile phone/electronics brands [99], Fairphone is transparent about its suppliers [100]. No detailed data was available about suppliers in the 2-5 Tier. Fairphone has a particular programme in place with ten of their suppliers, focussing on improving the some of the environmental and social impacts [100], [102]–[104].

We evaluated the environmental impact of the Fairphone 2 similar to that of the Composite Phone. In terms of CO_2 emissions, 4.698 kWh energy is used per product at Hi-P, with all energy coming from the Chinese grid mix, which is largely coal [34]. About 12% of these emissions are the result of the parts that enable the modularity of the FP2. The modularity of the FP2 enables repairability, which can extend the lifespan of the FP2 from 3 to 5 years. This has the effect that the total lifecycle CO_2 emissions are 30% less.

In terms of *Hazardous materials*, such as lead, cadmium, chromium VI, PBDEs and PBBs, Fairphone reports that they do not surpass the thresholds set in the ROHS regulation (1000 ppm - except for cadmium with 100 ppm). The Fairphone 2 materials also comply with the RoHS Directive requirements set for Bromine Flame Retardants (BFR)s. In addition, other flameretardants, such as HBCDD and TBBPA have not been detected when tested in specific components (PCBs, filters, connectors, resistors, etc.). The Fairphone 2 is Phthalates- and PVC-free and no benzene and n-Hexane are used in the production process. Its back covers, the plastic used for the modules, and the plastic used on the back of the screen, all contain 50% post-consumer recycled polycarbonate. Energy use during the assembly process and the manufacturing of the PCBs are the main contributors to *Ecotoxicity* [34]. In terms of *Human toxicity*, the FP2 LCA mentions that human toxicity for the whole phase is 8.35 kg DCB-e [34, p. 41]. Concerning *Ozone depletion*, the Fairphone 2 is PVC and phthalates-free and halogenated flame retardants are not used at Hi-P, which reduces the ozone depletion potential. It is not clear if the Fairphone is free of materials that contribute to ozone depletion.

In terms of social sustainability, Fairphone has undertaken significant steps to prevent some of the social impacts found in other mobile phone lifecycles, such as *Low wages*, *Unsafe work*, and *No union work*. In terms of *Excessive overtime*, Hi-P makes data available for the whole Hi-P facility and includes data for the FP2 production line as well as those of other customers (see Figure 5) [105]. According to Fairphone, *Excessive overtime* and lack of rest days due to Fairphone production was found in week 26 and 27. *Overtime* was the result of delays caused by problems with incoming materials from other suppliers. Fairphone reports that they are working with Hi-P to avoid *Excessive overtime* in such situations in the future, among others by ensuring timely communication and coordination whenever production issues arise [105]. According to Fairphone, lack of overtime is also a challenge as overtime constitutes an important part of employees' salary (overtime hours are paid at a higher rate than regular hours according to local law, which is 150% of the regular wage for overtime work during regular workdays, 200% for overtime work on rest days, and 300% if overtime

_

¹⁰ We also note that there is no legal obligation for manufacturers to supply full material declarations. The willingness of suppliers to provide this information is often low and small companies such as Fairphone have no means to enforce that [101].

takes place on a holiday): workers may leave Hi-P when income is too low, creating a high employee turnover that costs resources (e.g. for hiring and training new employees) and can negatively affect production output and quality [102].



Figure 6. Working hours for whole factory¹¹.

Precarious work is a consistent impact in the electronics manufacturing sector. TAOS reported that in April 2016, 30% of the work force at Hi-P were agency workers, i.e., workers without a permanent contract with Hi-P. In line with the Chinese Ministry of Human Resources and Social Security, which went into effect in March 2016, Fairphone mentions it aims to limit the number of agency employees to 10% of the total workforce. Temporary employees are more vulnerable in terms of exercising their rights at the workplace, for example when it comes to representation of their interests. At Hi-P, these employees are not automatically part of the factory's labour union and employee representation system. Fairphone reports that all temporary workers receive an invitation to join the Hi-P union during their job orientation [105].

Hotspots Analysis of the Fairphone 2 in the Manufacturing phase

1. We found a large number of environmental and social impacts in the Manufacturing phase. Several of these impacts are evaluated as high significance: a high likelihood that this impact will take place in this phase.

1

¹¹ The factory was closed for the holidays in week 6-7.

¹² China has not ratified Convention 87 on the Freedom of Association and Protection of the Right to Organise Convention and it has not ratified Convention 98 on the Right to Organise and Collective Bargaining Convention.

- 2. We evaluated the Manufacturing phase as having high salience: a highly important source for environmental and social unsustainability on the mobile phone life cycle.
- 3. In the Manufacturing phase of the Fairphone 2, we found 7 environmental impacts and 6 social impacts. The combination of the significance of impacts and salience of the Manufacturing phase resulted in 7 environmental hotspots and 2 social hotspots (hotspots in bold, see Table 5). Annex 3 gives an overview of the evaluation of impacts and lifecycle phases and the identification of hotspots.

Table 5. Impacts and hotspots of the FP2 in the Manufacturing phase

| Lifecycle phase | Environmental impacts | Social impacts | | | | |
|-----------------|--|--|--|--|--|--|
| Manufacturing | Acidification CO₂ emissions Eutrophication Excessive water use Hazardous materials/Ecotoxicity Ozone depletion Particulate matter | 8. Excessive overtime 9. Low wages 10. Precarious work 11. No union work 12. Drinking water pollution/Lack of access 13. Hazardous materials/Human toxicity | | | | |



Transport is shorthand for a variety of activities that take place during the entire lifecycle of the mobile phone, such as distribution and transportation of raw materials, components, and finished products; the packaging of the products being transported; and the logistics or organisation and implementation of it all.

Composite Phone

In this phase, the majority of impacts are related to energy use during the transportation of the materials, components, and the assembled mobile phones. The bulk of the transportation of mobile phones, from the site of manufacturing to the site of distribution, takes place via airfreight [33]. Local transportation involves other modes of transportation, mainly trucks. The five environmental impacts and the one social impact are the result of the use of fuel, which leads to increased levels of CO_2 emissions, Acidification of oceans (CO_2 - related), Eutrophication, Hazardous materials/Ecotoxicity/Human toxicity and Particulate matter (fuel-related, e.g., diesel) [35], [40].

Hotspots Analysis of the Composite Phone in the Transportation phase

- 1. We found a small number of environmental and social impacts in the Transportation phase. Some of these impacts are evaluated as high significance: a high likelihood that this impact will take place in this phase.
- 2. We evaluated this lifecycle phase as having low salience: this phase is of low importance for the environmental and social unsustainability on the mobile phone life cycle.

3. In the Transportation phase of the Composite Phone, we found 5 environmental impacts and 1 social impact. The combination of the significance of impacts and salience of the Transportation phase resulted in **0 environmental hotspots** and **0 social hotspots** (see Table 6). Annex 3 gives an overview of the evaluation of impacts and lifecycle phases and the identification of hotspots.

Table 6. Impacts of the CP in the Transportation phase

| Lifecycle phase | Environmental impacts | Social impacts | | | | |
|-----------------|--|---------------------------------------|--|--|--|--|
| Transportation | Acidification CO₂ emissions Eutrophication Hazardous materials/Ecotoxicity Particulate matter | 6. Hazardous materials/Human toxicity | | | | |

Fairphone 2

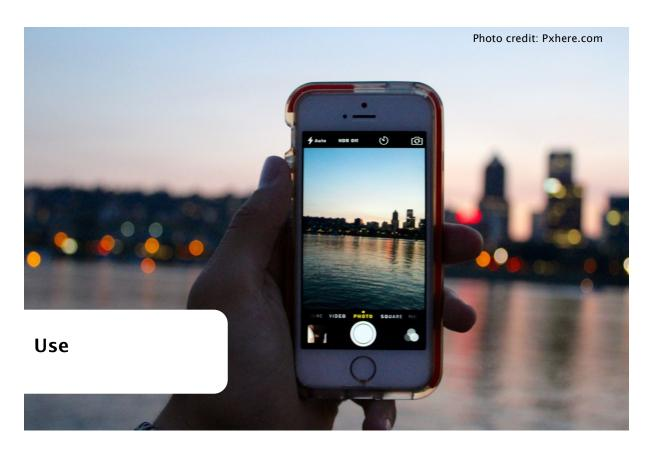
According to the FP2 LCA, the main modes of transportation of the FP2 are airfreight and truck [34]. Within China, the mobile phone, the battery, and the back cover are transported by truck. Also transportation from the distribution centre in the Netherlands to customers in Europe is by truck. The transportation from China to the Netherlands is by airfreight.

Hotspots Analysis of the Fairphone 2 in the Transportation phase

- 1. We found a small number of environmental and social impacts in the Transportation phase. Some of these impacts are evaluated as high significance: a high likelihood that this impact will take place in this phase.
- 2. We evaluated the Transportation phase as having low salience: this phase is of low importance for the environmental and social unsustainability on the mobile phone life cycle.
- 3. In the Transportation phase of the FP2, we found 5 environmental impacts and 1 social impact. The combination of the significance of impacts and salience of the Transportation phase resulted in **0 environmental hotspots** and **0 social hotspots** (see Table 7). Annex 3 gives an overview of the evaluation of impacts and lifecycle phases and the identification of hotspots.

Table 7. Impacts and hotspots of the FP2 in the Transportation phase

| Lifecycle phase | Environmental impacts | Social impacts | | | | |
|-----------------|--|---------------------------------------|--|--|--|--|
| Transportation | Acidification CO₂ emissions Eutrophication Hazardous materials/Ecotoxicity Particulate matter | 6. Hazardous materials/Human toxicity | | | | |



Use refers to the phase in which the mobile phone is used for information and communication activities by a mobile phone user. It is estimated that there are 4.43 billion mobile phone users worldwide, that is 60% of the total population of our planet [106]. The widespread use of mobile phones for access to the Internet has resulted in a significant environmental risk in the form of CO_2 emissions from the servers necessary to Internet use.

With respect to social risks, the centrality of the mobile phone in our lives has generated a vast and expanding range of uses, which interact with equally diverse ecosystems of regulation. There are a range of actual or potential impacts of mobile phones on such issues as privacy, property rights, attention economics, surveillance, online harassment, and criminality of various sorts. It is also the case that access to mobile phones has generated significant benefits to people in the form of access to information about markets, health issues, housing, and political processes. The legal, market and social actors and processes involved in the regulation of mobile phone use extend well beyond the product life cycle of the phone as a product, to include mobile telephone service providers, internet service providers, state regulators, as well as a vast and growing number of consumers. In other words, the widespread use of mobile phones and the increasing centrality of the smart phone in many aspects of contemporary life make any study of mobile phone regulation an undertaking that would extend well beyond the lifecycle approach adopted by this project.

Composite Phone

In the Use phase we found one major impact category, namely CO_2 emissions, as a result of charging the battery. If we include energy use as a result of the connections between the mobile phone and networks and servers, the CO_2 emissions in this phase would be the same

or higher as the CO₂ emissions in the Resource Extraction phase and Manufacturing phase combined [107]. The CO₂ emissions introduce other environmental and social impacts, similarly to the Transportation phase: Acidification of oceans (CO₂ - related), Eutrophication, Hazardous materials/Ecotoxicity/Human toxicity and Particulate matter (coal-powered electricity plants).

Hotspots Analysis of the Composite Phone in the Use phase

- 1. We found a small number of environmental and social impacts in the Use phase. Some of these impacts are evaluated as high significance: a high likelihood that this impact will take place in this phase.
- 2. We evaluated the Use phase as having low salience: this phase is of low importance for the environmental and social unsustainability on the mobile phone life cycle.
- 3. In the Use phase of the Composite Phone, we found 5 environmental impacts and 1 social impacts. The combination of the significance of impacts and salience of the Use phase resulted in **0 environmental hotspots** and **0 social hotspots** (see Table 8). Annex 3 gives an overview of the evaluation of impacts and lifecycle phases and the identification of hotspots.

Table 8. Impacts and hotspots of the CP in the Use phase

Fairphone 2

The description of the Use phase of the FP2 is similar to that of the CP. In the Use phase we found one major impact category, namely CO_2 emissions as a result of charging the battery. If we include energy use as a result of the connections between the mobile phone and networks and servers, the CO_2 emissions in this phase would be the same or higher as the CO_2 emissions in the Resource Extraction phase and Manufacturing phase combined [107]. The CO_2 emissions introduce other environmental and social impacts, similarly to the Transportation phase: Acidification of oceans (CO_2 - related), Eutrophication, Hazardous materials/Ecotoxicity/Human toxicity and Particulate matter (coal-powered electricity plants).

Hotspots Analysis of the Fairphone in the Use phase

1. We found a small number of environmental and social impacts in the Use phase. Some of these impacts are evaluated as high significance: a high likelihood that this impact will take place in this phase.

- 2. We evaluated the Use phase as having low salience: this phase is of low importance for the environmental and social unsustainability on the mobile phone life cycle.
- 3. In the Use phase of the Fairphone, we found 5 environmental impacts and 1 social impacts. The combination of the significance of impacts and salience of the Use phase resulted in **0 environmental hotspots** and **0 social hotspots** (see Table 9). Annex 3 gives an overview of the evaluation of impacts and lifecycle phases and the identification of hotspots.

Table 9. Impacts and hotspots of the FP2 in the Use phase

| Lifecycle phase | Environmental impacts | Social impacts |
|-----------------|---|------------------------------------|
| Use | Acidification CO ₂ emissions Eutrophication Hazardous materials/Ecotoxicity Particulate matter | Hazardous materials/Human toxicity |



End of Life is the phase in which the mobile phone is no longer in use as the result of planned, functional or perceived obsolescence. These mobile phones disappear in dusty drawers, get sold for spare parts, disappear in the garbage or are partly or fully recycled. In countries with a sustainable electronic waste management system, mobile phones are collected for recycling at industrial recycling facilities, enabling the recovering of valuable metals. About 80% of the mobile phone can be effectively recycled [108].

The literature on the impact of the recycling of mobile phone and other small electronics focuses in particular on informal and small enterprise recycling in countries without a sustainable electronic waste management system.

Composite Phone

In many countries in the world, the recycling of e-waste is an informal activity¹³, taking place in urban environments. E-waste is disassembled and burned under circumstances in which workers lack measures and tools that prevent harm to themselves (*Unsafe work*) [110], as well as to their local communities and to the environment (*Foodchain pollution*, *Drinking water pollution*), e.g., [111]–[113]. Sometimes only valuable materials are taken out for recycling, such as the motherboard (PCB), and the rest is burned or discarded, resulting in the release of

-

¹³ We understand informal economic activity markets as economic exchange in the absence of formal regulation or a lack of effective enforcement of existing regulation This definition reflects what has been called the "legalistic" approach to the study of informal economies. For a summary of approaches and issues concerning informal economies see [109]

Hazardous materials in water, soil, and air (Ecotoxocity) [114] as well as harm to the workers and the local community (Reduced health, Human toxicity), e.g., [115], [116]

The work of workers in the informal recycling sector is *Precarious work*, characterised by *Low wages* [117]. They often lack *Information about hazardous materials* [110]. Many workers and their families live in slums around the e-waste site [118], [119]. Land issues and evictions can result in *Conflict* [120].

Hotspots Analysis of the Composite Phone in the End of Life phase

- 1. We found a large number of environmental and social impacts in the End of Life phase. Several of these impacts are evaluated as high significance: a high likelihood that this impact will take place in this phase.
- 2. We evaluated the End of Life phase as having high salience: a highly important source for environmental and social unsustainability on the mobile phone life cycle.
- 3. In the End of Life phase of the Composite Phone, we found 3 environmental impacts and 16 social impacts. The combination of the significance of impacts and salience of the End of Life phase resulted in **2 environmental hotspots** and **13 social hotspots** (hotspots in bold, see Table 10). Annex 3 gives an overview of the evaluation of impacts and lifecycle phases and the identification of hotspots.

Table 10. Impacts and hotspots of the CP in the End of Life phase

| Lifecycle phase | Environmental impacts | Social impacts |
|-----------------|---|--|
| End of Life | 1. CO ₂ emissions 2. Hazardous materials/Ecotoxicity 3. Particulate matter | Food chain pollution Low wages Precarious work Unsafe work Drinking water pollution/Lack of access to drinking water Poor sanitation Reduced health/Reproductive health hazards Hazardous materials/Human toxicity Lack of information about hazardous materials Child labour Low literacy Lack of clean energy Conflict Corruption Illicit trade Living in slums |

Fairphone 2

The Fairphone 2 is only available for the European market. Industrial recycling facilities are available in all these countries. Fairphone also has a take-back system for old Fairphones, offering free shipping labels through its website. In addition, in order to offset the

environmental and social impacts in the End of Life phase of mobile phones in general, Fairphone is implementing a recycling programme: for each kilo of Fairphones put in the market, Fairphone aims to buy a kilo of condemned mobile phones in countries without a sustainable e-waste recycling system. This take-back system is implemented in Ghana, Uganda, and Rwanda, in cooperation with partner organisations, such as <u>ReCell Ghana</u> and <u>Closing the Loop</u>. Condemned mobile phones are shipped to SIMS, the Netherlands, and Umicore, Belgium, where the mobile phones are dissembled, recycled, and valuable materials are recovered for use in new mobile phones and other products [121].

Fairphone provides the following numbers concerning their take-back programme [121]:

| Year | Electronics sold (Kg) | Electronics Taken Back (Kg) |
|---------------|-----------------------|-----------------------------|
| 2013 | 4250 | 2782 |
| 2014 | 5950 | 93 |
| 2015 | 5270 | 3100 |
| 2016 | 6120 | 0 |
| Expected 2017 | 6460 | 10571 |

Figure 7. Fairphone take-back programme in numbers

Fairphone's take-back programme is able to off-set a large part of the environmental and social impacts in the End of Life phase of the FP2.

Hotspots Analysis of the Fairphone 2 in the End of Life phase

- 1. We found a large number of environmental and social impacts in the End of Life phase. Several of these impacts are evaluated as high significance: a high likelihood that this impact will take place in this phase.
- 2. We evaluated the End of Life phase as having high salience: a highly important source for environmental and social unsustainability on the mobile phone life cycle.
- 3. In the End of Life phase of the Fairphone 2, we found 3 environmental impacts and 1 social impacts. The combination of the significance of impacts and salience of the End of Life phase resulted in **2 environmental hotspots** and **1 social hotspot** (hotspots in bold, see Table 11). Annex 3 gives an overview of the evaluation of impacts and lifecycle phases and the identification of hotspots.

Table 11. Impacts and hotspots of the FP2 in the End of Life phase

| Lifecycle phase | Environmental impacts | Social impacts |
|-----------------|---|---------------------------------------|
| End of Life | CO₂ emissions Hazardous materials/Ecotoxicity Particulate matter | 4. Hazardous materials/Human toxicity |

Annex 1. Description of Planetary Boundaries and Social Foundation

Planetary Boundaries [1]

| Earth- system pressure | Control Variable | Planetary boundary | Current value and trend | Current value as % of the planetary boundary |
|-------------------------------------|--|---|---|--|
| Climate change | Atmospheric carbon dioxide concentration, parts per million | At most 350ppm | 400ppm and rising (worsening) | 169% |
| Ocean acidification | Average saturation of aragonite (calcium carbonate) at the ocean surface, as a percentage of pre-industrial levels | at least 80% of pre-industrial saturation levels | ~84% (worsening) | 78% |
| Chemical pollution | No global control variable yet defined | - | - | - |
| Nitrogen & phosphorus loading | Phosphorus applied to land as fertilizer, millions of tons per year | at most 6.2 million tons per year | ~14 million tons per year and rising (worsening) | 229% |
| | Reactive nitrogen applied to land as fertilizer, millions of tons per year | at most 62 million tons per year | ~150 million tons per year and rising (worsening) | 217% |
| Freshwater withdrawals | Blue water consumption, cubic kilometres per year | at most 4000 km³ per year | ~2600 km ³ per year (intensifying) | 61% |
| Land conversion | Area of forested land as a proportion of forest-covered land prior to human alteration | at least 75% | 62% and shrinking (worsening) | 152% |
| Biodiversity loss | Rate of species extinction per million species per year | at most 10 | Around 100-1000 and rising (worsening) | 1,000% |
| Air pollution | No global control variable yet defined | - | - | - |
| Ozone layer depletion | Concentration of ozone in the stratosphere, in Dobson Units | at least 275 DU | 283 DU and rising (improving) | 47% |

Source: Steffen W, Richardson K, Rockström J, et al. 2015. All percentages are rounded to the nearest decimal

Figure 8. The Planetary Boundaries in their current state

Ocean acidification

Around a quarter of the CO₂ that humanity emits into the atmosphere is ultimately dissolved in the oceans. Here it forms carbonic acid, altering ocean chemistry and decreasing the pH of the surface water. This increased acidity reduces the amount of available carbonate ions, an essential 'building block' used by many marine species for shell and skeleton formation. Beyond a threshold concentration, this rising acidity makes it hard for organisms such as corals and some shellfish and plankton species to grow and survive. Losses of these species would change the structure and dynamics of ocean ecosystems and could potentially lead to drastic reductions in fish stocks. Compared to pre-industrial times, surface ocean acidity has already increased by 30 per cent. Unlike most other human impacts on the marine environment, which are often local in scale, the ocean acidification boundary has ramifications for the whole planet. It is also an example of how tightly interconnected the boundaries are, since atmospheric CO₂ concentration is the underlying controlling variable for both the climate and the ocean acidification boundaries, although they are defined in terms of different Earth system thresholds.

Loss of biosphere integrity (biodiversity loss and extinctions)

The Millennium Ecosystem Assessment of 2005 concluded that changes to ecosystems due to human activities were more rapid in the past 50 years than at any time in human history, increasing the risks of abrupt and irreversible changes. The main drivers of change are the demand for food, water, and natural resources, causing severe biodiversity loss and leading to changes in ecosystem services. These drivers are either steady, showing no evidence of declining over time, or are increasing in intensity. The current high rates of ecosystem damage and extinction can be slowed by efforts to protect the integrity of living systems (the biosphere), enhancing habitat, and improving connectivity between ecosystems while maintaining the high agricultural productivity that humanity needs. Further research is underway to improve the availability of reliable data for use as the 'control variables' for this boundary.

Climate Change

Recent evidence suggests that the Earth, now passing 400 ppmv CO₂ in the atmosphere, has already transgressed the planetary boundary and is approaching several Earth system thresholds. We have reached a point at which the loss of summer polar sea-ice is almost certainly irreversible. This is one example of a well-defined threshold above which rapid physical feedback mechanisms can drive the Earth system into a much warmer state with sea levels metres higher than present. The weakening or reversal of terrestrial carbon sinks, for example through the on-going destruction of the world's rainforests, is another potential tipping point, where climate-carbon cycle feedbacks accelerate Earth's warming and intensify the climate impacts. A major question is how long we can remain over this boundary before large, irreversible changes become unavoidable.

Land system change

Land is converted to human use all over the planet. Forests, grasslands, wetlands and other vegetation types have primarily been converted to agricultural land. This land-use change is one driving force behind the serious reductions in biodiversity, and it has impacts on water flows and on the biogeochemical cycling of carbon, nitrogen and phosphorus and other important elements. While each incident of land cover change occurs on a local scale, the aggregated impacts can have consequences for Earth system processes on a global scale. A boundary for human changes to land systems needs to reflect not just the absolute quantity of land, but also its function, quality and spatial distribution. Forests play a particularly important role in controlling the linked dynamics of land use and climate, and is the focus of the boundary for land system change.

Nitrogen and phosphorus flows to the biosphere and oceans

The biogeochemical cycles of nitrogen and phosphorus have been radically changed by humans as a result of many industrial and agricultural processes. Nitrogen and phosphorus are both essential for plant growth, so fertilizer production and application is the main concern. Human activities now convert more atmospheric nitrogen into reactive forms than all of the Earth's terrestrial processes combined. Much of this new reactive nitrogen is emitted to the atmosphere in various forms rather than taken up by crops. When it is rained out, it pollutes waterways and coastal zones or accumulates in the terrestrial biosphere. Similarly, a relatively small proportion of phosphorus fertilizers applied to food production systems is taken up by plants; much of the phosphorus mobilized by humans also ends up in aquatic systems. These can become oxygen-starved as bacteria consume the blooms of algae that grow in response to the high nutrient supply. A significant fraction of the applied nitrogen and phosphorus makes its way to the sea, and can push marine and aquatic systems across ecological thresholds of their own. One regional-scale example of this effect is the decline in the shrimp catch in the Gulf of Mexico's 'dead zone' caused by fertilizer transported in rivers from the US Midwest.

Freshwater consumption and the global hydrological cycle

The freshwater cycle is strongly affected by climate change and its boundary is closely linked to the climate boundary, yet human pressure is now the dominant driving force determining the functioning and distribution of global freshwater systems. The consequences of human modification of water

bodies include both global-scale river flow changes and shifts in vapour flows arising from land use change. These shifts in the hydrological system can be abrupt and irreversible. Water is becoming increasingly scarce - by 2050 about half a billion people are likely to be subject to water-stress, increasing the pressure to intervene in water systems. A water boundary related to consumptive freshwater use and environmental flow requirements has been proposed to maintain the overall resilience of the Earth system and to avoid the risk of 'cascading' local and regional thresholds.

Introduction of novel entities (previously called Chemical pollution)

Emissions of toxic and long-lived substances such as synthetic organic pollutants, heavy metal compounds and radioactive materials represent some of the key human-driven changes to the planetary environment. These compounds can have potentially irreversible effects on living organisms and on the physical environment (by affecting atmospheric processes and climate). Even when the uptake and bioaccumulation of chemical pollution is at sub-lethal levels for organisms, the effects of reduced fertility and the potential of permanent genetic damage can have severe effects on ecosystems far removed from the source of the pollution. For example, persistent organic compounds have caused dramatic reductions in bird populations and impaired reproduction and development in marine mammals. There are many examples of additive and synergic effects from these compounds, but these are still poorly understood scientifically. At present, we are unable to quantify a single chemical pollution boundary, although the risk of crossing Earth system thresholds is considered sufficiently well-defined for it to be included in the list as a priority for precautionary action and for further research.

Stratospheric ozone depletion

The stratospheric ozone layer in the atmosphere filters out ultraviolet (UV) radiation from the sun. If this layer decreases, increasing amounts of UV radiation will reach ground level. This can cause a higher incidence of skin cancer in humans as well as damage to terrestrial and marine biological systems. The appearance of the Antarctic ozone hole was proof that increased concentrations of anthropogenic ozone-depleting chemical substances, interacting with polar stratospheric clouds, had passed a threshold and moved the Antarctic stratosphere into a new regime. Fortunately, because of the actions taken as a result of the Montreal Protocol, we appear to be on the path that will allow us to stay within this boundary.

Atmospheric aerosol loading

An atmospheric aerosol planetary boundary was proposed primarily because of the influence of aerosols on Earth's climate system. Through their interaction with water vapour, aerosols play a critically important role in the hydrological cycle affecting cloud formation and global-scale and regional patterns of atmospheric circulation, such as the monsoon systems in tropical regions. They also have a direct effect on climate, by changing how much solar radiation is reflected or absorbed in the atmosphere. Humans change the aerosol loading by emitting atmospheric pollution (many pollutant gases condense into droplets and particles), and also through land-use change that increases the release of dust and smoke into the air. Shifts in climate regimes and monsoon systems have already been seen in highly polluted environments, giving a quantifiable regional measure for an aerosol boundary. A further reason for an aerosol boundary is that aerosols have adverse effects on many living organisms. Inhaling highly polluted air causes roughly 800,000 people to die prematurely each year. The toxicological and ecological effects of aerosols may thus relate to other Earth system thresholds. However, the behaviour of aerosols in the atmosphere is extremely complex, depending on their chemical composition and their geographical location and height in the atmosphere. While many relationships between aerosols, climate and ecosystems are well established, many causal links are yet to be determined.

Social Dimensions and their indicators [101]

Table 12. The social foundation and its indicators of shortfall [3, p. 255]

| Dimension | Illustrative Indicators (% of global population unless otherwise stated) | % | Year | Source |
|-----------------------|---|----|-----------|-------------------------------|
| Food | Population undernourished | 11 | 2014-2016 | FAO |
| Health | Population living in countries with under-five mortality rate exceeding 25 per 1,000 live births | 46 | 2015 | World Bank |
| | Population living in countries with a life expectancy at birth of less than 70 years | 39 | 2013 | World Bank |
| Education | Adult population (aged +15) who are illiterate | 15 | 2013 | UNESCO |
| | Children aged 12-15 out of school | 17 | 2013 | UNESCO |
| Income & Work | Population living on less that the international poverty limit of \$3.10 a day | 29 | 2012 | World Bank |
| | Proportion of young people /aged 15-24) seeking but not able to find work | 13 | 2014 | ILO |
| Water & Sanitation | Population without access to improved drinking water | 9 | 2015 | WHO/UNICEF |
| Sanitation | Population without access to improved sanitation | 32 | 2015 | WHO/UNICEF |
| Energy | Population lacking access to electricity | 17 | 2013 | OECD/IEA |
| | Population lacking access to clean cooking facilities | 38 | 2013 | OECD/IEA |
| Networks | Population stating that they are without someone to count on for help in times of trouble | 24 | 2015 | Gallup |
| | Population without access to the Internet | 57 | 2015 | ITU |
| Housing | Global urban population living in slum housing in developing countries | 24 | 2012 | UN |
| Gender equality | Representation gap between women and men in national parliaments | 56 | 2014 | World Bank |
| equanty | Worldwide earnings gap between women and men | 23 | 2009 | ILO |
| Social equity | Population living in countries with a Palma ratio of 2 or more (ratio of the income share of the top 10% of people to that of the bottom 40%) | 39 | 1995-2012 | World Bank |
| Political voice | Population living in countries scoring 0.5 or less out of 1.0 in the Voice and Accountability Index | 52 | 2013 | World Bank |
| Peace & Justice | Population living in countries scoring 50 or less out of 100 in the Corruption Perceptions Index | 85 | 2014 | Transparency International |
| | Population living in countries with a homicide rate of 10 or more per 10,000 | 13 | 2008-2013 | UNODC |

Food

Ending hunger and achieving food security is the focus of SDG Goal 2. Here undernourishment is assessed in terms of inadequate caloric intake. The indicator used, as defined by the UN FAO, is the probability that a randomly selected individual from the population consumes below the minimum dietary energy requirement, which varies by gender and age, and for different levels of physical activity. Data are given as a three-year average for 2014-16 (FAO 2015a). These data would ideally be accompanied by an indicator of malnourishment to reflect the lack of nutrient balance in many people's diets. An internationally comparable indicator of women's dietary diversity is currently under development but data are not yet available globally (FAO 2015b). In the future it will provide a highly valuable complementary measure.

Health

Ensuring healthy lives and promoting wellbeing for all is the focus of SDG Goal 3. Two indicators are used here to assess shortfalls in access to health care: under-five child mortality and life expectancy at birth, both selected for being recognised proxies for wider health outcomes. The under-five mortality rate is the probability per 1,000 that a newborn baby will die before reaching age five, based on age-specific mortality rates of the specified year. Data are given for 2015 (World Bank 2015b). The benchmark is the international target for all countries to reduce under-five mortality to at least as low as 25 per 1,000 live births by 2030 (WHO 2015). Life expectancy at birth indicates the number of years a newborn infant would live if prevailing patterns of mortality at the time of its birth were to stay the same throughout its life. Data are given for 2013 (World Bank 2015b). No equivalent international benchmark has been established. A life expectancy at birth of 70 years is selected here as a benchmark, being an outcome typically achieved by countries classified under medium human development according to UNDP's Human Development Index (UNDP 2015).

Education

Ensuring quality education and lifelong learning opportunities for all is the focus of SDG Goal 4. Here, two indicators for educational deprivations are used so as to reflect achievements and outcomes across diverse population age groups. For the school-aged population, the proportion of adolescents not enrolled in lower secondary school (typically ages 12 to 15 years) is used. Data are given for 2013 (UNESCO 2015a). For the adult population, the chosen indicator is the rate of adult illiteracy, defined as adults aged over 15 years who are unable to read and write a simple sentence. Data are given for 2013 (UNESCO 2015b).

Income and Work

Ending poverty, including income poverty, is the focus of SDG 1 and promoting decent work is among the commitments of SDG 8. Deprivation in terms of income is assessed with the internationally established poverty line of \$3.10 per person per day, calculated by the World Bank on the basis of purchasing power parity at 2011 prices. Data are given for 2012 (World Bank 2015a). This indicator is used instead of the often-cited extreme poverty line of \$1.90 per person per day (popularly known as the 'dollar a day' measure) because the cut-off point for extreme poverty does not constitute a social foundation of income for a life of dignity and opportunity. Given the importance of paid work as a means to income, and its centrality in many people's lives, it would be highly desirable to include a composite indicator of decent work, defined as 'the opportunity of women and men to obtain decent and productive work in conditions of freedom, equity, security and human dignity' (ILO 1999). However such a composite indicator is not yet available. As a proxy indicator for assessing the availability of work, youth unemployment is used instead, measuring the proportion of young people (aged 15-24) who are seeking but unable to find work (ILO 2015). It is likely, however, to undercount those youth who, through force of poverty and circumstance, must accept any work, no matter how poorly paid or exploitative.

Water & sanitation

Ensuring safe water and adequate sanitation for all is the focus of SDG 6. Deprivations in access to water and sanitation services are assessed here on the basis of two widely used indicators. Inadequate access to water is given by the proportion of people who do not have access to an improved drinking water source, such as piped household water, public taps, protected wells and springs, or collected rainwater. Inadequate access to sanitation is given by the proportion of people who do not have access to improved sanitation facilities such as flush toilets, ventilated improved pit latrines, or composting toilets. For both indicators, data are given for 2015 (WHO/UNICEF 2015).

Energy

Ensuring access to energy for all is the focus of SDG 7. Deprivations in access to energy assessed here include both electricity and the quality of cooking facilities. Inadequate access to electricity is assessed

as the proportion of people who do not enjoy a household electricity supply accompanied by aminimum level of electricity consumption. In rural areas the specified minimum per household is 250 kWh per year, which provides, for example, for the use of a floor fan, a mobile phone, and two compact fluorescent light bulbs for about five hours per day. In urban areas, the specified minimum per household is 500 kWh per year, for which consumption might additionally include an efficient refrigerator, a second mobile telephone, and another appliance such as a computer or small television. Inadequate cooking facilities are assessed as the proportion of people who do not have access to electricity and who rely on the traditional use of solid biomass (such as fuelwood, charcoal, tree leaves, crop residues and animal dung) for cooking. For both indicators, data are given for 2013 (OECD/IEA 2015).

Networks

Digital communications networks and person-to-person social support networks are both important means of generating opportunity, building community and increasing resilience, and they tend to be mutually supportive. In the context of the SDGs, Target 9.c promotes 'universal and affordable access to the Internet' and Target 1.5 commits to 'build the resilience of the poor and those in vulnerable situations'. Here, deprivation in terms of access to digital communications networks is assessed as the proportion of people not using the Internet, and estimated global data are given for 2015 (ITU 2015). These estimates are derived from data on the percentage of households with Internet access at home, and so overestimate the shortfall. Future international data will preferably also take account of users of public Internet access, such as through libraries, post offices, community centres, Internet cafes, and schools (ITU 2014). Deprivation in terms of lacking a network of social support is assessed here on the basis of self-reported data through the Gallup World Poll survey. Conducted in 140 countries, the urvey asks the question, 'If you were in trouble, do you have relatives or friends you can count on to help you whenever you need them, or not?' Data are given for 2015 (Gallup World Poll).

Housing

Ensuring safe and affordable housing and upgrading slums is central to SDG 11. Internationally comparable data on housing conditions are currently limited to the proportion of the urban population in developing countries who are living in slums. Such slum housing is defined as having at least one of the following four characteristics: lack of access to improved drinking water; lack of access to improved sanitation; overcrowding (more than three persons per room); and dwellings made of non-durable material. Given this definition, there will be some overlap with indicators assessing deprivations in access to improved water and sanitation. Here the data are expressed as the proportion of the global urban population that is living in slum conditions in developing countries. Data are given for 2012 (UN 2014). Given that just under half of the global population lives in rural areas, a highly desirable complementary indicator for assessing housing deprivation would address the conditions of rural housing but such an indicator has not yet been developed. Data on the percentage of people living in inadequate housing conditions, both urban and rural, in high-income countries would also be desirable to include.

Social equity

Reducing inequality within and among countries is the focus of SDG 10. Here the shortfall in social equity is measured on the basis of national income inequalities. The indicator used is the Palma ratio, which is the ratio of the income of the top 10% to that of the bottom 40% within a nation. The Palma ratio is chosen here over the Gini coefficient because it is more sensitive to inequalities of income at the extremes of wealth and poverty (Cobham, Schlogl and Sumner 2015). A benchmark is set at a Palma ratio of 2, which occurs when the richest10% in a country have double the annual income of the poorest 40%, and is equivalent to a Gini coefficient of approximately 0.35 (Cobham and Sumner, 2013). Hence the indicator gives the proportion of the global population that lives in countries in which the Palma ratio is 2 or greater. Data are given for the most recent available year, 1995-2012 (World Bank 2015b).

Gender equality

Achieving gender equality and empowering all women and girls is the focus of SDG 5. It would be ideal to assess the extent of gender inequality in each of the social foundation's dimensions but as proxy measures, two indicators are chosen which are indicative of inequalities in women and men's roles and status in political and economic life. For assessing inequalities in the political realm, the indicator is derived from the proportion of seats held by women in national parliaments. Data are given for 2014 (World Bank 2015b). The indicator value is calculated such that if women held no parliamentary seats globally, the deprivation would be 100%, whereas if women held exactly half of all parliamentary seats, the deprivation would be 0%. For assessing inequalities in the economic realm, the gender pay gap is used, which is based on survey data from a diverse sample of 48countries. Data are given for 2008-09. The indicator is the percentage gap between women and men's pay, based on international estimates of women's earnings as a proportion of men's (ILO 2011). Gender inequalities and income inequalities are of course just two among many dimensions of social inequality. Internationally comparable indicators of inequalities based on other social differences, such as ethnicity, age, religion, disability, language, sexual orientation, and location, would also be desirable for inclusion.

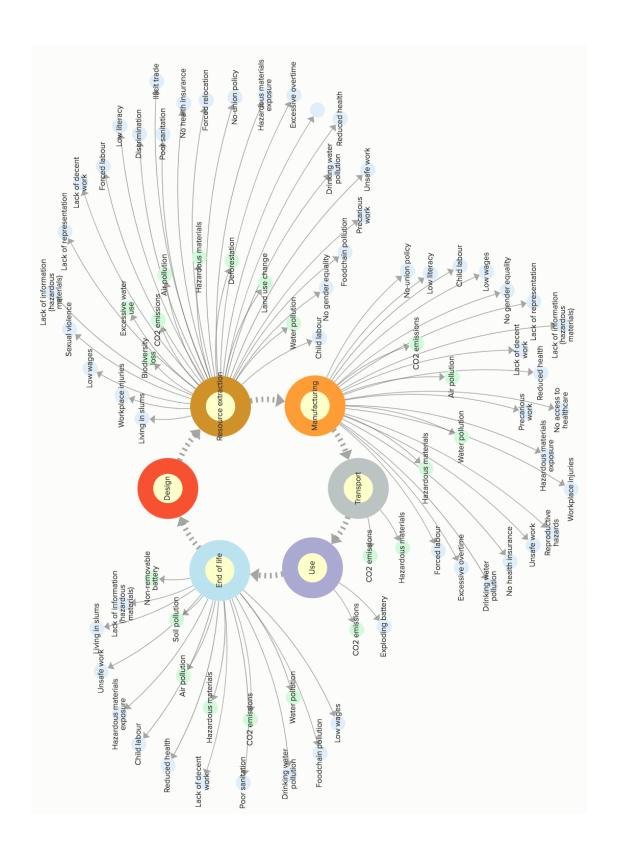
Political voice

Ensuring 'responsive, inclusive, participatory and representative decision-making at all levels' is the focus of SDG Target 16.7. The indicator used here as a proxy for the shortfall of political voice is the Voice and Accountability Index, which is a component of the World Bank's Worldwide Governance Indicators. The Index is scored on a scale of 0 (very poor performance) to 1 (very high performance) and includes measures of democracy, vested interests, accountability of public officials, human rights, and freedom of association. It is created through expert assessment by over 500 correspondents and is reviewed for consistency by a panel of regional experts. Data are given for 2013 (World Bank 2015c). Here, a benchmark is set at 0.5, hence the social foundation indicator denotes the proportion of the global population living in countries with a score of 0.5 or less on the Voice and Accountability Index.

Peace & justice

Promoting peaceful and inclusive societies and providing access to central to SDG 16. Two indicators are used here in order to assess shortfalls in peace and in justice respectively. The indicator used as a proxy for the shortfall in peace is the rate of intentional homicide, which is unlawful death purposefully inflicted on a person by another person. It does not include killings in war or conflicts, however an indicator that did also take account of these would be preferable. A benchmark is set at 10 or more homicide deaths per 100,000 population per year and data are given for the most recent year, 2008-2013 (UNODC 2015). The indicator used as a proxy for shortfall in justice is Transparency International's Corruption Perceptions Index, which scores countries according to how corrupt their public sector is perceived to be, on a scale of 0 (highly corrupt) to 100 (very clean). National scores are compiled using data sources from independent institutions specialising in governance and business climate analysis. Data are given for 2014 (Transparency International 2014). Here, a benchmark is set at a score of 50 or below, hence the social foundation indicator denotes the proportion of the world's population living in countries that score 50 or less in the Corruption Perceptions Index.

Annex 2. Risks in the lifecycle of mobile phones



Annex 3. Hotspots Analysis (Summary)

Step 2, 3, and 4 in the Sustainability Hot Spots Analysis

- Step 2: Assessing defined aspects within each lifecycle
- Step 3: Assessing defined aspects between the different life cycle phases
- Step 4: Identification of environmental and social hotspots (hotspot = yellow)

Literature and stakeholders consultations inform the ranking from 0 to 3:

- 0 = no data found
- 1 = low significance or salience
- 2 = moderate significance or salience
- 3 =high significance or salience

In **Step 2**, the significance of each impact is specified.

| Planetary | Impact | tep 2. Assessing defined aspects within each lifecycle phase Lifecycle phases | | | | | | | | | |
|-----------------------------------|--|--|-----|-------|-------------------|---------------|------------|-------|-----|-------------|-------------------|
| boundaries | categories | Resource Extraction | | Manuj | Manufacturing | | Transport | | Use | | Life |
| | | CP | FP2 | CP | FP2 | CP | FP2 | CP | FP2 | CP | FP2 |
| Ocean acidification | Acidification | 2 | 2 | 2 | 2 | 2 | 2 | 2 | 2 | 0 | 0 |
| Change in biosphere integrity | Biodiversity loss | 3 | 3 | 0 | 0 | 0 | 0 | 0 | 0 | 0 | 0 |
| Climate change | CO ² emissions | 1 | 1 | 3 | 2 | 3 | 3 | 3 | 3 | 1 | 1 |
| Land-system change | Deforestation | 2 | 2 | 0 | 0 | 0 | 0 | 0 | 0 | 0 | 0 |
| Biogeochemic al flows | Eutrophication | 2 | 2 | 3 | 3 | 3 | 3 | 3 | 3 | 0 | 0 |
| Fresh water use | Excessive water use | 2 | 2 | 3 | 3 | 0 | 0 | 0 | 0 | 0 | 0 |
| Introduction of novel entities | Hazardous materials: - Ecotoxicity | 3 | 3 | 3 | 2 | 1 | 1 | 1 | 1 | 3 | 2 |
| Stratospheric ozone depletion | Ozone depletion | 1 | 1 | 2 | 2 | 0 | 0 | 0 | 0 | 0 | 0 |
| Atmospheric aerosol loading | Particulate matter | 2 | 2 | 3 | 3 | 3 | 3 | 1 | 1 | 3 | 2 |
| Social | Impact | | | | | Lifecy | vcle phase | phase | | | |
| dimensions | categories | Resou Extrac | | Manuj | facturing | Transport Use | | Use | | End of Life | |
| | | CP | FP2 | CP | FP2 ¹⁴ | CP | FP2 | CP | FP2 | CP | FP2 ¹¹ |

¹⁴ Fairphone has almost 100 suppliers for the manufactoring of the Fairphone 2 [100]. Ten of the suppliers participate in suppliers engagement initiatives to improve the supply chain, e.g. [102]. For the analysis of hotspots in the Manufacturing phase, we focuses on the FP2 Tier 1 supplier **Hi-P Suzhou EMS** from Suzhou, China. Hi-P participates in a supplier engagement initiative. The company is audited by the independent organisation TAOS (taosnetwork.org) [105].

52

| Food | Foodchain pollution | 2 | 2 | 0 | 0 | 0 | 0 | 0 | 0 | 2 | 0 |
|---------------|-----------------------------|---|---|---|---|---|---|---|---|---|---|
| | • | 1 | 1 | 0 | 0 | 0 | 0 | 0 | 0 | 0 | 0 |
| | Land use change | 1 | 1 | 0 | U | U | U | 0 | 0 | 0 | 0 |
| Income & | Excessive | 3 | 2 | 3 | 1 | 0 | 0 | 0 | 0 | 0 | 0 |
| Work | overtime | | | | | | | | | | |
| | Low wages | 3 | 2 | 3 | 1 | 0 | 0 | 0 | 0 | 3 | 0 |
| | Forced labour | 1 | 1 | 1 | 0 | 0 | 0 | 0 | 0 | 0 | 0 |
| | Precarious | 3 | 2 | 3 | 2 | 0 | 0 | 0 | 0 | 3 | 0 |
| | work | | | | | | | | | | |
| | Non-union work | 2 | 1 | 2 | 1 | 0 | 0 | 0 | 0 | 0 | 0 |
| | Unsafe work | 3 | 1 | 3 | 0 | 0 | 0 | 0 | 0 | 3 | 0 |
| Water & | Drinking water | 3 | 2 | 1 | 1 | 0 | 0 | 0 | 0 | 3 | 0 |
| Sanitation | pollution/lack of | | | | | | | | | | |
| | access | | | | | | | | | | |
| | Poor sanitation | 1 | 1 | 0 | 0 | 0 | 0 | 0 | 0 | 1 | 0 |
| Health | Reduced | 3 | 2 | 3 | 0 | 0 | 0 | 0 | 0 | 3 | 0 |
| | health/reproduc | | | | | | | | | | |
| | tive hazards | | | _ | | 2 | 2 | _ | _ | | _ |
| | Hazardous | 3 | 2 | 3 | 2 | 3 | 3 | 3 | 3 | 3 | 2 |
| | materials/ | | | | | | | | | | |
| | Human toxicity Lack of | 3 | 2 | 3 | 0 | 0 | 0 | 0 | 0 | 3 | 0 |
| | information | 3 | 2 | 3 | U | U | U | U | U | 3 | U |
| | about | | | | | | | | | | |
| | hazardous | | | | | | | | | | |
| | materials | | | | | | | | | | |
| Education | Child labour | 3 | 2 | 1 | 0 | 0 | 0 | 0 | 0 | 2 | 0 |
| | Low literacy | 2 | 1 | 0 | 0 | 0 | 0 | 0 | 0 | 2 | 0 |
| Energy | Lack of clean | 1 | 1 | 0 | 0 | 0 | 0 | 0 | 0 | 1 | 0 |
| C) | energy | | | | | | | | | | |
| Gender | Lack of equal | 1 | 1 | 1 | 0 | 0 | 0 | 0 | 0 | 0 | 0 |
| equality | opportunities | | | | | | | | | | |
| Social equity | Discrimination | 1 | 1 | 1 | 0 | 0 | 0 | 0 | 0 | 0 | 0 |
| Voice | Forced | 1 | 1 | 0 | 0 | 0 | 0 | 0 | 0 | 0 | 0 |
| | relocation | | | | | | | | | | |
| | Lack of | 1 | 1 | 0 | 0 | 0 | 0 | 0 | 0 | 0 | 0 |
| | representation | | | | | | | | | | |
| | (local | | | | | | | | | | |
| | community) | | | | | 0 | 0 | | | | |
| Peace & | Conflict | 3 | 0 | 0 | 0 | 0 | 0 | 0 | 0 | 1 | 0 |
| Justice | Corruption | 2 | 2 | 0 | 0 | 0 | 0 | 0 | 0 | 2 | 0 |
| | Illicit trade | 3 | 2 | 0 | 0 | 0 | 0 | 0 | 0 | 3 | 0 |
| IIi | Sexual violence | 2 | 1 | 0 | 0 | 0 | 0 | 0 | 0 | 0 | 0 |
| Housing | Living in slums | 3 | | 0 | 0 | 0 | v | 0 | 0 | 3 | 0 |
| Networks | P2P network | 0 | 0 | 0 | 0 | 0 | 0 | 0 | 0 | 0 | 0 |
| | Households with Internet | 0 | 0 | 0 | 0 | 0 | 0 | 0 | 0 | 0 | 0 |

Step 3 of the Hotspots Analysis is an assessment of the salience of each lifecycle phase for the whole mobile phone lifecycle. The assessment is based on the number of impacts in a certain phase.

| Step 3. Assessing defined aspects between the different life cycle phases | | | | | | | | |
|---|---|---|---|---|---|--|--|--|
| Aspects | Lifecycle phase | | | | | | | |
| | Resource Manufacturing Transport Use End of I | | | | | | | |
| | Extraction | | | | | | | |
| Environmental aspects | 3 | 3 | 1 | 1 | 3 | | | |
| Social aspects | 3 | 3 | 1 | 1 | 3 | | | |

¹⁵ Fairphone has a take-back system in place, offering free shipping of condemned Fairphones to Amsterdam. In addition, Fairphone buys up condemned phones in Ghana, Kenya, and Rwanda (one kilo condemned phones for each kilo of Fairphones sold) for recycling in the Netherlands and Belgium.

53

Step 4 of the Hotspots Analysis, the identification of hotspots, is based on the multiplication of the significance of an impact with the salience of the phase with which it is associated. The scores of Step 2 are multiplied with the values of Step 3.

| Planetary boundaries | Impact categories | ental and social hotspots Lifecycle phase | | | | | | | | | |
|--------------------------------------|--|--|-----|---------------|--------|------------|-----|-----|-----|-------------|-----|
| | | Resource Extraction | | Manufacturing | | Transport | | Use | | End of Life | |
| | | CP | FP2 | CP | FP2 | CP | FP2 | CP | FP2 | CP | FP2 |
| Ocean acidification | Acidification | 6 | 6 | 6 | 6 | 2 | 2 | 2 | 2 | 0 | 0 |
| Change in biosphere integrity | Biodiversity loss | 9 | 9 | 0 | 0 | 0 | 0 | 0 | 0 | 0 | 0 |
| Climate change | CO ² emissions | 3 | 3 | 9 | 6 | 3 | 3 | 3 | 3 | 3 | 3 |
| Land-system change | Deforestation | 6 | 6 | 0 | 0 | 0 | 0 | 0 | 0 | 0 | 0 |
| Biogeochemic al flows | Eutrophication | 6 | 6 | 9 | 9 | 3 | 3 | 3 | 3 | 0 | 0 |
| Fresh water use | Excessive water use | 6 | 6 | 9 | 9 | 0 | 0 | 0 | 0 | 0 | 0 |
| Introduction of novel entities | Hazardous materials/ Ecotoxicity | 9 | 6 | 9 | 6 | 1 | 1 | 1 | 1 | 9 | 6 |
| Stratospheric ozone depletion | Ozone depletion | 3 | 3 | 6 | 6 | 0 | 0 | 0 | 0 | 0 | 0 |
| Atmospheric aerosol loading | Particulate matter | 6 | 6 | 9 | 9 | 3 | 3 | 3 | 3 | 9 | 6 |
| Social | Life cycle | | | | Lifecy | vcle phase | | | | | |
| dimensions | phase | Resource Extraction | | Manufacturing | | Transport | | Use | | End of Life | |
| | | CP | FP2 | CP | FP2 | CP | FP2 | CP | FP2 | CP | FP2 |
| Food | Foodchain pollution | 6 | 6 | 0 | 0 | 0 | 0 | 0 | 0 | 6 | 0 |
| | Land use change | 3 | 3 | 0 | 0 | 0 | 0 | 0 | 0 | 0 | 0 |
| Income & Work | Excessive overtime | 9 | 6 | 9 | 3 | 0 | 0 | 0 | 0 | 0 | 0 |
| | Low wages | 9 | 6 | 9 | 3 | 0 | 0 | 0 | 0 | 9 | 0 |
| | Forced labour Precarious | 3 | 3 | 3 9 | 6 | 0 | 0 | 0 | 0 | 9 | 0 |
| | work | | | | | | | | | | |
| | No union work | 6 | 3 | 6 | 3 | 0 | 0 | 0 | 0 | 0 | 0 |
| | Unsafe work | 9 | 3 | 9 | 0 | 0 | 0 | 0 | 0 | 9 | 0 |
| Water & Sanitation | Drinking water pollution/lack of access | 9 | 6 | 3 | 3 | 0 | 0 | 0 | 0 | 9 | 0 |
| | Poor sanitation | 3 | 3 | 0 | 0 | 0 | 0 | 0 | 0 | 3 | 0 |
| Health | Reduced health/reproduc tive hazards | 9 | 6 | 9 | 0 | 0 | 0 | 0 | 0 | 9 | 0 |
| | Hazardous materials/ | 9 | 6 | 9 | 6 | 3 | 3 | 3 | 3 | 9 | 6 |

| | Human toxicity | | | | | | | | | | |
|-----------------|--|---|---|---|---|---|---|---|---|---|---|
| | Lack of information | 9 | 6 | 9 | 0 | 0 | 0 | 0 | 0 | 9 | 0 |
| | about hazardous materials | | | | | | | | | | |
| Education | Child labour | 9 | 6 | 3 | 0 | 0 | 0 | 0 | 0 | 6 | 0 |
| | Low literacy | 6 | 3 | 0 | 0 | 0 | 0 | 0 | 0 | 6 | 0 |
| Energy | Lack of clean energy | 3 | 3 | 0 | 0 | 0 | 0 | 0 | 0 | 3 | 0 |
| Gender equality | Lack of equal opportunities | 3 | 3 | 3 | 0 | 0 | 0 | 0 | 0 | 0 | 0 |
| Social equity | Discrimination | 3 | 3 | 3 | 0 | 0 | 0 | 0 | 0 | 0 | 0 |
| Voice | Forced relocation | 3 | 3 | 0 | 0 | 0 | 0 | 0 | 0 | 0 | 0 |
| | Lack of representation (local community) | 3 | 3 | 0 | 0 | 0 | 0 | 0 | 0 | 0 | 0 |
| Peace & Justice | Conflict | 9 | 0 | 0 | 0 | 0 | 0 | 0 | 0 | 3 | 0 |
| | Corruption | 6 | 6 | 0 | 0 | 0 | 0 | 0 | 0 | 6 | 0 |
| | Illicit trade | 9 | 6 | 0 | 0 | 0 | 0 | 0 | 0 | 9 | 0 |
| | Sexual violence | 6 | 3 | 0 | 0 | 0 | 0 | 0 | 0 | 0 | 0 |
| Housing | Living in slums | 9 | 3 | 0 | 0 | 0 | 0 | 0 | 0 | 9 | 0 |
| Networks | P2P network | 0 | 0 | 0 | 0 | 0 | 0 | 0 | 0 | 0 | 0 |
| | Households with Internet | 0 | 0 | 0 | 0 | 0 | 0 | 0 | 0 | 0 | 0 |

Annex 4. Literature Review

The literature review **Environmental and Social Risks and Hotspots in the Mobile Phone Lifecycle** consists of a systematic literature review of scientific resources and a systematic literature of grey literature. This resulted in a database of 304 articles and reports. These resources were coded and resulted in an initial set of risks. While developing the risks catalogue and implementing the hotspots analysis, additional resources were identified in order to provide more recent data or to confirm initial findings. This Literature Review does not present a comprehensive review of all relevant literature. The final count for this report is as follows:

Scientific literature: 298 resources

Lifecycle assessments of mobile phones: 21

Grey literature: 88 resourcesFairphone: 52 resources

Scientific literature (peer-reviewed)

- Adesola, F. (2015). Congo DR and the Intrigues of Resource-Based Conflict. *African Research Review*, 9(1), 62–72. https://doi.org/10.4314/afrrev.v9i1.6
- Agnieszka, B., Tomasz, C., & Jerzy, W. (2014). Chemical properties and toxicity of soils contaminated by mining activity. *Ecotoxicology*, 23(7), 1234–1244. https://doi.org/10.1007/s10646-014-1266-y
- Agyapong, E. A., Besseah, M. A., & Fei-Baffoe, B. (2012). Effects of Small-Scale Gold Mining on Surface and Ground Water Quality in the Bogoso/Preastea Mining Area. *Journal of the Ghana Science Association*, 14(2), 11–19.
- Agyei, G. (2016). Internationalisation of Artisanal and Small Scale Mining in Ghana: Opportunities and Challenges. *Ghana Mining Journal*, 16(2), 20–27.
- Agyei-Mensah, S., & Oteng-Ababio, M. (2012). Perceptions of health and environmental impacts of e-waste management in Ghana. *International Journal of Environmental Health Research*, 22(6), 500–517. https://doi.org/10.1080/09603123.2012.667795
- Agyemang, I. (2010). Population dynamics and health hazards of small-scale mining activity in the Bolgatanga and Talensi-Nabdam districts of the upper east region of Ghana. *Indian Journal of Science and Technology*, *3*(10), 1113–1120.
- Ahluwalia, P., Setia, A., & Nema, A. K. (2013). Assessment of relative hazard potential of popular e-waste categories during landfilling. *Asian Journal of Water, Environment and Pollution*, *10*(3), 81–93.
- Akabzaa, T. M., Banoeng-Yakubo, B. K., & Seyire, J. S. (2007). Impact of mining activities on water resources in the vicinity of the Obuasi mine. *West African Journal of Applied Ecology*, 11(1). https://doi.org/10.4314/wajae.v11i1.45719
- Akormedi, M. K. (2012). Working Conditions of Electronic Waste Workers at Abgogbloshie, Accra. University of Ghana, Accra.
- Alabi, O. A., & Bakare, A. A. (2015). Perceived public health effects of occupational and residential exposure to electronic wastes in Lagos, Nigeria. *Zoologist (The)*, 13(0), 62–71.
- Alavi, N., Shirmardi, M., Babaei, A., Takdastan, A., & Bagheri, N. (2015). Waste electrical and electronic equipment (WEEE) estimation: A case study of Ahvaz City, Iran. *Journal of the Air and Waste Management Association*, 65(3), 298–305. https://doi.org/10.1080/10962247.2014.976297
- Alcántara-Concepción, V., Gavilán-García, A., & Gavilán-García, I. C. (2016). Environmental impacts at the end of life of computers and their management alternatives in México. *Journal of Cleaner Production*, 131, 615–628. https://doi.org/10.1016/j.jclepro.2016.04.125
- Amankwah-Amoah, J. (2016). Global business and emerging economies: Towards a new perspective on the effects of e-waste. *Technological Forecasting and Social Change*, 105, 20–26. https://doi.org/10.1016/j.techfore.2016.01.026
- Amedofu, G. K. (2002). Hearing-impairment among workers in a surface gold mining company in Ghana. *African Journal of Health Sciences*, *9*(1), 91–97. https://doi.org/10.4314/ajhs.v9i1.30759
- An, T., Huang, Y., Li, G., He, Z., Chen, J., & Zhang, C. (2014). Pollution profiles and health risk assessment of VOCs emitted during e-waste dismantling processes associated with different dismantling methods.

- Environment International, 73, 186–194. https://doi.org/10.1016/j.envint.2014.07.019
- Andarani, P., & Goto, N. (2014). Potential e-waste generated from households in Indonesia using material flow analysis. *Journal of Material Cycles and Waste Management*, 16(2), 306–320. https://doi.org/10.1007/s10163-013-0191-0
- Andrae, A. S. G., & Andersen, O. (2010). Life cycle assessments of consumer electronics Are they consistent? *International Journal of Life Cycle Assessment*, 15(8), 827–836. https://doi.org/10.1007/s11367-010-0206-1
- Andrae, A., Xia, M., Zhang, J., & Tang, X. (2016). Practical Eco-Design and Eco-Innovation of Consumer Electronics—the Case of Mobile Phones. *Challenges*, 7(1), 3. https://doi.org/10.3390/challe7010003
- Annamalai, J. (2015). Occupational health hazards related to informal recycling of E-waste in India: An overview. *Indian Journal of Occupational and Environmental Medicine*, 19(1), 61. https://doi.org/10.4103/0019-5278.157013
- Aquino, F. W. B., & Pereira-Filho, E. R. (2015). Analysis of the polymeric fractions of scrap from mobile phones using laser-induced breakdown spectroscopy: Chemometric applications for better data interpretation. *Talanta*, *134*, 65–73. https://doi.org/10.1016/j.talanta.2014.10.051
- Aremu, M. O., Atolaiye, B. O., & Labaran, L. (2010). Environmental implication of metal concentrations in soil, plant foods and pond in area around the Derelict Udege mines of Nasarawa State, Nigeria. *Bulletin of the Chemical Society of Ethiopia*, 24(3). https://doi.org/10.4314/bcse.v24i3.60666
- Asante, K. A., Agusa, T., Kubota, R., Subramanian, A., Ansa-Asare, O. D., Biney, C. A., & Tanabe, S. (2008). Evaluation of urinary arsenic as an indicator of exposure to residents of Tarkwa, Ghana. *West African Journal of Applied Ecology*, 12(1). https://doi.org/10.4314/wajae.v12i1.45751
- Asari, M., Fukui, K., & Sakai, S. -i. (2008). Life-cycle flow of mercury and recycling scenario of fluorescent lamps in Japan. *Science of the Total Environment*, 393(1), 1–10. https://doi.org/10.1016/j.scitotenv.2007.08.062
- Asiimwe, E. N., & Åke, G. (2012). E-Waste management in East African Community. In *Handbook of Research on E-Government in Emerging Economies: Adoption, E-Participation, and Legal Frameworks* (pp. 307–327). Retrieved from https://www.scopus.com/inward/record.uri?eid=2-s2.0-84900093174&partnerID=40&md5=5bc365052ccc3da38e2508f8dcac99ff
- Attua, E. M., Annan, S. T., & Nyame, F. (2014). Water quality analysis of rivers used as drinking sources in artisanal gold mining communities of the Akyem-Abuakwa area: A multivariate statistical approach. *Ghana Journal of Geography*, 6(1), 24 41.
- Ayres, C. J. (2012). The international trade in conflict minerals: coltan. *Critical Perspectives on International Business*, 8(2), 178–193. https://doi.org/10.1108/17422041211230730
- Babayemi, J. O., Osibanjo, O., & Weber, R. (2016). Material and substance flow analysis of mobile phones in Nigeria: a step for progressing e-waste management strategy. *Journal of Material Cycles and Waste Management*, 1–12. https://doi.org/10.1007/s10163-016-0472-5
- Baek, S.-O., Suvarapu, L. N., & Seo, Y.-K. (2015). Occurrence and Concentrations of Toxic VOCs in the Ambient Air of Gumi, an Electronics-Industrial City in Korea. Sensors, 15(8), 19102–19123. https://doi.org/10.3390/s150819102
- Bangs, C., Meskers, C., Van Kerckhoven, T., & Refining, U. P. M. (2016). Trends in electronic products—the canary in the urban mine? In *Electron. Goes Green Conf. Proc. 2016. There is no corresponding record for this reference.*
- Bates, O., Hazas, M., Friday, A., Morley, J., & Clear, A. K. (2014). Towards an holistic view of the energy and environmental impacts of domestic media and IT (pp. 1173–1182). Presented at the Conference on Human Factors in Computing Systems Proceedings. https://doi.org/10.1145/2556288.2556968
- Baxter, J., & Gram-Hanssen, I. (2016). Environmental message framing: Enhancing consumer recycling of mobile phones. *Resources, Conservation and Recycling*, 109, 96–101. https://doi.org/10.1016/j.resconrec.2016.02.012
- Bertuol, D. A., Bernardes, A. M., & Tenório, J. A. S. (2006). Spent NiMH batteries: Characterization and metal recovery through mechanical processing. *Journal of Power Sources*, *160*(2 SPEC. ISS.), 1465–1470. https://doi.org/10.1016/j.jpowsour.2006.02.091
- Bhuie, A. K., Ogunseitan, O. A., Saphores, J.-D. M., & Shapiro, A. A. (2004). Environmental and economic trade-offs in consumer electronic products recycling: A case study of cell phones and computers (pp. 74–79). Presented at the IEEE International Symposium on Electronics and the Environment. Retrieved from https://www.scopus.com/inward/record.uri?eid=2-s2.0-4444369642&partnerID=40&md5=8d7fb78f7a394ae07b4fd0c7aa4464bb
- Bi, X., Thomas, G. O., Jones, K. C., Qu, W., Sheng, G., Martin, F. L., & Fu, J. (2007). Exposure of Electronics Dismantling Workers to Polybrominated Diphenyl Ethers, Polychlorinated Biphenyls, and

- Organochlorine Pesticides in South China. *Environmental Science & Technology*, 41(16), 5647–5653. https://doi.org/10.1021/es070346a
- Bian, J., Bai, H., Li, W., Yin, J., & Xu, H. (2016). Comparative environmental life cycle assessment of waste mobile phone recycling in China. *Journal of Cleaner Production*, *131*, 209–218. https://doi.org/10.1016/j.jclepro.2016.05.047
- Bilgin, O. (2015). Evaluation of hydrogen energy production of mining waste waters and pools (pp. 557–561). Presented at the 2015 International Conference on Renewable Energy Research and Applications, ICRERA 2015. https://doi.org/10.1109/ICRERA.2015.7418475
- Bisschop, L. (2012). Is it all going to waste? Illegal transports of e-waste in a European trade hub. *Crime, Law and Social Change*, 58(3), 221–249. https://doi.org/10.1007/s10611-012-9383-0
- Bisschop, M. L. (2015). Governance of the Illegal Trade in E-Waste and Tropical Timber: Case Studies on Transnational Environmental Crime. Ashgate Publishing, Ltd.
- Boamponsem, L. K., Adam, J. I., Dampare, S. B., Owusu-Ansah, E., & Addae, G. (2010). Heavy metals level in streams of Tarkwa gold mining area of Ghana. *Journal of Chemical and Pharmaceutical Research*, 2(3). Retrieved from http://www.jocpr.com/abstract/heavy-metals-level-in-streams-of-tarkwa-gold-mining-area-of-ghana-7250.html
- Boks, C., Huisman, J., & Stevels, A. (2000). Combining economical and environmental considerations in cellular phone design (pp. 20–26). Presented at the IEEE International Symposium on Electronics and the Environment. Retrieved from https://www.scopus.com/inward/record.uri?eid=2-s2.0-0034450011&partnerID=40&md5=783712241bd2f44954875cfe532a5ea4
- Bollinger, L. A., Davis, C., Nikolić, I., & Dijkema, G. P. J. (2012). Modeling Metal Flow Systems: Agents vs. Equations. *Journal of Industrial Ecology*, 16(2), 176–190. https://doi.org/10.1111/j.1530-9290.2011.00413.x
- Böni, H., Schluep, M., & Widmer, R. (2015). Recycling of ICT Equipment in Industrialized and Developing Countries. In L. M. Hilty & B. Aebischer (Eds.), *ICT Innovations for Sustainability* (pp. 223–241).
 Springer International Publishing. Retrieved from http://link.springer.com/chapter/10.1007/978-3-319-09228-7
- Borthakur, A. (2016). Health and environmental hazards of electronic waste in India. *Journal of Environmental Health*, 78(8), 18.
- Borthakur, A., & Singh, P. (2017). Researches on informal E-waste recycling sector: It's time for a 'Lab to Land' approach. *Journal of Hazardous Materials*, 323, 730–732. https://doi.org/10.1016/j.jhazmat.2016.03.087
- Brannon, M., Graeter, P., Schwartz, D., & Santos, J. R. (2014). Reducing electronic waste through the development of an adaptable mobile device (pp. 57–62). IEEE. https://doi.org/10.1109/SIEDS.2014.6829871
- Breivik, K., Armitage, J. M., Wania, F., Sweetman, A. J., & Jones, K. C. (2016). Tracking the Global Distribution of Persistent Organic Pollutants Accounting for E-Waste Exports to Developing Regions. *Environmental Science & Technology*, 50(2), 798–805. https://doi.org/10.1021/acs.est.5b04226
- Ceballos, D. M., & Dong, Z. (2016). The formal electronic recycling industry: Challenges and opportunities in occupational and environmental health research. *Environment International*, 95, 157–166. https://doi.org/10.1016/j.envint.2016.07.010
- Ceballos, D. M., Gong, W., & Page, E. (2015). A Pilot Assessment of Occupational Health Hazards in the US Electronic Scrap Recycling Industry. *Journal of Occupational and Environmental Hygiene*, 12(7), 482–488. https://doi.org/10.1080/15459624.2015.1018516
- Chakraborty, P., Selvaraj, S., Nakamura, M., Prithiviraj, B., Ko, S., & Loganathan, B. G. (2016). E-Waste and Associated Environmental Contamination in the Asia/Pacific Region (Part 1): An Overview. In B. G. Loganathan, J. S. Khim, P. R. S. Kodavanti, & S. Masunaga (Eds.), *ACS Symposium Series* (Vol. 1243, pp. 127–138). Washington, DC: American Chemical Society. https://doi.org/10.1021/bk-2016-1243.ch006
- Chama, M. A., Amankwa, E. F., & Oteng-Ababio, M. (2014). Trace metal levels of the Odaw river sediments at the Agbogbloshie e-waste recycling site. *Journal of Science and Technology (Ghana)*, 34(1), 1–8. https://doi.org/10.4314/just.v34i1.1
- Chan, J., Pun, N., & Selden, M. (2013). The politics of global production: Apple, Foxconn and China's new working class. *New Technology, Work and Employment*, 28(2), 100–115. https://doi.org/10.1111/ntwe.12008
- Chan, Xing, G. H., Xu, Y., Liang, Y., Chen, L. X., Wu, S. C., ... Wong, M. H. (2007). Body Loadings and Health Risk Assessment of Polychlorinated Dibenzo-p-dioxins and Dibenzofurans at an Intensive Electronic Waste Recycling Site in China. *Environmental Science & Technology*, 41(22), 7668–7674.

- https://doi.org/10.1021/es071492j
- Charalampides, G., Vatalis, K., Karayannis, V., & Baklavaridis, A. (2016). Environmental Defects And Economic Impact On Global Market Of Rare Earth Metals. *IOP Conference Series: Materials Science and Engineering*, 161(1), 012069. https://doi.org/10.1088/1757-899X/161/1/012069
- Chein, H., Hsu, Y.-D., Aggarwal, S. G., Chen, T.-M., & Huang, C.-C. (2006). Evaluation of arsenical emission from semiconductor and opto-electronics facilities in Hsinchu, Taiwan. *Atmospheric Environment*, 40(10), 1901–1907. https://doi.org/10.1016/j.atmosenv.2005.09.050
- Chen, D., Bi, X., Zhao, J., Chen, L., Tan, J., Mai, B., ... Wong, M. (2009). Pollution characterization and diurnal variation of PBDEs in the atmosphere of an E-waste dismantling region. *Environmental Pollution*, 157(3), 1051–1057. https://doi.org/10.1016/j.envpol.2008.06.005
- Chen, J.-Y., & Slotnick, S. A. (2015). Supply chain disclosure and ethical sourcing. *International Journal of Production Economics*, 161, 17–30. https://doi.org/10.1016/j.ijpe.2014.11.001
- Chen, M., Ogunseitan, O. A., Wang, J., Chen, H., Wang, B., & Chen, S. (2016). Evolution of electronic waste toxicity: Trends in innovation and regulation. *Environment International*, 89–90, 147–154. https://doi.org/10.1016/j.envint.2016.01.022
- Chen, S. (2016). The Materialist Circuits and the Quest for Environmental Justice in ICT's Global Expansion. TripleC: Communication, Capitalism & Critique. Open Access Journal for a Global Sustainable Information Society, 14(1), 121–131.
- Chen, S.-W., Wang, P.-C., Hsin, P.-L., Oates, A., Sun, I.-W., & Liu, S.-I. (2011). Job stress models, depressive disorders and work performance of engineers in microelectronics industry. *International Archives of Occupational and Environmental Health*, 84(1), 91–103. https://doi.org/10.1007/s00420-010-0538-y
- Cifuentes, E., & Frumkin, H. (2007). Environmental injustice: case studies from the South. *Environmental Research Letters*, 2(4), 045034. https://doi.org/10.1088/1748-9326/2/4/045034
- Corpus, T. J., & Murao, S. (2010). Small-scale Gold Mining in the Ambalanga Catchment, Philippines: Its Control on Mercury Methylation in Stream Sediments. *ResearchGate*. Retrieved from https://www.researchgate.net/publication/267845131_Small-scale_Gold_Mining_in_the_Ambalanga_Catchment_Philippines_Its_Control_on_Mercury_Methylation in Stream Sediments
- Cramer, B. W. (2012). Man's need or man's greed: The human rights ramifications of green ICTs. *Telematics and Informatics*, 29(4), 337–347. https://doi.org/10.1016/j.tele.2011.11.003
- Cucchiella, F., D'Adamo, I., Lenny Koh, S. C., & Rosa, P. (2015). Recycling of WEEEs: An economic assessment of present and future e-waste streams. *Renewable and Sustainable Energy Reviews*, *51*, 263–272. https://doi.org/10.1016/j.rser.2015.06.010
- Cucchietti, F., Giacomello, L., Griffa, G., Vaccarone, P., Tecchio, P., Bolla, R., ... D'Agostino, L. (2011). Environmental benefits of a universal mobile charger and energy-aware survey on current products. Presented at the INTELEC, International Telecommunications Energy Conference (Proceedings). https://doi.org/10.1109/INTLEC.2011.6099888
- Dagbanja, D. N. (2012). Human Rights, Mineral Rights and Corporate Social Responsibility in Ghana: Legal and Policy Analyses. *Ghana Mining Journal*, 13(1), 67–76.
- Daum, K., Stoler, J., & Grant, R. J. (2017). Toward a More Sustainable Trajectory for E-Waste Policy: A Review of a Decade of E-Waste Research in Accra, Ghana. *International Journal of Environmental Research and Public Health*, 14(2). https://doi.org/10.3390/ijerph14020135
- De los Rios, I. C., & Charnley, F. J. S. (2016). Skills and capabilities for a sustainable and circular economy: The changing role of design. *Journal of Cleaner Production*. https://doi.org/10.1016/j.jclepro.2016.10.130
- Deetman, S., van Oers, L., van der Voet, E., & Tukker, A. (2017). Deriving European Tantalum Flows Using Trade and Production Statistics. *Journal of Industrial Ecology*, n/a-n/a. https://doi.org/10.1111/jiec.12533
- Demajorovic, J., Augusto, E. E. F., Souza, M. T. S. D., Demajorovic, J., Augusto, E. E. F., & Souza, M. T. S. D. (2016). Reverse Logistics of E-waste in Developing Countries: Challenges and prospects for the Brazilian model. *Ambiente & Camp; Sociedade*, 19(2), 117–136. https://doi.org/10.1590/1809-4422ASOC141545V1922016
- Deng, C., Zhang, C., Li, L., Li, Z., & Li, N. (2011). Mercury contamination and its potential health effects in a lead–zinc mining area in the karst region of Guangxi, China. *Applied Geochemistry*, 26(2), 154–159. https://doi.org/10.1016/j.apgeochem.2010.11.013
- Dervišević, I., Minić, D., Kamberović, Ž., Ćosović, V., & Ristić, M. (2013). Characterization of PCBs from computers and mobile phones, and the proposal of newly developed materials for substitution of gold, lead and arsenic. *Environmental Science and Pollution Research*, 20(6), 4278–4292.

- https://doi.org/10.1007/s11356-012-1448-1
- Dibal, H. U., Emoubome, E., Lekmang, I. C., & Mallo, S. J. (2016). Socio economic and environmental impact of artisanal mining in parts of Naraguta sheet 168, north central Nigeria. *Ethiopian Journal of Environmental Studies and Management*, 9(1), 852–864.
- Donkor, A. K., Nartey, V. K., Bonzongo, J. C., & Adotey, D. K. (2006). Artisanal mining of gold with mercury in Ghana. *West African Journal of Applied Ecology*, 9(1). https://doi.org/10.4314/wajae.v9i1.45666
- Doyon-Martin, J. (2015). Cybercrime in West Africa as a Result of Transboundary E-Waste. *Journal of Applied Security Research*, 10(2), 207–220. https://doi.org/10.1080/19361610.2015.1004511
- Drahokoupil, J., Andrijasevic, R., Sacchetto, D., & European Trade Union Institute. (2016). Flexible workforces and low profit margins: electronics assembly between Europe and China. Brussels: European Trade Union Institute.
- Duygan, M., & Meylan, G. (2015). Strategic management of WEEE in Switzerland Combining material flow analysis with structural analysis. *Resources, Conservation and Recycling*, 103, 98–109. https://doi.org/10.1016/j.resconrec.2015.06.005
- Edwards, D. P., Sloan, S., Weng, L., Dirks, P., Sayer, J., & Laurance, W. F. (2014). Mining and the African Environment. *Conservation Letters*, 7(3), 302–311. https://doi.org/10.1111/conl.12076
- Egyedi, T., & Muto, S. (2014). Standards for ICT: A green strategy in a grey sector. In *Modern Trends Surrounding Information Technology Standards and Standardization within Organizations* (pp. 125–139). Retrieved from https://www.scopus.com/inward/record.uri?eid=2-s2.0-84946811241&partnerID=40&md5=c51750a7c5e64934d42f43cd76dd29d3
- Ellen Macarthur Foundation. (2012). In depth Mobile Phones A Circular Economy Study. Retrieved 29 September 2017, from https://www.ellenmacarthurfoundation.org/circular-economy/interactive-diagram/in-depth-mobile-phones
- Emmenegger, M. F., Frischknecht, R., Stutz, M., Guggisberg, M., Witschi, R., & Otto, T. (2006). Life cycle assessment of the mobile communication system UMTS towards eco-efficient systems. *International Journal of Life Cycle Assessment*, 11(4), 265–276. https://doi.org/10.1065/lca2004.12.193
- Eneh, O. C., & Akah, P. A. (2012). Acute toxicity assessment of crude lead-extract from electronic waste materials in Nigeria. *African Journal of Biotechnology*, 11(88), 15430–15437.
- ETSI. (2015). Environmental Engineering (EE); Methodology for environmental Life Cycle Assessment (LCA) of Information and Communication Technology (ICT) goods, networks and services (No. ETSI ES 203 199 V1.3.1 (2015-02)) (p. 167). Sophia Antipolis, France: ETSI.
- Ewuim, S. C., Akunne, C. E., Abajue, M. C., NNwankwo, E., & Faniran, O. J. (2014). Challenges of E-Waste pollution to soil environments in Nigeria-A Review. *Animal Research International*, 11(2), 1976.
- Favre, D. (2011). Mobile phone-induced honeybee worker piping. *Apidologie*, 42(3), 270–279. https://doi.org/10.1007/s13592-011-0016-x
- Ferus-Comelo, A. (2008). Mission Impossible?: Raising Labor Standards in the ICT Sector. *Labor Studies Journal*, *33*(2), 141–162. https://doi.org/10.1177/0160449X07302480
- Fitzpatrick, C., Olivetti, E., Miller, T. R., Roth, R., & Kirchain, R. (2015). Conflict Minerals in the Compute Sector: Estimating Extent of Tin, Tantalum, Tungsten, and Gold Use in ICT Products. *Environmental Science & Technology*, 49(2), 974–981. https://doi.org/10.1021/es501193k
- Frey, S. D., Harrison, D. J., & Billett, E. H. (2006). Ecological footprint analysis applied to mobile phones. *Journal of Industrial Ecology*, 10(1–2), 199–216. https://doi.org/10.1162/108819806775545330
- Grant, R. J., & Oteng-Ababio, M. (2016). The Global Transformation of Materials and the Emergence of Informal Urban Mining in Accra, Ghana. *Africa Today*, 62(4), 2–20.
- Guo, X., & Yan, K. (2017). Estimation of obsolete cellular phones generation: A case study of China. *Science of The Total Environment*, *575*, 321–329. https://doi.org/10.1016/j.scitotenv.2016.10.054
- Ha, N. N., Agusa, T., Ramu, K., Tu, N. P. C., Murata, S., Bulbule, K. A., ... Tanabe, S. (2009). Contamination by trace elements at e-waste recycling sites in Bangalore, India. *Chemosphere*, 76(1), 9–15. https://doi.org/10.1016/j.chemosphere.2009.02.056
- Hagelüken, C. (2015). Closing the Loop for Rare Metals Used in Consumer Products: Opportunities and Challenges. In S. Hartard & W. Liebert (Eds.), *Competition and Conflicts on Resource Use* (pp. 103–119). Springer International Publishing. Retrieved from http://link.springer.com/chapter/10.1007/978-3-319-10954-1 8
- Hagelüken, C., & Corti, C. W. (2010). Recycling of gold from electronics: Cost-effective use through 'design for recycling'. *Gold Bulletin*, 43(3), 209–220.
- Haque, N., Hughes, A., Lim, S., & Vernon, C. (2014). Rare Earth Elements: Overview of Mining, Mineralogy, Uses, Sustainability and Environmental Impact. *Resources*, 3(4), 614–635. https://doi.org/10.3390/resources3040614

- Harada, & Miyamoto. (2003). Life cycle assessment of mobile communications networks. In *Environmentally Conscious Design and Inverse Manufacturing*, 2003. EcoDesign '03. 2003 3rd International Symposium on (pp. 694–697). USA: IEEE. https://doi.org/10.1109/ECODIM.2003.1322758
- Harivardhini, S., & Chakrabarti, A. (2015). E-waste dismantling: Profitable at the cost of occupational hazard? In 2015 IEEE Conference on Technologies for Sustainability (SusTech) (pp. 165–170). https://doi.org/10.1109/SusTech.2015.7314341
- Harvey, K. J. (1995). Environmental management in Nokia Mobile Phones. In (CONCEPT), International Conference on Clean Electronics Products and Technology, 1995 (pp. 148–150). https://doi.org/10.1049/cp:19951174
- Hassan, M. M., Nuhu, A. A., Sallau, M. S., Majiya, H. M., & Mohammed, A. K. (2015). Zamfara lead poisoning saga: Comparison of lead contamination level of water samples and lead poisoning in Bagega Artisanal gold mining district, Nigeria. *Journal of Chemical and Pharmaceutical Research*, 7(3), 7–12.
- Hayford, E. K., Amin, A., Osae, E. K., & Kutu, J. (2009). Impact of Gold Mining on Soil and some Staple Foods Collected from Selected mining communities in and around Tarkwa-Prestea Area. *West African Journal of Applied Ecology*, 14(1). https://doi.org/10.4314/wajae.v14i1.44708
- Heikkinen, M. V. J., & Nurminen, J. K. (2012). Measuring and modeling mobile phone charger energy consumption and environmental impact (pp. 3194–3198). Presented at the IEEE Wireless Communications and Networking Conference, WCNC. https://doi.org/10.1109/WCNC.2012.6214357
- Herat, S., & Agamuthu, P. (2012). E-waste: A problem or an opportunity? Review of issues, challenges and solutions in Asian countries. *Waste Management and Research*, 30(11), 1113–1129. https://doi.org/10.1177/0734242X12453378
- Hibbert, K., & Ogunseitan, O. A. (2014). Risks of toxic ash from artisanal mining of discarded cellphones. *Journal of Hazardous Materials*, 278, 1–7. https://doi.org/10.1016/j.jhazmat.2014.05.089
- Hidy, G. M., Alcorn, W., Clarke, R., Smith, D., & Thomas, V. (2011). Environmental Issues and Management Strategies for Waste Electronic and Electrical Equipment. *Journal of the Air & Waste Management Association*, 61(10), 990–995. https://doi.org/10.1080/10473289.2011.615267
- Hoffenson, S., Dagman, A., & Söderberg, R. (2015). Visual quality and sustainability considerations in tolerance optimization: A market-based approach. *International Journal of Production Economics*, *168*, 167–180. https://doi.org/10.1016/j.ijpe.2015.06.023
- Houston, L., & Jackson, S. J. (2016). Caring for the 'Next Billion' Mobile Handsets: Opening Proprietary Closures Through the Work of Repair. In *Proceedings of the Eighth International Conference on Information and Communication Technologies and Development* (p. 10:1–10:11). New York, NY, USA: ACM. https://doi.org/10.1145/2909609.2909658
- Huang, E. M., & Truong, K. N. (2008). Breaking the Disposable Technology Paradigm: Opportunities for Sustainable Interaction Design for Mobile Phones. In *Proceedings of the SIGCHI Conference on Human Factors in Computing Systems* (pp. 323–332). New York, NY, USA: ACM. https://doi.org/10.1145/1357054.1357110
- Huang, X., Ma, X., & Wu, F. (2010). Recycling investigation on household electrical appliances in China (Vol. 2, pp. 339–344). Presented at the Proceedings 2010 WASE International Conference on Information Engineering, ICIE 2010. https://doi.org/10.1109/ICIE.2010.176
- Hui, I. K., Li, C. P., & Lau, H. C. W. (2003). Hierarchical environmental impact evaluation of a process in printed circuit board manufacturing. *International Journal of Production Research*, 41(6), 1149–1165. https://doi.org/10.1080/0020754021000043679
- Huisman, J., Stevels, A., & Stobbe, I. (2002). Eco-efficiency considerations on the end-of-life of consumer electronic products (pp. 59–64). Presented at the IEEE International Symposium on Electronics and the Environment. Retrieved from https://www.scopus.com/inward/record.uri?eid=2-s2.0-0036072935&partnerID=40&md5=a3c48b8addcb066c92c57eca2ec5a2fb
- Igharo, G. O., Anetor, J. I., Osibanjo, O. O., Osadolor, H. B., & Dike, K. C. (2014). Toxic metal levels in Nigerian electronic waste workers indicate occupational metal toxicity associated with crude electronic waste management practices. *Biokemistri*, 26(4), 107–113.
- Janagam, D., & Jeyamani, M. (2011). E-waste-a Major Threat to Environment and Health. *Indian Journal of Science and Technology*, 4(3), 313–317. https://doi.org/10.17485/ijst/2011/v4i3/29990
- Jang, Y.-C., & Kim, M. (2010). Management of used & end-of-life mobile phones in Korea: A review. Resources Conservation and Recycling, 55(1), 11–19. https://doi.org/10.1016/j.resconrec.2010.07.003
- Jeong, M.-G., Suh, H.-W., & Morrison, J. R. (2010). A framework for stepwise life cycle assessment during product design with case-based reasoning (pp. 118–123). Presented at the 2010 IEEE International Conference on Automation Science and Engineering, CASE 2010. https://doi.org/10.1109/COASE.2010.5584670

- Johnson, J., Harper, E. M., Lifset, R., & Graedel, T. E. (2007). Dining at the periodic table: Metals concentrations as they relate to recycling. *Environmental Science and Technology*, 41(5), 1759–1765. https://doi.org/10.1021/es060736h
- Joseph, S., Namboodiri, V., & Dev, V. C. (2014). Toward environmentally sustainable mobile computing through an economic framework. *IEEE Transactions on Emerging Topics in Computing*, 2(2), 212–224. https://doi.org/10.1109/TETC.2013.2296521
- Josephs, H. K. (2014). Production Chains and Workplace Law Violations: The Case of Apple and Foxconn. Retrieved from http://papers.ssrn.com/abstract=2324323
- Julander, A., Westberg, H., Engwall, M., & van Bavel, B. (2005). Distribution of brominated flame retardants in different dust fractions in air from an electronics recycling facility. *Science of The Total Environment*, 350(1–3), 151–160. https://doi.org/10.1016/j.scitotenv.2005.01.015
- Jung, Y. H., Chang, T.-H., Zhang, H., Yao, C., Zheng, Q., Yang, V. W., ... Ma, Z. (2015). High-performance green flexible electronics based on biodegradable cellulose nanofibril paper. *Nature Communications*, 6. https://doi.org/10.1038/ncomms8170
- Kang, D. H. P., Chen, M., & Ogunseitan, O. A. (2013). Potential environmental and human health impacts of rechargeable lithium batteries in electronic waste. *Environmental Science and Technology*, 47(10), 5495–5503. https://doi.org/10.1021/es400614y
- Karásek, P., Hohnová, B., Planeta, J., Šťavíková, L., & Roth, M. (2013). Solubilities of selected organic electronic materials in pressurized hot water and estimations of aqueous solubilities at 298.15K. *Chemosphere*, 90(6), 2035–2040. https://doi.org/10.1016/j.chemosphere.2012.10.085
- Kasebele, M., & Mwegoha, W. J. S. (2013). Atmospheric pollution from the major mobile telecommunication companies in Tanzania. *Journal of Applied Sciences and Environmental Management*, 17(2), 203–223.
- Kasper, A. C., Bernardes, A. M., & Veit, H. M. (2011). Characterization and recovery of polymers from mobile phone scrap. *Waste Management and Research*, 29(7), 714–726. https://doi.org/10.1177/0734242X10391528
- Kaushal, R. K., & Nema, A. K. (2012). An analysis of preferences for hazardous substances free products: Manufacturing, use and end of life of mobile phones. *Waste Management and Research*, 30(11), 1169–1177. https://doi.org/10.1177/0734242X12454697
- Kent, M. S., Corbett, M. L., & Glavin, M. (2007). Characterization and analysis of airborne metal exposures among workers recycling cellular phones. In *Proceedings of the 2007 IEEE International Symposium on Electronics and the Environment* (pp. 112–116). IEEE. Retrieved from http://ieeexplore.ieee.org/xpls/abs_all.jsp?arnumber=4222866
- Kilian, P. H., Schiller, D., & Kraas, F. (2015). Workplace quality and labour turnover in the electronics industry of the Pearl River Delta, China. *Zeitschrift Für Wirtschaftsgeographie*, *56*(1–2), 58–79. https://doi.org/10.1515/zfw.2012.0005
- Kim, E.-A., & Kang, S.-K. (2010). Occupational Neurological Disorders in Korea. *Journal of Korean Medical Science*, 25(Suppl), S26–S35. https://doi.org/10.3346/jkms.2010.25.S.S26
- Kim, I., Kim, M.-H., & Lim, S. (2015). Reproductive Hazards Still Persist in the Microelectronics Industry: Increased Risk of Spontaneous Abortion and Menstrual Aberration among Female Workers in the Microelectronics Industry in South Korea. *PLOS ONE*, *10*(5), e0123679. https://doi.org/10.1371/journal.pone.0123679
- Kim, M.-H., Kim, H., & Paek, D. (2014). The health impacts of semiconductor production: an epidemiologic review. *International Journal of Occupational and Environmental Health*, 20(2), 95–114. https://doi.org/10.1179/2049396713Y.0000000050
- Kim, S., & Chung, S. (2016). Explaining organizational responsiveness to emerging regulatory pressure: the case of illegal overtime in China. *The International Journal of Human Resource Management*, 27(18), 2097–2118. https://doi.org/10.1080/09585192.2016.1164218
- Kirby, P. W., & Lora-Wainwright, A. (2015). Exporting harm, scavenging value: transnational circuits of e-waste between Japan, China and beyond. *Area*, 47(1), 40–47. https://doi.org/10.1111/area.12169
- Kitajima, T., Sawanishi, H., Taguchi, M., Torihara, K., Honma, O., & Mishima, N. (2015). A proposal on a resource efficiency index for EEE (Vol. 26, pp. 607–611). Presented at the Procedia CIRP. https://doi.org/10.1016/j.procir.2014.07.181
- Koh, D., Lee, H. S., Chia, H. P., & Phoon, W. H. (1994). Skin disorders among hand solderers in the electronics industry. *Occupational Medicine*, 44(1), 24–28. https://doi.org/10.1093/occmed/44.1.24
- Kotsadam, A., & Tolonen, A. (2016). African Mining, Gender, and Local Employment. *World Development*, 83, 325–339. https://doi.org/10.1016/j.worlddev.2016.01.007
- Lacerda, L. D., & Marins, R. V. (1997). Anthropogenic mercury emissions to the atmosphere in Brazil: The impact of gold mining. *Journal of Geochemical Exploration*, 58(2–3), 223–229.

- https://doi.org/10.1016/S0375-6742(96)00068-4
- LaDou, J. (2006). Printed circuit board industry. *International Journal of Hygiene and Environmental Health*, 209(3), 211–219. https://doi.org/10.1016/j.ijheh.2006.02.001
- Ladou, J., & Lovegrove, S. (2008). Export of electronics equipment waste. *International Journal of Occupational and Environmental Health*, 14(1), 1–10.
- Laurenti, R., Sinha, R., Singh, J., & Frostell, B. (2016). Towards Addressing Unintended Environmental Consequences: A Planning Framework. *Sustainable Development*, 24(1), 1–17. https://doi.org/10.1002/sd.1601
- LeBel, S. (2016). Fast Machines, Slow Violence: ICTs, Planned Obsolescence, and E-waste. *Globalizations*, *13*(3), 300–309. https://doi.org/10.1080/14747731.2015.1056492
- Lee, J. H., Sohn, E. K., Ahn, J. S., Ahn, K., Kim, K. S., Lee, J. H., ... Yu, I. J. (2013). Exposure assessment of workers in printed electronics workplace. *Inhalation Toxicology*, 25(8), 426–434. https://doi.org/10.3109/08958378.2013.800617
- Lee, J., Kim, I., Kwon, E., & Hur, T. (2003). Comparison of simplified LCA and matrix methods in identifying the environmental aspects of products. New York: Ieee.
- Lee, M., & Waitzkin, H. (2012). A heroic struggle to understand the risk of cancers among workers in the electronics industry: the case of Samsung. *International Journal of Occupational and Environmental Health*, 18(2), 89–91. https://doi.org/10.1179/1077352512Z.00000000022
- Lee, N. R., Lee, S. S., Kim, K. I., Hong, S. J., & Hong, T. W. (2012). Materials Life Cycle Assessment of Chemical Strengthening Glass Used for Touch Screen Panel. In *Materials Science Forum* (Vol. 724, pp. 7–11). Trans Tech Publ. Retrieved from http://www.scientific.net/MSF.724.7
- Legarth, J. B., Salter, I., & Willum, O. (2003). Repair or buy a new one? The environmental consequences for electronics (pp. 209–213). Presented at the IEEE International Symposium on Electronics and the Environment. Retrieved from https://www.scopus.com/inward/record.uri?eid=2-s2.0-0038351791&partnerID=40&md5=b04e1e82f62be8491c1898b9c738ac91
- Lepawsky, J., & Connolly, C. (2016). A crack in the facade? Situating Singapore in global flows of electronic waste: A crack in the facade. *Singapore Journal of Tropical Geography*, 37(2), 158–175. https://doi.org/10.1111/sjtg.12149
- Leyssens, L., Vinck, B., Van Der Straeten, C., Wuyts, F., & Maes, L. (2017). Cobalt toxicity in humans—A review of the potential sources and systemic health effects. *Toxicology*, 387(Supplement C), 43–56. https://doi.org/10.1016/j.tox.2017.05.015
- Li, B., Yang, J., Lu, B., & Song, X. (2015). Estimation of retired mobile phones generation in China: A comparative study on methodology. *Waste Management*, *35*, 247–254. https://doi.org/10.1016/j.wasman.2014.09.008
- Li, Y., Xu, X., Liu, J., Wu, K., Gu, C., Shao, G., ... Huo, X. (2008). The hazard of chromium exposure to neonates in Guiyu of China. *Science of The Total Environment*, 403(1–3), 99–104. https://doi.org/10.1016/j.scitotenv.2008.05.033
- Lim, S.-R., & Schoenung, J. M. (2010). Toxicity potentials from waste cellular phones, and a waste management policy integrating consumer, corporate, and government responsibilities. *Waste Management*, 30(8–9), 1653–1660. https://doi.org/10.1016/j.wasman.2010.04.005
- Lin, A. Y.-C., Panchangam, S. C., & Lo, C.-C. (2009). The impact of semiconductor, electronics and optoelectronic industries on downstream perfluorinated chemical contamination in Taiwanese rivers. *Environmental Pollution*, *157*(4), 1365–1372. https://doi.org/10.1016/j.envpol.2008.11.033
- Lin, T., Lin, Y., & Tseng, W. (2016). Manufacturing Suicide: The Politics of a World Factory. *Chinese Sociological Review*, 48(1), 1–32. https://doi.org/10.1080/21620555.2015.1062346
- Lin, Y.-C., & Chen, P.-C. (2015). Persistent Rotating Shift Work Exposure Is a Tough Second Hit Contributing to Abnormal Liver Function Among On-Site Workers Having Sonographic Fatty Liver. *Asia Pacific Journal of Public Health*, 27(2), NP1765-NP1774. https://doi.org/10.1177/1010539512469248
- Lincoln, J. D., Ogunseitan, O. A., Shapiro, A. A., & Saphores, J.-D. M. (2007). Leaching assessments of hazardous materials in cellular telephones. *Environmental Science & Technology*, 41(7), 2572–2578. https://doi.org/10.1021/es0610479
- Lindholm, M. E. (2003). Toward environmentally conscious product design a comprehensive DfE implementation in new generation cellular phones. In 2003 Ieee International Symposium on Electronics & the Environment, Conference Record (pp. 251–254). New York: Ieee.
- Liu, J., Xu, X., Wu, K., Piao, Z., Huang, J., Guo, Y., ... Huo, X. (2011). Association between lead exposure from electronic waste recycling and child temperament alterations. *NeuroToxicology*, *32*(4), 458–464. https://doi.org/10.1016/j.neuro.2011.03.012
- Liu, T., Mahdi, M., & Yao, L. (2017). Life Cycle Assessment of Waste Mobile Phone Recycling-A Case Study

- in China. In *Proceedings of the Eleventh International Conference on Management Science and Engineering Management* (pp. 1351–1360). Springer, Cham. https://doi.org/10.1007/978-3-319-59280-0 113
- Lord, C., Hazas, M., Clear, A. K., Bates, O., Whittam, R., Morley, J., & Friday, A. (2015). Demand in My Pocket: Mobile Devices and the Data Connectivity Marshalled in Support of Everyday Practice. In *Proceedings of the 33rd Annual ACM Conference on Human Factors in Computing Systems* (pp. 2729–2738). New York, NY, USA: ACM. https://doi.org/10.1145/2702123.2702162
- Lubritto, C., Petraglia, A., Vetromile, C., Curcuruto, S., Logorelli, M., Marsico, G., & D'Onofrio, A. (2011). Energy and environmental aspects of mobile communication systems. *Energy*, *36*(2), 1109–1114. https://doi.org/10.1016/j.energy.2010.11.039
- Lund, B. R. (2016). Issues with E-Waste: Applying the Tenets of the New Environmental Governance. *Journal of Applied Security Research*, 11(3), 362–384. https://doi.org/10.1080/19361610.2016.1178556
- Mangset, W. E., & Sheyin, A. T. (2009). Measurement of radionuclides in processed mine tailings in Jos, Plateau State. *Bayero Journal of Pure and Applied Sciences*, 2(2), 56–60. https://doi.org/10.4314/bajopas.v2i2.63765
- Manivannan, S. velmurugan. (2016). Environmental and health aspects of mobile phone production and use: Suggestions for innovation and policy. *Environmental Innovation and Societal Transitions*, 21, 69–79. https://doi.org/10.1016/j.eist.2016.04.002
- Maragkos, K. G., Hahladakis, J. N., & Gidarakos, E. (2013). Qualitative and quantitative determination of heavy metals in waste cellular phones. *Waste Management*, *33*(9), 1882–1889. https://doi.org/10.1016/j.wasman.2013.05.016
- Mayo, R. N., & Ranganathan, P. (2003). Energy Consumption in Mobile Devices: Why Future Systems Need Requirements–Aware Energy Scale-Down. In *Power-Aware Computer Systems* (pp. 26–40). Springer, Berlin, Heidelberg. https://doi.org/10.1007/978-3-540-28641-7 3
- Mejame, P. P. M., Kim, Y. M., Lee, D. S., & Lim, S.-R. (2016). Effect of technology development on potential environmental impacts from heavy metals in waste smartphones. *Journal of Material Cycles and Waste Management*, 1–10. https://doi.org/10.1007/s10163-016-0548-2
- Michael, C., & Sugumar, R. W. (2013). Studies on Leaching of Heavy Metals from E waste. *Oriental Journal of Chemistry*, 29(3), 1149–1154.
- Moberg, Å., Borggren, C., Ambell, C., Finnveden, G., Guldbrandsson, F., Bondesson, A., ... Bergmark, P. (2014). Simplifying a life cycle assessment of a mobile phone. *International Journal of Life Cycle Assessment*, 19(5), 979–993. https://doi.org/10.1007/s11367-014-0721-6
- Moltó, J., Egea, S., Conesa, J. A., & Font, R. (2011). Thermal decomposition of electronic wastes: Mobile phone case and other parts. *Waste Management*, *31*(12), 2546–2552. https://doi.org/10.1016/j.wasman.2011.07.028
- Monteiro, M. R., Moreira, D. G. G., Chinelatto, M. A., Nascente, P. A. P., & Alcântara, N. G. (2007). Characterization and recycling of polymeric components present in cell phones. *Journal of Polymers and the Environment*, 15(3), 195–199. https://doi.org/10.1007/s10924-007-0060-9
- Moraes, V. T., Espinosa, D. C. R., & Tenório, J. A. S. (2011). WEEE: Obsolete mobile phones characterization aiming at recycling (pp. 89–94). Presented at the TMS Annual Meeting. Retrieved from https://www.scopus.com/inward/record.uri?eid=2-s2.0-79960631766&partnerID=40&md5=d16dd79d58bc1c79878a08d72833bb01
- Moran, D., McBain, D., Kanemoto, K., Lenzen, M., & Geschke, A. (2014). Global Supply Chains of Coltan. *Journal of Industrial Ecology*, n/a-n/a. https://doi.org/10.1111/jiec.12206
- Nersesyan, A., Fenech, M., Bolognesi, C., Mišík, M., Setayesh, T., Wultsch, G., ... Knasmüller, S. (2016). Use of the lymphocyte cytokinesis-block micronucleus assay in occupational biomonitoring of genome damage caused by in vivo exposure to chemical genotoxins: Past, present and future. Retrieved from https://www.scopus.com/inward/record.uri?eid=2-s2.0-84973505614&partnerID=40&md5=cfad6d3d27d57b62d7a7ba607cc41540
- Njoh, A. J., & Ayuk-Etang, E. N. M. (2012). Combating Forced Labour and Human Trafficking in Africa: The Role of Endogenous and Exogenous Forces. *African Review of Economics and Finance*, 4(1), 30–52.
- Nnorom, I. C., Ohakwe, J., & Osibanjo, O. (2009). Survey of willingness of residents to participate in electronic waste recycling in Nigeria A case study of mobile phone recycling. *Journal of Cleaner Production*, 17(18), 1629–1637. https://doi.org/10.1016/j.jclepro.2009.08.009
- Nnorom, I. C., & Osibanjo, O. (2009). Toxicity characterization of waste mobile phone plastics. *Journal of Hazardous Materials*, 161(1), 183–188. https://doi.org/10.1016/j.jhazmat.2008.03.067
- Nnorom, I. C., & Osibanjo, O. (2011). Determination of metals in printed wiring boards of waste mobile phones. Toxicological and Environmental Chemistry, 93(8), 1557–1571.

- https://doi.org/10.1080/02772248.2011.593519
- Nuhu, A. A., Sallau, M. S., & Majiya, M. H. (2014). Heavy Metal Pollution: The Environmental Impact of Artisanal Gold Mining on Bagega Village of Zamfara State, Nigeria. *ResearchGate*, 5(6), 306–313.
- Offenhuber, D., Wolf, M. I., & Ratti, C. (2013). Trash track Active location sensing for evaluating e-waste transportation. *Waste Management and Research*, 31(2), 150–159. https://doi.org/10.1177/0734242X12469822
- Ogunseitan, O. A., Schoenung, J. M., Saphores, J.-D. M., & Shapiro, A. A. (2009). The electronics revolution: From e-wonderland to e-wasteland. *Science*, *326*(5953), 670–671. https://doi.org/10.1126/science.1176929
- Oiva, L., Oppermann, W., Middendorf, A., & Stobbe, I. (2001). Environmental impacts of a mobile phone. *ComTec*, 79(6), 22–25.
- Olayide, P. B., Olawoye, J. E., & Olayide, O. E. (2013). Gender Dimensions of Rural Livelihoods in Artisanal and Small-scale Mining in Itesiwaju Local Government Area of Oyo State, Nigeria. *African Journal of Sustainable Development*, 3(1), 72–87.
- Ongondo, F. O., & Williams, I. D. (2011). Greening academia: Use and disposal of mobile phones among university students. *Waste Management*, *31*(7), 1617–1634. https://doi.org/10.1016/j.wasman.2011.01.031
- Orlins, S., & Guan, D. (2016). China's toxic informal e-waste recycling: local approaches to a global environmental problem. *Journal of Cleaner Production*, 114, 71–80. https://doi.org/10.1016/j.jclepro.2015.05.090
- Osibanjo, O., & Nnorom, I. C. (2008). Material flows of mobile phones and accessories in Nigeria: Environmental implications and sound end-of-life management options. *Environmental Impact Assessment Review*, 28(2–3), 198–213. https://doi.org/10.1016/j.eiar.2007.06.002
- Oteng-Ababio, M. (2012). When necessity begets ingenuity: e-waste scavenging as a livelihood strategy in Accra, Ghana. *African Studies Quarterly*, 13(1/2), 1.
- Oteng-Ababio, M. (2017). An Overview of Waste Electrical and Electronic Recycling activities at Accra, Ghana (p. 39). Accra: University of Ghana.
- Oteng-Ababio, M. M., & Amankwaa, E. F. (2014). The e-waste conundrum: Balancing evidence from the North and on-the-ground developing countries' realities for improved management. *African Review of Economics and Finance*, 6(1), 181–204.
- Oteng-Ababio, M., Owusu, G., & Chama, M. (2016). Intelligent enterprise: wasting, valuing and re-valuing waste electrical and electronic equipment. *The Geographical Journal*, 182(3), 265–275. https://doi.org/10.1111/geoj.12140
- Ousman, W. Z. (2015). Environmental impact assessment of waste electronic and electric equipment (WEEE) management practices in developing countries through leaching tests. *African Journal of Environmental Science and Technology*, *9*(8), 671–681. https://doi.org/10.5897/AJEST2015.1859
- Paiano, A., Lagioia, G., & Cataldo, A. (2013). A critical analysis of the sustainability of mobile phone use. Resources, Conservation and Recycling, 73, 162–171. https://doi.org/10.1016/j.resconrec.2013.02.008
- Palmieri, R., Bonifazi, G., & Serranti, S. (2014). Recycling-oriented characterization of plastic frames and printed circuit boards from mobile phones by electronic and chemical imaging. *Waste Management*, 34(11), 2120–2130. https://doi.org/10.1016/j.wasman.2014.06.003
- Perkins, D. N., Brune Drisse, M.-N., Nxele, T., & Sly, P. D. (2014). E-Waste: A Global Hazard. *Annals of Global Health*, 80(4), 286–295. https://doi.org/10.1016/j.aogh.2014.10.001
- Polák, M., & Drápalová, L. (2012). Estimation of end of life mobile phones generation: The case study of the Czech Republic. *Waste Management*, 32(8), 1583–1591. https://doi.org/10.1016/j.wasman.2012.03.028
- Prasad, P. J. (2012). Information communication technology (ICT) Its waste and consequences. *International Journal of Environmental Technology and Management*, 15(3–6), 363–376. https://doi.org/10.1504/IJETM.2012.049234
- Premalatha, M., Abbasi, T., & Abbasi, S. A. (2014). The Generation, Impact, and Management of E-Waste: State of the Art. *Critical Reviews in Environmental Science and Technology*, 44(14), 1577–1678. https://doi.org/10.1080/10643389.2013.782171
- Prendergast, J., & Lezhnev, S. (2009). From mine to mobile phone. *The Conflict Minerals Supply Chain (De La Mine Au Mobilophone. La Chaîne d'approvisionnement Des Minerais Du Conflit)*. Retrieved from http://www.commerceresources.com/i/pdf/Mine_To_Mobile.pdf
- Quariguasi-Frota-Neto, J., & Bloemhof, J. (2012). An analysis of the eco-efficiency of remanufactured personal computers and mobile phones. *Production and Operations Management*, 21(1), 101–114. https://doi.org/10.1111/j.1937-5956.2011.01234.x
- Rajasekaran, D. (2007). Environmental pollution by gold mining-A case study of Robertsonpet (KGF) urban

- agglomeration, Karnataka. NATURE ENVIRONMENT AND POLLUTION TECHNOLOGY, 6(4), 589.
- Raj-Reichert, G. (2013). Safeguarding labour in distant factories: Health and safety governance in an electronics global production network. *Geoforum*, 44, 23–31. https://doi.org/10.1016/j.geoforum.2012.05.007
- Recknagel, S., Radant, H., & Kohlmeyer, R. (2014). Survey of mercury, cadmium and lead content of household batteries. *Waste Management*, 34(1), 156–161. https://doi.org/10.1016/j.wasman.2013.09.024
- Ren, M., Peng, P. A., Chen, D. Y., Chen, P., & Zhou, L. (2009). PBDD/Fs in Surface Sediments from the East River, China. *Bulletin of Environmental Contamination and Toxicology*, 83(3), 440–443. https://doi.org/10.1007/s00128-009-9761-1
- Rice, A., & Hay, S. (2010). Measuring mobile phone energy consumption for 802.11 wireless networking. *Pervasive and Mobile Computing*, 6(6), 593–606. https://doi.org/10.1016/j.pmcj.2010.07.005
- Robinson, B. H. (2009). E-waste: An assessment of global production and environmental impacts. *Science of the Total Environment*, 408(2), 183–191. https://doi.org/10.1016/j.scitotenv.2009.09.044
- Sääksjärvi, M., Hellén, K., & Tuunanen, T. (2014). Design features impacting mobile phone upgrading frequency. *JITTA: Journal of Information Technology Theory and Application*, 15(1), 33.
- Sandoval, M. (2013). Foxconned labour as the dark side of the information age: Working conditions at Apple's contract manufacturers in China. *TripleC*, 11(2), 318–347.
- Santos, E., & Ferrao, P. (2005). DfR and DfD applied to electrical and electronic equipments resulting environmental life cycle performance A case study for Portugal. In R. Yamamoto, Y. Furukawa, H. Hoshibu, P. Eagan, H. Griese, Y. Umeda, & K. Aoyama (Eds.). Los Alamitos: Ieee Computer Soc.
- Sarath, P., Bonda, S., Mohanty, S., & Nayak, S. K. (2015). Mobile phone waste management and recycling: Views and trends. *Waste Management*, 46, 536–545. https://doi.org/10.1016/j.wasman.2015.09.013
- Savvilotidou, V., Hahladakis, J. N., & Gidarakos, E. (2014). Determination of toxic metals in discarded Liquid Crystal Displays (LCDs). *Resources, Conservation and Recycling*, 92, 108–115. https://doi.org/10.1016/j.resconrec.2014.09.002
- Sawanishi, H., Torihara, K., & Mishima, N. (2015). A study on disassemblability and feasibility of component reuse of mobile phones (Vol. 26, pp. 740–745). Presented at the Procedia CIRP. https://doi.org/10.1016/j.procir.2014.07.090
- Scharnhorst, W., Althaus, H.-J., Classen, M., Jolliet, O., & Hilty, L. M. (2005). The end of life treatment of second generation mobile phone networks: Strategies to reduce the environmental impact. *Environmental Impact Assessment Review*, 25(5 SPEC. ISS.), 540–566. https://doi.org/10.1016/j.eiar.2005.04.005
- Scharnhorst, W., Althaus, H.-J., Hilty, L. M., & Jolliet, O. (2006). Environmental assessment of end-of-life treatment options for a GSM 900 antenna rack. *International Journal of Life Cycle Assessment*, 11(6), 425–436. https://doi.org/10.1065/lca2005.08.216
- Scharnhorst, W., Hilty, L. M., & Jolliet, O. (2006). Life cycle assessment of second generation (2G) and third generation (3G) mobile phone networks. *Environment International*, 32(5), 656–675. https://doi.org/10.1016/j.envint.2006.03.001
- Scharnhorst, W., Ludwig, C., Wochele, J., & Jolliet, O. (2007). Heavy metal partitioning from electronic scrap during thermal End-of-Life treatment. *Science of the Total Environment*, *373*(2–3), 576–584. https://doi.org/10.1016/j.scitotenv.2006.11.023
- Scott, A. (2014). Innovations in mobile phone recycling: biomining to dissolving circuit boards. Retrieved 30 May 2015, from http://www.theguardian.com/sustainable-business/2014/sep/30/innovations-mobile-phone-recycling-biomining-dissolving-circuit-boards
- Scruggs, C. E., Nimpuno, N., & Moore, R. B. B. (2016). Improving information flow on chemicals in electronic products and E-waste to minimize negative consequences for health and the environment. *Resources*, *Conservation and Recycling*, 113, 149–164. https://doi.org/10.1016/j.resconrec.2016.06.009
- Senthil, M. V., & Sakthi, M. V. (2015). The sustainable interventions for mobile phone's hazards. *Journal of Internet Banking and Commerce*, 20(2). https://doi.org/10.4172/1204-5357.1000109
- Shiao, J. S.-C., Sheu, H.-M., Chen, C.-J., Tsai, P.-J., & Guo, Y. L. (2004). Prevalence and risk factors of occupational hand dermatoses in electronics workers. *Toxicology and Industrial Health*, 20(1–5), 1–7. https://doi.org/10.1191/0748233704th193oa
- Silveira, G. T. R., & Chang, S.-Y. (2010). Cell phone recycling experiences in the United States and potential recycling options in Brazil. *Waste Management*, 30(11), 2278–2291. https://doi.org/10.1016/j.wasman.2010.05.011
- Sinha, R., Laurenti, R., Singh, J., Malmström, M. E., & Frostell, B. (2016). Identifying ways of closing the metal flow loop in the global mobile phone product system: A system dynamics modeling approach. *Resources, Conservation and Recycling*, 113, 65–76. https://doi.org/10.1016/j.resconrec.2016.05.010
- Smil, V. (2016, April 26). Your Phone Costs Energy—Even Before You Turn It On. Retrieved 1 September

- 2017, from http://spectrum.ieee.org/energy/environment/your-phone-costs-energyeven-before-you-turn-it-on
- Smith, E. K., Cazier, J. A., Fox, J., & Kitunda, J. M. (2012). The effect of child labour in Africa on consumers of the cell phone industry. *International Journal of Information Systems and Change Management*, 6(2), 147. https://doi.org/10.1504/IJISCM.2012.051159
- Sobri, S., & Ali, A. H. M. (2011). Chemical Characterisation of Printed Circuit Board Wastewater. *IOP Conference Series: Materials Science and Engineering*, 17(1), 012021. https://doi.org/10.1088/1757-899X/17/1/012021
- Son, K.-B., Lee, D. S., & Lim, S.-R. (2016). Effect of technology convergence for tablet PC on potential environmental impacts from heavy metals. *International Journal of Sustainable Development and World Ecology*, 23(2), 154–162. https://doi.org/10.1080/13504509.2015.1106613
- Soo, V. K., & Doolan, M. (2014). Recycling mobile phone impact on life cycle assessment (Vol. 15, pp. 263–271). Presented at the Procedia CIRP. https://doi.org/10.1016/j.procir.2014.06.005
- Spagnuolo, A., Petraglia, A., Vetromile, C., Formosi, R., & Lubritto, C. (2015). Monitoring and optimization of energy consumption of base transceiver stations. *Energy*, *81*, 286–293. https://doi.org/10.1016/j.energy.2014.12.040
- Squadrone, S., Burioli, E., Monaco, G., Koya, M. K., Prearo, M., Gennero, S., ... Abete, M. C. (2016). Human exposure to metals due to consumption of fish from an artificial lake basin close to an active mining area in Katanga (D.R. Congo). *Science of The Total Environment*, *568*, 679–684. https://doi.org/10.1016/j.scitotenv.2016.02.167
- Starostka-Patyk, M., & Nitkiewicz, T. (2014). LCA approach to management of defective products in reverse logistics channels (pp. 216–221). Presented at the 2014 International Conference on Advanced Logistics and Transport, ICALT 2014. https://doi.org/10.1109/ICAdLT.2014.6866315
- Stefansdotter, A., Steen-Knudsen, J., Flack, M., & Hansen, P. G. (2016). *Nudging for sustainable consumption of electronics*. Nordic Council of Ministers. Retrieved from http://urn.kb.se/resolve?urn=urn:nbn:se:norden:org:diva-4491
- Stewart, E. S., & Lemieux, P. M. (2003). Emissions from the incineration of electronics industry waste. In *IEEE International Symposium on Electronics and the Environment, 2003.* (pp. 271–275). https://doi.org/10.1109/ISEE.2003.1208088
- Stutz, M., Emmenegger, M. F., Frischknecht, R., Guggisberg, M., Witschi, R., & Otto, T. (2003). Life cycle assessment of the mobile communication system UMTS: Towards eco-efficient systems (pp. 141–146). Presented at the IEEE International Symposium on Electronics and the Environment. Retrieved from https://www.scopus.com/inward/record.uri?eid=2-s2.0-0038013668&partnerID=40&md5=a5f18f693bb575593878546a3f7dcec9
- Subramanian, K., & Yung, W. K. C. (2016). Review of life cycle assessment on consumer electronic products: Developments and the way ahead. *Critical Reviews in Environmental Science and Technology*, 46(18), 1441–1497. https://doi.org/10.1080/10643389.2016.1245550
- Suckling, J., & Lee, J. (2015). Redefining scope: the true environmental impact of smartphones? *International Journal of Life Cycle Assessment*, 20(8), 1181–1196. https://doi.org/10.1007/s11367-015-0909-4
- Sugiyama, K., Honma, O., & Mishima, N. (2016). Quantitative Analysis of Material Flow of Used Mobile Phones in Japan (Vol. 40, pp. 79–84). Presented at the Procedia CIRP. https://doi.org/10.1016/j.procir.2016.01.060
- Swenson, J. J., Carter, C. E., Domec, J.-C., & Delgado, C. I. (2011). Gold Mining in the Peruvian Amazon: Global Prices, Deforestation, and Mercury Imports. *PLOS ONE*, *6*(4), e18875. https://doi.org/10.1371/journal.pone.0018875
- Taghipour, H., Nowrouz, P., Jafarabadi, M. A., Nazari, J., Hashemi, A. A., Mosaferi, M., & Dehghanzadeh, R. (2012). E-waste management challenges in Iran: Presenting some strategies for improvement of current conditions. *Waste Management and Research*, *30*(11), 1138–1144. https://doi.org/10.1177/0734242X11420328
- Takahashi, K. I., Tsuda, M., Nakamura, J., Otabe, K., Tsuruoka, M., Matsuno, Y., & Adachi, Y. (2009).

 Elementary analysis of mobile phones for optimizing end-of-life scenarios. Presented at the 2009 IEEE International Symposium on Sustainable Systems and Technology, ISSST '09 in Cooperation with 2009 IEEE International Symposium on Technology and Society, ISTAS. https://doi.org/10.1109/ISSST.2009.5156682
- Taylor, T. P., Ding, M., Ehler, D. S., Foreman, T. M., Kaszuba, J. P., & Sauer, N. N. (2003). Beryllium in the Environment: A Review. *Journal of Environmental Science and Health, Part A*, 38(2), 439–469. https://doi.org/10.1081/ESE-120016906
- Terazono, A., Oguchi, M., Iino, S., & Mogi, S. (2015). Battery collection in municipal waste management in

- Japan: Challenges for hazardous substance control and safety. *Waste Management*, *39*, 246–257. https://doi.org/10.1016/j.wasman.2015.01.038
- Terry, N., & Palmer, J. (2016). Trends in home computing and energy demand. *Building Research & Information*, 44(2), 175–187. https://doi.org/10.1080/09613218.2015.1040284
- Tetteh, S., Golow, A. A., Essumang, D. K., & Zugle, R. (2010). Levels of Mercury, Cadmium, and Zinc in the Topsoil of Some Selected Towns in the Wassa West District of the Western Region of Ghana. *ResearchGate*, 19(6), 635–643. https://doi.org/10.1080/15320383.2010.515626
- Thavalingam, V., & Karunasena, G. (2016). Mobile phone waste management in developing countries: A case of Sri Lanka. *Resources, Conservation and Recycling*, 109, 34–43. https://doi.org/10.1016/j.resconrec.2016.01.017
- The Global Initiative against Transnational Organized Crime, Estelle Levin Ltd, & GIZ. (2017). Follow the Money: Financial flows linked to artisanal and small-scale gold mining (p. 96). Geneva: The Global Initiative against Transnational Organized Crime.
- Theobald, S. (2002). Gendered Bodies: Recruitment, Management and Occupational Health in Northern Thailand's Electronics Factories. *Women & Health*, *35*(4), 7–26. https://doi.org/10.1300/J013v35n04_02
- Tong, X., Li, J., Tao, D., & Cai, Y. (2015). Re-making spaces of conversion: deconstructing discourses of e-waste recycling in China. *Area*, 47(1), 31–39. https://doi.org/10.1111/area.12140
- Tran, A. N., & Nørlund, I. (2015). Globalization, industrialization, and labor markets in Vietnam. *Journal of the Asia Pacific Economy*, 20(1), 143–163. https://doi.org/10.1080/13547860.2014.974343
- Tripathy, D. P., & Lem, J. P. (2009). Environmental impacts of disposal of mining wastes and mill tailings in Papua New Guinea (PNG) mines. *ResearchGate*, 28(1), 21–28.
- Tsai, K.-S., Chang, Y.-M., Kao, J. C. M., & Lin, K.-L. (2016). Groundwater Molybdenum from Emerging Industries in Taiwan. *Bulletin of Environmental Contamination and Toxicology*, 96(1), 102–106. https://doi.org/10.1007/s00128-015-1695-1
- Tsamo, C. (2014). E-waste assessment in Cameroon. Case study: Town of Maroua. *International Journal of Chem Tech Research*, 6(1), 681–690.
- Tsiliyannis, C. A. (2016). A fundamental law relating stock and end-of-life flow in cyclic manufacturing. *Journal of Cleaner Production*, *127*, 461–474. https://doi.org/10.1016/j.jclepro.2016.03.054
- Tue, N. M., Goto, A., Takahashi, S., Itai, T., Asante, K. A., Kunisue, T., & Tanabe, S. (2016). Release of chlorinated, brominated and mixed halogenated dioxin-related compounds to soils from open burning of e-waste in Agbogbloshie (Accra, Ghana). *Journal of Hazardous Materials*, 302, 151–157. https://doi.org/10.1016/j.jhazmat.2015.09.062
- Ulukan, Z., Demircioglu, E., & Genevois, M. E. (2015). An input–output analysis approach in waste of electrical and electronic equipments (Vol. 117, pp. 465–472). Presented at the Springer Proceedings in Mathematics and Statistics. https://doi.org/10.1007/978-3-319-12307-3_67
- Uryu, T., Yoshinaga, J., & Yanagisawa, Y. (2003). Environmental Fate of Gallium Arsenide Semiconductor Disposal: A Case Study of Mobile Phones. *Journal of Industrial Ecology*, 7(2), 103–112. https://doi.org/10.1162/108819803322564370
- Vadoudi, K., Kim, J., Laratte, B., Lee, S.-J., & Troussier, N. (2015). E-waste management and resources recovery in France. *Waste Management and Research*, 33(10), 919–929. https://doi.org/10.1177/0734242X15597775
- Valero Navazo, J. M., Villalba Méndez, G., & Talens Peiró, L. (2014). Material flow analysis and energy requirements of mobile phone material recovery processes. *International Journal of Life Cycle Assessment*, 19(3), 567–579. https://doi.org/10.1007/s11367-013-0653-6
- Vats, M. C., & Singh, S. K. (2015). Assessment of gold and silver in assorted mobile phone printed circuit boards (PCBs): Original article. *Waste Management*, 45. https://doi.org/10.1016/j.wasman.2015.06.002
- Velmurugan, M. S. (2016). The energy consumption and health hazards of mobile phones. *Energy & Environment*, 27(8), 896–904. https://doi.org/10.1177/0958305X16677185
- Wang, J., Chen, S., Tian, M., Zheng, X., Gonzales, L., Ohura, T., ... Simonich, S. L. M. (2012). Inhalation Cancer Risk Associated with Exposure to Complex Polycyclic Aromatic Hydrocarbon Mixtures in an Electronic Waste and Urban Area in South China. *Environmental Science & Technology*, 46(17), 9745–9752. https://doi.org/10.1021/es302272a
- Wang, J., Lin, Z., Lin, K., Wang, C., Zhang, W., Cui, C., ... Huang, C. (2011). Polybrominated diphenyl ethers in water, sediment, soil, and biological samples from different industrial areas in Zhejiang, China. *Journal of Hazardous Materials*, 197, 211–219. https://doi.org/10.1016/j.jhazmat.2011.09.078
- Wang, J., Liu, L., Wang, J., Pan, B., Fu, X., Zhang, G., ... Lin, K. (2015). Distribution of metals and brominated flame retardants (BFRs) in sediments, soils and plants from an informal e-waste dismantling site, South

- China. *Environmental Science and Pollution Research*, *22*(2), 1020–1033. https://doi.org/10.1007/s11356-014-3399-1
- Wang, J., Ma, Y.-J., Chen, S.-J., Tian, M., Luo, X.-J., & Mai, B.-X. (2010). Brominated flame retardants in house dust from e-waste recycling and urban areas in South China: Implications on human exposure. *Environment International*, *36*(6), 535–541. https://doi.org/10.1016/j.envint.2010.04.005
- Wang, Y., Tian, Z., Zhu, H., Cheng, Z., Kang, M., Luo, C., ... Zhang, G. (2012). Polycyclic aromatic hydrocarbons (PAHs) in soils and vegetation near an e-waste recycling site in South China: Concentration, distribution, source, and risk assessment. Science of The Total Environment, 439, 187– 193. https://doi.org/10.1016/j.scitotenv.2012.08.018
- Wanger, T. C. (2011). The Lithium future-resources, recycling, and the environment. *Conservation Letters*, 4(3), 202–206. https://doi.org/10.1111/j.1755-263X.2011.00166.x
- Wasiu, M. O., Ayodele, O. E., Ayodele, T. I., Oluremi, O. I., Temitope, O. K., & Temitope, F. O. (2016). Heavy metal contamination in stream water and sediments of gold mining areas of South Western Nigeria. *African Journal of Environmental Science and Technology*, 10(5), 150–161.
- Wath, S. B., Dutt, P. S., & Chakrabarti, T. (2011). E-waste scenario in India, its management and implications. *Environmental Monitoring and Assessment*, 172(1–4), 249–262. https://doi.org/10.1007/s10661-010-1331-9
- Welfens, M. J., Nordmann, J., & Seibt, A. (2016). Drivers and barriers to return and recycling of mobile phones. Case studies of communication and collection campaigns. *Journal of Cleaner Production*, *132*, 108–121. https://doi.org/10.1016/j.jclepro.2015.11.082
- Were, F. H., Moturi, M. C., Gottesfeld, P., Wafula, G. A., Kamau, G. N., & Shiundu, P. M. (2014). Lead Exposure and Blood Pressure among Workers in Diverse Industrial Plants in Kenya. *Journal of Occupational and Environmental Hygiene*, 11(11), 706–715. https://doi.org/10.1080/15459624.2014.908258
- Wieser, H. (2016). Beyond Planned Obsolescence: Product Lifespans and the Challenges to a Circular Economy. GAIA - Ecological Perspectives for Science and Society, 25(3), 156–160. https://doi.org/10.14512/gaia.25.3.5
- Wilhelm, M., Hutchins, M., Mars, C., & Benoit-Norris, C. (2015). An overview of social impacts and their corresponding improvement implications: A mobile phone case study. *Journal of Cleaner Production*, 102, 302–315. https://doi.org/10.1016/j.jclepro.2015.04.025
- Wilhelm, W. B. (2012). Encouraging Sustainable Consumption through Product Lifetime Extension: The Case of Mobile Phones. *International Journal of Business and Social Science*, *3*(3). Retrieved from http://search.proquest.com/openview/d0eaf4ee7f8141e0b41466b2cd54a10a/1?pq-origsite=gscholar
- Wilhelm, W., Yankov, A., & Magee, P. (2011). Mobile phone consumption behavior and the need for sustainability innovations. *Journal of Strategic Innovation and Sustainability*, 7(2), 20–40.
- Willis, H. H., & Florig, H. K. (2002). Potential Exposures and Risks from Beryllium-Containing Products. *Risk Analysis*, 22(5), 1019–1033. https://doi.org/10.1111/1539-6924.00267
- Wilson, G. T., Smalley, G., Suckling, J. R., Lilley, D., Lee, J., & Mawle, R. (2016). The hibernating mobile phone: Dead storage as a barrier to efficient electronic waste recovery. *Waste Management*. https://doi.org/10.1016/j.wasman.2016.12.023
- Wilts, H., Bringezu, S., Bleischwitz, R., Lucas, R., & Wittmer, D. (2011). Challenges of metal recycling and an international covenant as possible instrument of a globally extended producer responsibility. *Waste Management and Research*, 29(9), 902–910. https://doi.org/10.1177/0734242X11415311
- Wong, C. S. C., Duzgoren-Aydin, N. S., Aydin, A., & Wong, M. H. (2006). Sources and trends of environmental mercury emissions in Asia. *Science of The Total Environment*, 368(2–3), 649–662. https://doi.org/10.1016/j.scitotenv.2005.11.024
- Wong, M. H., Wu, S. C., Deng, W. J., Yu, X. Z., Luo, Q., Leung, A. O. W., ... Wong, A. S. (2007). Export of toxic chemicals A review of the case of uncontrolled electronic-waste recycling. *Environmental Pollution*, 149(2), 131–140. https://doi.org/10.1016/j.envpol.2007.01.044
- Woo, S. H., Lee, D. S., & Lim, S.-R. (2016). Potential resource and toxicity impacts from metals in waste electronic devices. *Integrated Environmental Assessment and Management*, 12(2), 364–370. https://doi.org/10.1002/ieam.1710
- Woo, S. H., Lee, D. S., & Lim, S.-R. (2016). Potential resource and toxicity impacts from metals in waste electronic devices. *Integrated Environmental Assessment and Management*, 12(2), 364–370. https://doi.org/10.1002/ieam.1710
- Wright, L., McLaren, J., Jackson, T., & Parkinson, S. (1998). Mobile phone takeback and recycling: Analysis of the ECTEL project (pp. 54–59). Presented at the IEEE International Symposium on Electronics & the Environment. Retrieved from https://www.scopus.com/inward/record.uri?eid=2-s2.0-

- 0031680071&partnerID=40&md5=80dcb99434aebf875de63b1cb7f73625
- Wu, B. Y., Chan, Y. C., Middendorf, A., Gu, X., & Zhong, H. W. (2008). Assessment of toxicity potential of metallic elements in discarded electronics: A case study of mobile phones in China. *Journal of Environmental Sciences*, 20(11), 1403–1408. https://doi.org/10.1016/S1001-0742(08)62240-8
- Wu, C.-C., Bao, L.-J., Tao, S., & Zeng, E. Y. (2016). Dermal Uptake from Airborne Organics as an Important Route of Human Exposure to E-Waste Combustion Fumes. *Environmental Science & Technology*, 50(13), 6599–6605. https://doi.org/10.1021/acs.est.5b05952
- Wu, Q., Leung, J. Y. S., Tam, N. F. Y., Peng, Y., Guo, P., Zhou, S., ... Miao, S. (2016). Contamination and distribution of heavy metals, polybrominated diphenyl ethers and alternative halogenated flame retardants in a pristine mangrove. *Marine Pollution Bulletin*, 103(1–2), 344–348. https://doi.org/10.1016/j.marpolbul.2015.12.036
- Xu, C., Zhang, W., He, W., Li, G., & Huang, J. (2016). The situation of waste mobile phone management in developed countries and development status in China. *Waste Management*, 58, 341–347. https://doi.org/10.1016/j.wasman.2016.08.037
- Xu, X., Chen, X., Zhang, J., Guo, P., Fu, T., Dai, Y., ... Huo, X. (2015). Decreased blood hepatitis B surface antibody levels linked to e-waste lead exposure in preschool children. *Journal of Hazardous Materials*, 298, 122–128. https://doi.org/10.1016/j.jhazmat.2015.05.020
- Yadav, S., & Yadav, S. (2014). Investigations of metal leaching from mobile phone parts using TCLP and WET methods. *Journal of Environmental Management*, *144*, 101–107. https://doi.org/10.1016/j.jenvman.2014.05.022
- Yadav, S., Yadav, S., & Kumar, P. (2014). Metal toxicity assessment of mobile phone parts using Milli Q water. *Waste Management*, 34(7), 1274–1278. https://doi.org/10.1016/j.wasman.2014.02.024
- Yamaguchi, H., Tahara, K., Itsubo, N., & Inaba, A. (2003). A life cycle inventory analysis of cellular phones. New York: Ieee.
- Yang. (2014). Study on the Correlation Between Heavy Metals and Sex Hormone Levels in Serum of E-Waste Dismantling Area Males. *Asian Journal of Chemistry*, 26(21). https://doi.org/10.14233/ajchem.2014.16618
- Yang, J. X., Wang, R. S., Fu, H., & Liu, J. R. (2004). Life cycle assessment of mobile phone housing. *Journal of Environmental Sciences*, 16(1), 100–103.
- Young, S. B., Fonseca, A., & Dias, G. (2010). Principles for responsible metals supply to electronics. *Social Responsibility Journal*, 6(1), 126–142. https://doi.org/10.1108/17471111011024595
- Yu, J., Williams, E., & Ju, M. (2010). Analysis of material and energy consumption of mobile phones in China. *Energy Policy*, 38(8), 4135–4141. https://doi.org/10.1016/j.enpol.2010.03.041
- Yu, W., PhD, X. Q. L., MD, S. P., MD, J. Z., MD, A. Z., MD, J. Z., ... Ignatius Tak-sun Yu MBBS, M. (2013). A Survey of Occupational Health Hazards Among 7,610 Female Workers in China's Electronics Industry. *Archives of Environmental & Occupational Health*, 68(4), 190–195. https://doi.org/10.1080/19338244.2012.701244
- Zand, A. D., & Abduli, M. A. (2008). Current situation of used household batteries in Iran and appropriate management policies. *Waste Management*, 28(11), 2085–2090. https://doi.org/10.1016/j.wasman.2007.09.013
- Zhang, L., & Wang, Y. (2016). Mercury Contamination from Historic Gold Mining to Water Bodies and Soils in Zhaoyuan, Shandong, Eastern China. *Nature Environment and Pollution Technology*, *15*(2), 559.
- Zhao, G., Xu, Y., Han, G., & Ling, B. (2006). Biotransfer of persistent organic pollutants from a large site in China used for the disassembly of electronic and electrical waste. *Environmental Geochemistry and Health*, 28(4), 341–351. https://doi.org/10.1007/s10653-005-9003-3
- Zhao, G., Zhou, H., Wang, D., Zha, J., Xu, Y., Rao, K., ... Wang, Z. (2009). PBBs, PBDEs, and PCBs in foods collected from e-waste disassembly sites and daily intake by local residents. *Science of The Total Environment*, 407(8), 2565–2575. https://doi.org/10.1016/j.scitotenv.2008.11.062
- Zhao, G., Zhou, H., & Wang, Z. (2010). Concentrations of selected heavy metals in food from four e-waste disassembly localities and daily intake by local residents. *Journal of Environmental Science and Health, Part A*, 45(7), 824–835. https://doi.org/10.1080/10934521003709016
- Zheng, G., Xu, X., Li, B., Wu, K., Yekeen, T. A., & Huo, X. (2013). Association between lung function in school children and exposure to three transition metals from an e-waste recycling area. *Journal of Exposure Science and Environmental Epidemiology*, 23(1), 67–72. https://doi.org/10.1038/jes.2012.84
- Zheng, L., Wu, K., Li, Y., Qi, Z., Han, D., Zhang, B., ... Huo, X. (2008). Blood lead and cadmium levels and relevant factors among children from an e-waste recycling town in China. *Environmental Research*, 108(1), 15–20. https://doi.org/10.1016/j.envres.2008.04.002
- Zhong, H. W., Gu, X., Chan, Y. C., & Wu, B. Y. (2007). Evaluation of the potential toxicity of metals in

- discarded electronics: A case study of mobile phones in P. R. China. Presented at the Proceedings of the Electronic Packaging Technology Conference, EPTC. https://doi.org/10.1109/ICEPT.2007.4441513
- Zhou, X., & Schoenung, J. A. (2006). Application of environmental accounting information to the decision-making for the environmentally conscious design and end-of-life management of cellular phones. In *Proceedings of the 2006 IEEE International Symposium on Electronics & the Environment, Conference Record* (pp. 173–178). New York: IEEE.

Lifecycle Assessments

- Andersen, O., Hille, J., Gilpin, G., & Andrae, A. S. G. (2014). Life Cycle Assessment of electronics. In 2014 IEEE Conference on Technologies for Sustainability (SusTech) (pp. 22–29). https://doi.org/10.1109/SusTech.2014.7046212
- Andrae, A. S. G. (2015). Method based on market changes for improvement of comparative attributional life cycle assessments. *The International Journal of Life Cycle Assessment*, 20(2), 263–275. https://doi.org/10.1007/s11367-014-0830-2
- Andrae, A. S. G. (2016). Life-Cycle Assessment of Consumer Electronics: A review of methodological approaches. *IEEE Consumer Electronics Magazine*, *5*(1), 51–60. https://doi.org/10.1109/MCE.2015.2484639
- Andrae, A. S. G., & Vaija, M. S. (2017). Precision of a Streamlined Life Cycle Assessment Approach Used in Eco-Rating of Mobile Phones. *Challenges*, 8(2), 21. https://doi.org/10.3390/challe8020021
- Bian, J., Bai, H., Li, W., Yin, J., & Xu, H. (2016). Comparative environmental life cycle assessment of waste mobile phone recycling in China. *Journal of Cleaner Production*, *131*, 209–218. https://doi.org/10.1016/j.jclepro.2016.05.047
- Ercan, E. M. (2013). Global warming potential of a smartphone: Using life cycle assessment methodology. Retrieved from http://www.diva-portal.org/smash/record.jsf?pid=diva2:677729
- Ercan, M., Malmodin, J., Bergmark, P., Kimfalk, E., & Nilsson, E. (2016). *Life Cycle Assessment of a Smartphone* (p. 10). Stockholm: Ericsson Research, Ericsson AB. Retrieved from https://www.ericsson.com/assets/local/news/2016/09/life-cycle-assessment-of-a-smartphone.pdf
- Güvendik, M. (2014). From Smartphone to Futurephone: Assessing the Environmental Impacts of Different Circular Economy Scenarios of a Smartphone Using LCA. TU Delft, Delft University of Technology. Retrieved from http://repository.tudelft.nl/view/ir/uuid:13c85c95-cf75-43d2-bb61-ee8cf0acf4ff/
- Heo, Y., Bae, D., Scuderi, D., Oh, C., & Suh, Y. (2016). Determination of Potential Environmental Impact of Smart Phones. Presented at the Electronics Goes Green 2016+, Berlin: Fraunhofer IZM.
- Liu, T., Mahdi, M., & Yao, L. (2017). Life Cycle Assessment of Waste Mobile Phone Recycling–A Case Study in China. In *Proceedings of the Eleventh International Conference on Management Science and Engineering Management* (pp. 1351–1360). Springer, Cham. https://doi.org/10.1007/978-3-319-59280-0 113
- Moberg, Å., Borggren, C., Ambell, C., Finnveden, G., Guldbrandsson, F., Bondesson, A., ... Bergmark, P. (2014). Simplifying a life cycle assessment of a mobile phone. *The International Journal of Life Cycle Assessment*, 19(5), 979–993. https://doi.org/10.1007/s11367-014-0721-6
- Moraes, D. da G. e S. V. M. de, Rocha, T. B., & Ewald, M. R. (2014). Life cycle assessment of cell phones in Brazil based on two reverse logistics scenarios. *Production*, 24(4), 735–741. https://doi.org/10.1590/S0103-65132014005000011
- Proske, M., Clemm, C., & Richter, N. (2016). *Life Cycle Assessment of the Fairphone 2* (p. 73). Berlin: Fraunhofer IZM.
- Prunel, D., Lees Perasso, E., Roy, A., & Moulin, C. (2014). Environmental labelling of mobile phones: LCA standardisation process. In *ICT for Sustainability 2014 (ICT4S-14)*. Atlantis Press. Retrieved from http://www.atlantis-press.com/php/download_paper.php?id=13445
- Rodriguez, E., Carrasquillo, O., Lee, C., Lee, J., & Zhou, A. (2015). iGo Green: A Life Cycle Assessment of Apple's iPhone. Retrieved from https://www.ideals.illinois.edu/handle/2142/73760
- Samsung. (n.d.). *Life-cycle Assessment for Mobile Phones* (p. 3). Retrieved from http://www.samsung.com/us/aboutsamsung/sustainability/environment/eco_products/download/Life-Cycle-Assessment-for-Mobile-Phone_final.pdf
- Samsung. (2017). *Product Life Cycle Assessment for Mobile Product* (p. 7). Samsung. Retrieved from http://www.samsung.com/us/aboutsamsung/sustainability/environment/eco_products/download/2017% 20Life-Cycle-Assessment-for-Mobile-Phones.pdf
- Seppälä, J., & Mattila, T. (2013). Final Deliverable W6, D6.3: Case Study: Information technology

- (Multifunctional mobile devices) Final sustainability assessment. Helsinki: Finnish Environment Institute. Retrieved from http://www.prosuite.org/c/document_library/get_file?uuid=9102d135-b389-4bed-9a07-a456e0db2214&groupId=12772
- Suckling, J., & Lee, J. (2015). Redefining scope: the true environmental impact of smartphones? *The International Journal of Life Cycle Assessment*, 20(8), 1181–1196. https://doi.org/10.1007/s11367-015-0909-4
- Suckling, J. R., & Lee, J. (2017). Integrating Environmental and Social Life Cycle Assessment: Asking the Right Question. *Journal of Industrial Ecology*, n/a-n/a. https://doi.org/10.1111/jiec.12565
- Wilhelm, M., Hutchins, M., Mars, C., & Benoit-Norris, C. (2015). An overview of social impacts and their corresponding improvement implications: a mobile phone case study. *Journal of Cleaner Production*, 102, 302–315. https://doi.org/10.1016/j.jclepro.2015.04.025
- Zink, T., Maker, F., Geyer, R., Amirtharajah, R., & Akella, V. (2014). Comparative life cycle assessment of smartphone reuse: repurposing vs. refurbishment. *The International Journal of Life Cycle Assessment*, 19(5), 1099–1109. https://doi.org/10.1007/s11367-014-0720-7

Grey literature

- Amnesty International. (2016). 'This is what we die for': Human rights abuses in the Democratic Republic of the Congo power the global trade in cobalt (p. 92). London: Amnesty International. Retrieved from https://www.amnesty.org/en/documents/afr62/3183/2016/en/
- Amnesty International. (2017). *Time to Recharge: Corporate action and inaction to tackle abuses in the cobalt supply chain* (p. 108). London: Amnesty International. Retrieved from https://www.amnesty.org/en/documents/document/?indexNumber=afr62%2f7395%2f2017&language=en
- Asia Monitor Resource Centre. (2013). Labour Rights in High Tech Electronics: Case Studies of Workers' Struggles in Samsung Electronics and its Asian Suppliers (p. 302). Hong Kong: AMRC.
- Atiemo, S., Faabeluon, L., Manhart, A., Nyaaba, L., & Schleicher, T. (2016). Baseline Assessment on E-waste Management in Ghana. Retrieved from http://sustainable-recycling.org/sustainable-recycling/wp-content/uploads/2016/07/Sampson 2016 SRI-Ghana.pdf
- Bafilemba, F., & Lezhnev, S. (2015). Congo's Conflict Gold Rush: Bringing Gold into the Legal Trade in the Democratic Republic of the Congo (p. 36). Washington: Enough Project.
- Ban Action Network. (2016). *Scam Recycling: e-Dumping on Asia by US Recyclers* (p. 65). Seattle: BAN. Retrieved from http://wiki.ban.org/images/1/12/ScamRecyclingReport-web.pdf
- Barboza, D. (2016, December 29). How China Built 'iPhone City' With Billions in Perks for Apple's Partner. *The New York Times*. Retrieved from https://www.nytimes.com/2016/12/29/technology/apple-iphone-china-foxconn.html?hp&action=click&pgtype=Homepage&clickSource=story-heading&module=first-column-region®ion=top-news&WT.nav=top-news&_r=1
- Basel Action Network. (2002). Exporting Harm: The High-Tech Trashing of Asia (p. 54). Seattle: BAN.
- Berners-Lee, M. (2010). What's the carbon footprint of ... using a mobile phone? *The Guardian*. Retrieved from http://www.theguardian.com/environment/green-living-blog/2010/jun/09/carbon-footprint-mobile-phone
- Brigden, K., Labunska, I., Santillo, D., & Johnston, P. (2008). *Chemical contamination at e-waste recycling and disposal sites in Accra and Korforidua*, *Ghana* (p. 24). Amsterdam: Greenpeace International. Retrieved from http://www.greenpeace.org/seasia/th/Global/seasia/report/2008/8/chemical-contamination-ghana.pdf
- Brodtkorb, A., Responsibility, C., Ana.brodtkorb@telenor.com, & 832, 902 09. (2015). Three out of four Norwegians have mobiles they do not use. Retrieved from http://www.mynewsdesk.com/uk/telenor/pressreleases/three-out-of-four-norwegians-have-mobiles-they-do-not-use-1134594
- Burnett, M., & Evans, J. (2014). How can we survive here?: the impact of mining on human rights in Karamoja, *Uganda*. United States: HRW.
- Chan, J., Fung, P., & Overeem, P. (2016). *The Poisonous Pearl: Occupational chemical poisoning in the electronics industry in the Pearl River Delta, People's Republic of China* (p. 54). Amsterdam: Good Electronics. Retrieved from http://goodelectronics.org/publications-en/Publication_4324/
- China Labor Support Network. (2014). *Training Manual Workplace Hazards and Reproductive Health of Women Workers in China* (p. 47). Hong Kong: AMRC.
- China Labor Watch. (2013). Apple's Unkept Promises: Investigation of Three Pegatron Group Factories Supplying to Apple. New York: CLW. Retrieved from

- http://digitalcommons.ilr.cornell.edu/cgi/viewcontent.cgi?article=2853&context=globaldocs
- China Labor Watch. (2014a). Another Samsung supplier factory exploiting child labor: An Investigation of Shinyang Electronic Co. Ltd. (p. 17). New Yrok: CLW. Retrieved from http://digitalcommons.ilr.cornell.edu/cgi/viewcontent.cgi?article=2858&context=globaldocs
- China Labor Watch. (2014b). *iExploitation: Apple Supplier Jabil Exploits Workers to Meet iPhone 6 Demands* (p. 14). New York: CLW. Retrieved from http://digitalcommons.ilr.cornell.edu/cgi/viewcontent.cgi?article=2861&context=globaldocs
- China Labor Watch. (2015). *Analyzing Labor Conditions of Pegatron and Foxconn: Apple's Low-Cost Reality* (p. 32). NewYork: CLW. Retrieved from http://digitalcommons.ilr.cornell.edu/cgi/viewcontent.cgi?article=3965&context=globaldocs
- China Labor Watch. (2016a). Apple is the Source of Mistreatment of Chinese Workers (p. 21). CLW.
- China Labor Watch. (2016b). Study Casts Doubts on Apple's Ethical Standards: Research on 1,261 pay stubs shows that Apple's protection of workers is false advertisement (p. 24). New York: CLW.
- China Labor Watch. (2016c). The Dark Side of Samsung's Corporate Social Responsibility Comparative Studies Cast Doubt on the Reliability of Samsung's Sustainability Report (p. 17). New York: CLW.
- China Labour Watch, & Future in Our Hands. (2015). Something's Not Right Here: Poor working conditions persist at Apple supplier Pegatron (p. 46). Oslo.
- Cobbing, M., & Dowdall, T. (2014). *Green Gadgets: Designing the future The path to greener electronics* (p. 52). Amsterdam: Greenpeace International.
- Cook, G., & Jardim, E. (2017). *Guide to Greener Electronics 2017: Company Report Card* (p. 60). Washington: Greenpeace. Retrieved from http://www.greenpeace.org/usa/reports/greener-electronics-2017/
- de Haan, E. (2016). Responsible Mining: Gold (Factsheet) (p. 4). Amsterdam: GoodElectronics.
- de Haan, E., Scheele, F., & Kiezebrink, V. (2016). *Cobalt blues: Environmental pollution and human rights violations in Katanga's copper and cobalt mines* (p. 59). Amsterdam: SOMO. Retrieved from http://goodelectronics.org/publications-en/Publication_4290/
- de Haan, E., Schipper, I., & Turyahikayo. (2016). *No golden future: Use of child labour in gold mining in Uganda* (p. 60). Stop Child Labour.
- Evermann, A. (2014). The ICT sector in the spotlight: Leverage of public procurement decisions on working conditions in the supply chain (p. 35). Berlin: WEED. Retrieved from http://electronicswatch.org/en/electronics-watch-releases-a-detailed-mapping-report-of-the-ict-industry_723634
- Fernandez, R., & Hendrikse, R. (2015). *Rich corporations, poor societies: The financialisation of Apple* (p. 32). Amsterdam: GoodElectronics.
- FinWatch, Swedwatch, & MateITfair. (2012). From Congo with (no) blood: Recent developments relating to the sourcing of conflict-free minerals from the Democratic Republic of Congo (p. 53). Helsinki: FinWatch.
- Frankel, T. C. (2016, September 30). This is where your smartphone battery begins. *Washington Post*. Retrieved from https://www.washingtonpost.com/graphics/business/batteries/congo-cobalt-mining-for-lithium-ion-battery/
- Friends of the Earth Netherlands. (2015). *Katanga calling: Congolese cobalt and consumer electronics* (Brochure) (p. 24). Amsterdam: GoodElectronics. Retrieved from http://goodelectronics.org/publications-en/katanga-calling/
- Geeraerts, K., Illes, A., & Schweizer, J.-P. (2015). Illegal shipment of e-waste from the EU: A case study on illegal e-waste export from the EU to China. A study compiled as part of the EFFACE project (p. 54). London: IEEP.
- Global Witness. (2015). Digging for Transparency (p. 40). London: Global Witness.
- Global Witness. (2016). *River of Gold* (p. 32). London: Global Witness. Retrieved from https://www.globalwitness.org/en/campaigns/conflict-minerals/river-of-gold-drc/
- GoodElectronics. (2016). Responsible Mining: Cobalt (Factsheet) (p. 4). Amsterdam.
- GoodElectronics, & ICRT. (2015). Challenge to the Global Electronics Industry: Make the production process safer and prevent illness and cancer from dangerous chemicals (Leaflet) (p. 4). Amsterdam: GoodElectronics.
- Greenpeace. (2015). Chemicals research updated 2015 (p. 186). Amsterdam: Greenpeace International.
- Greenpeace. (2016). Greenpeace Global Mobile Survey 2016. Retrieved 26 September 2017, from http://opendata.greenpeace.org/dataset/global-mobile-survey? ga=2.267273870.1046067888.1506433041-1115774833.1506433041
- Greenpeace. (2017a). From Smart to Senseless: The Global Impact of 10 Years of Smartphones (p. 16). Washington. Retrieved from http://www.greenpeace.org/usa/wp-content/uploads/2017/03/FINAL-10YearsSmartphones-Report-Design-230217-Digital.pdf

- Greenpeace. (2017b). *Guide to Greener Electronics* (p. 22). Washington: Greenpeace International. Retrieved from http://www.greenpeace.org/international/en/campaigns/detox/electronics/Guide-to-Greener-Electronics/
- Harris, A. (2014). Dragging out the best deal: How billion dollar margins are played out on the backs of electronics workers (p. 11). Amsterdam: GoodElectronics.
- Hassink, E. (2016). Responsible Mining: Tin (Factsheet) (p. 4). Amsterdam: GoodElectronics.
- Huisman, J., & et. al. (2015). Countering WEEE Illegal Trade (CWIT) Summary Report, Market Assessment, Legal Analysis, Crime Analysis, Recommendations Roadmap (p. 63). Lyon: UNU.
- Human Rights Watch. (2011a). *A Poisonous Mix: Child Labor, Mercury, and Artisanal Gold Mining in Mali* (p. 106). Washington: HRW.
- Human Rights Watch. (2011b). "You'll Be Fired if You Refuse": Labor Abuses in Zambia's Chinese Stateowned Copper Mines (p. 130). Washington: HRW.
- Human Rights Watch. (2013a). *Hear No Evil: Forced Labor and Corporate Responsibility in Eritrea's Mining Sector* (p. 35). Washington: HRW.
- Human Rights Watch. (2013b). *Toxic Oil: Child Labor and Mercury Exposure in Tanzania's Small-Scale Gold Mines* (p. 104). Washington: HRW. Retrieved from https://www.hrw.org/report/2013/08/28/toxictoil/child-labor-and-mercury-exposure-tanzanias-small-scale-gold-mines
- Human Rights Watch. (2015a). Precious Metal, Cheap Labor: Child Labor and Corporate Responsibility in Ghana's Artisanal Gold Mines. Washington: HRW.
- Human Rights Watch. (2015b). "What ... if Something Went Wrong?": Hazardous Child Labor in Small-Scale Gold Mining in the Philippines (p. 44). Washington: HRW.
- ILO. (2014). *Tackling informality in e-waste management: The potential of cooperative enterprises* (p. 60). Geneva: ILO. Retrieved from http://www.un.org/esa/socdev/documents/2014/coopsegm/Sifa--Coops%20and%20env%20dev.pdf
- Industriall. (2014, July 16). iPhone 6 supplier NXP ramps up intimidation and delaying tactics. Retrieved 3 February 2017, from http://ia node api upstream/api/node/43693?lang=en
- Industriall. (2015, August 13). Female mine workers colleagues not sex objects. Retrieved 3 February 2017, from http://ia_node_api_upstream/api/node/52472?lang=en
- Industriall, & ITUC. (2016). Samsung Modern Tech, Medieval Conditions (p. 32). Geneva: Industriall. Retrieved from https://www.ituc-csi.org/samsung-modern-tech-medieval?lang=en
- Institute for Applied Ecology. (2016). Resource Efficiency in the ICT Sector (p. 86). Berlin: Greenpeace Germany. Retrieved from https://www.google.no/url?sa=t&rct=j&q=&esrc=s&source=web&cd=1&cad=rja&uact=8&ved=0ahU KEwi98PXRoNfXAhXDHpoKHcDyApIQFggoMAA&url=https%3A%2F%2Fwww.greenpeace.de%2 Fsites%2Fwww.greenpeace.de%2Fpiles%2Fpublications%2F20161109_oeko_resource_efficency_final full-report.pdf&usg=AOvVaw3w-IW6DLtw8Ga-J1ryMP0t
- King, I. (2014, June 5). The Conflict Over Conflict-Free Minerals. BusinessWeek: Technology. Retrieved from http://www.businessweek.com/articles/2014-06-05/conflict-free-minerals-intel-apple-and-hp-struggle-to-comply
- Koebler, J. (2016, April 20). Almost Nothing About the 'Apple Harvests Gold From iPhones' Story Is True. Retrieved 21 April 2016, from http://motherboard.vice.com/read/apple-does-not-melt-iphones-into-gold
- Matsuzaki, K. (2015). Electronics industry, organizing and fighting against precarious work. Industriall. Retrieved from http://www.industriall-union.org/report-electronics-industry-organizing-and-fighting-against-precarious-work
- Maughan, T. (2015a). The dystopian lake filled by the world's tech lust. Retrieved 7 April 2015, from http://www.bbc.com/future/story/20150402-the-worst-place-on-earth
- Maughan, T. (2015b, April 2). The dystopian lake filled by the world's tech lust. *BBC*. Retrieved from http://www.bbc.com/future/story/20150402-the-worst-place-on-earth
- McFalls, R. (2017). The impact of procurement practices in the electronics sector on labour rights and temporary and other forms of employment (No. 313) (p. 53). Geneva: ILO.
- Moodie, A. (2014, April 23). Amid legal uncertainty on conflict minerals, alternatives emerge. *The Guardian*. Retrieved from http://www.theguardian.com/sustainable-business/conflict-free-minerals-ruling-litigation-apple-intel
- OECD. (2011). Case Study on Critical Metals in Mobile Phones Final Report (p. 87). Paris: OECD.
- Oeko-Institut. (2016). Outlining Environmental Challenges in the Non-Fuel Mining Sector (p. 11). Freiburg:
 Oeko-Institut. Retrieved from
 https://www.google.no/url?sa=t&rct=j&q=&esrc=s&source=web&cd=1&cad=rja&uact=8&ved=0ahU
 KEwjV2LWXoNfXAhXDE5oKHcnLCqAQFggoMAA&url=http%3A%2F%2Fstradeproject.eu%2Ffil

- eadmin%2Fuser_upload%2Fpdf%2FPolicyBrief_04-2016_Sep2016_FINAL.pdf&usg=AOvVaw1GZzo7yuU9Mpy1BLphVlym
- Partnership Africa Canada. (2014a). All That Glitters is Not Gold: Dubai, Congo, and the Illicit Trade of Conflict Minerals (p. 27). Ottawa: PAC.
- Partnership Africa Canada. (2014b). Women in the Artisanal Gold Mining Sector in the Democratic Republic of Congo (p. 23). Ottawa: PAC.
- Partnership Africa Canada. (2017). *The West African El Dorado: Mapping the Illicit Trade of Gold in Côte d'Ivoire, Mali and Burkina Faso* (p. 28). Ottawa: PAC. Retrieved from https://www.africaportal.org/publications/the-west-african-el-dorado-mapping-the-illicit-trade-of-gold-in-c%C3%B4te-divoire-mali-and-burkina-faso/
- Prakash, S. (2012). Application of S-LCA: From artisanal mining to complex products (p. 13). Berlin: Oeko-Institut.
- Prendergast, J., & Lezhnev, S. (2009). From mine to mobile phone. *The Conflict Minerals Supply Chain (De La Mine Au Mobilophone. La Chaîne d'approvisionnement Des Minerais Du Conflit*). Retrieved from http://www.commerceresources.com/i/pdf/Mine_To_Mobile.pdf
- Propper, S., & Knight, P. (2013). 'Conflict free' minerals from the DRC will only be possible if companies stay. Retrieved 1 April 2015, from http://www.theguardian.com/sustainable-business/conflict-free-minerals-drc-companies-stay
- Rucevska, I., Nellemann, C., & Isarin, N. (2015). *Waste Crime Waste Risks: Gaps in Meeting the Global Waste Challenge* (A UNEP Rapid Response Assessment.). United Nations Environment Programme and GRID-Arendal, Nairobi and Arendal. Retrieved from http://www.grida.no/publications/rr/waste-crime/
- Schipper, I., de Haan, E., & Turyahikayo, S. (2016). *No Golden Future: Use of child labour in gold mining in Uganda* (p. 60). Amsterdam: SOMO.
- Schipper, I., de Haan, E., & van Dorp, M. (2015). *Gold from children's hands: Use of child-mined gold by the electronics sector* (p. 102). Amsterdam: SOMO. Retrieved from https://www.somo.nl/gold-from-childrens-hands/
- SHARPS. (2010a, April 10). What's wrong in SAMSUNG Semiconductors? Retrieved 3 February 2017, from https://stopsamsung.wordpress.com/what%e2%80%99s-wrong-in-samsung-semiconductors/
- SHARPS. (2010b, April 10). What's wrong with the SAMSUNG 'no-union' policy? Retrieved 3 February 2017, from https://stopsamsung.wordpress.com/what%e2%80%99s-wrong-with-samsung-%e2%80%98no-union%e2%80%99-policy/
- SOMO. (2015). There is more than 3TG: The need for the inclusion of all minerals in EU regulation for conflict due diligence (p. 15). Amsterdam: SOMO. Retrieved from https://www.somo.nl/there-is-more-than-3tg/
- Special Rapporteur on the implications for human rights of the environmentally sound management and disposal of hazardous substances and wastes. (2016). Report of the Special Rapporteur on the implications for human rights of the environmentally sound management and disposal of hazardous substances and wastes on its mission to the Republic of Korea (No. A/HRC/33/41/Add.1) (p. 24). Geneva.
- ten Kate, G. (2016). *Responsible Mining: Conflict Minerals* (Factsheet) (p. 4). Amsterdam: Good Electronics. The new generation migrant workers concern programme. (2013). *The report on Foxconn trade union research (translated in English))* (p. 16).
- Tsurukawa, N., Prakash, S., & Manhart, A. (2011). Social impacts of artisanal cobalt mining in Katanga, Democratic Republic of Congo (p. 77). Freiburg: Oeko-Institut. Retrieved from http://resourcefever.com/publications/reports/OEKO 2011 cobalt mining congo.pdf
- UNDP. (2016). *Mapping Mining to the Sustainable Development Goals: An Atlas* (p. 77). UNDP. Retrieved from http://unsdsn.org/wp-content/uploads/2016/11/Mapping_Mining_SDGs_An_Atlas.pdf
- Whoriskey, P., & Frankel, T. C. (2016, December 20). Tech giants pledge to keep children out of cobalt mines that supply smartphone and electric-car batteries. *Washington Post*. Retrieved from https://www.washingtonpost.com/news/the-switch/wp/2016/12/20/tech-giants-pledge-to-keep-children-out-of-cobalt-mines-that-supply-smartphone-and-electric-car-batteries/
- Wilde-Ramsing, J., & Haan, E. de. (2006). *The High Cost of Calling: Critical Issues in the Mobile Phone Industry* (SSRN Scholarly Paper No. ID 1660422). Rochester, NY: Social Science Research Network. Retrieved from https://papers.ssrn.com/abstract=1660422

Fairphone literature

Anderson, M. (2014, September 10). DR Congo's miners bear brunt of attempts to make minerals conflict-free. *The Guardian*. Retrieved from http://www.theguardian.com/global-development/2014/sep/10/congominers-minerals-conflict-free

- Ansett, S. (2013a, March 28). Fairphone | Selecting a Production Partner. Retrieved 27 February 2014, from http://www.fairphone.com/2013/03/28/selecting-a-production-partner/
- Ansett, S. (2013b, December 10). Fairphone | Made with Care: Social Assessment Report. Retrieved 27 February 2014, from http://www.fairphone.com/2013/12/10/made-with-care-social-assessment-report/
- Ballester, M. (2013a, April 23). Fairphone | Precious Materials 101, or How Stuff Gets in Your Phone. Retrieved 28 February 2014, from http://www.fairphone.com/2013/04/23/precious-materials-101/
- Ballester, M. (2013b, May 17). Fairphone | Our Choice for Production Partner. Retrieved 27 February 2014, from http://www.fairphone.com/2013/05/17/our-choice-for-production-partner/
- Ballester, M. (2017, August 1). Collecting used phones, from Africa to Europe. Retrieved 21 November 2017, from https://www.fairphone.com/nl/2017/08/01/collecting-used-phones-from-africa-to-europe/
- Beschke, S. (2014, January 21). Fairphone: An unfulfilled promise. Retrieved 29 February 2016, from http://blog.faire-computer.de/fairphone-an-unfulfilled-promise/
- Chen, J.-Y., & Slotnick, S. A. (2015). Supply chain disclosure and ethical sourcing. *International Journal of Production Economics*, 161, 17–30. https://doi.org/10.1016/j.ijpe.2014.11.001
- Duurzaam Ondernemen. (2016, October 14). Bas van Abel (CEO Fairphone) wins prestigious German Environmental Award. Retrieved 12 November 2017, from https://www.duurzaam-ondernemen.nl/bas-van-abel-ceo-fairphone-wins-prestigious-german-environmental-award/
- Fairphone. (2013). Made with Care Social Assessment Program. Retrieved from http://www.fairphone.com/wp-content/uploads/2013/12/Fairphone-Made-with-Care-Social-Assessment-Program.pdf
- Fairphone. (2014a). Fairphone | A seriously cool smartphone. Putting social values first. Retrieved 3 March 2014, from http://www.fairphone.com/#roadmap/phone
- Fairphone. (2014b). What information can you share about the subject of hazardous materials in phone production, especially benzene? Retrieved 29 February 2016, from http://fairphone.zendesk.com/hc/en-us/articles/201975926-What-information-can-you-share-about-the-subject-of-hazardous-materials-in-phone-production-especially-benzene-
- Fairphone. (2014c, July 9). Design. Retrieved 29 February 2016, from https://www.fairphone.com/roadmap/design/
- Fairphone. (2015a). *Partnership beyond the first tier: social impact with sub-supplier GSN* (p. 8). Amsterdam. Fairphone. (2015b). *Social Assessment Program: Hi-P* (p. 17). Amsterdam.
- Fairphone. (2015c, January 22). Examining the Fairphone's environmental impact. Retrieved 25 February 2016, from https://www.fairphone.com/2015/01/22/first-fairphones-environmental-impact/
- Fairphone. (2015d, June 15). Worker Welfare Fund Fairphone 2. Retrieved 29 February 2016, from https://www.fairphone.com/projects/worker-welfare-fund-fairphone-2/
- Fairphone. (2015e, June 16). The architecture of the Fairphone 2: Designing a competitive device that embodies our values. Retrieved 1 March 2016, from https://www.fairphone.com/2015/06/16/the-architecture-of-the-fairphone-2-designing-a-competitive-device-that-embodies-our-values/
- Fairphone. (2015f, August 20). Supporting fairer mineral initiatives with the Fairphone 2. Retrieved 29 February 2016, from https://www.fairphone.com/2015/08/20/supporting-fairer-mineral-initiatives-with-the-fairphone-2/
- Fairphone. (2015g, December 3). December production update: How production, workforce and delivery are intertwined. Retrieved 26 February 2016, from https://www.fairphone.com/2015/12/03/december-production-update-how-production-workforce-and-delivery-are-intertwined/
- Fairphone. (2016a). Fairphone Factsheet (p. 9). Amsterdam: Fairphone.
- Fairphone. (2016b, January 27). How we got Fairtrade certified gold in the Fairphone 2 supply chain. Retrieved 29 February 2016, from https://www.fairphone.com/2016/01/27/how-we-got-fairtrade-certified-gold-in-the-fairphone-2-supply-chain/
- Fairphone. (2017a). Fairphone. Retrieved 17 November 2017, from https://www.fairphone.com/en/
- Fairphone. (2017b). Fairphone List of Suppliers. Retrieved from
 - https://www.google.no/url?sa=t&rct=j&q=&esrc=s&source=web&cd=2&cad=rja&uact=8&ved=0ahU KEwjcgeuejsXXAhWRKOwKHUSpCIcQFggyMAE&url=https%3A%2F%2Fwww.fairphone.com%2 Fwp-content%2Fuploads%2F2017%2F06%2FList-of-Suppliers-June2017.pdf&usg=AOvVaw3c3rOfhGmyffrtzxMp-HVy
- Fairphone. (2017c). Fairphone: Recycling Program. Retrieved 24 November 2017, from https://www.fairphone.com/en/recycling-program/
- Fairphone. (2017d). How about hazardous materials? Retrieved 19 November 2017, from http://support.fairphone.com/hc/en-us/articles/215392683-How-about-hazardous-materials-
- Fairphone. (2017e). *Smartphone Material Profiles* (p. 50). The Dragonfly Initiative. Retrieved from https://www.fairphone.com/wp-content/uploads/2017/05/SmartphoneMaterialProfiles_May2017.pdf

- Fairphone. (2017f). Ways of Working Together (p. 11). Amsterdam.
- Fairphone. (2017g, November 15). A closer look at our efforts to improve cobalt sourcing. Retrieved 20 November 2017, from https://www.fairphone.com/nl/2017/11/15/closer-look-efforts-improve-cobalt-sourcing/
- Fairphone, & The Dragonfly Initiative. (2017). *Guide to the Material Scoping Study* (p. 16). Amsterdam: Fairphone. Retrieved from https://www.fairphone.com/wp-content/uploads/2017/05/MaterialScopingStudy Feb2017.pdf
- Gerritsen, L. (2016, June 20). Fairphone 2 good vibrations with conflict-free tungsten. Retrieved 21 November 2017, from https://www.fairphone.com/en/2016/06/20/fairphone-2-good-vibrations-with-conflict-free-tungsten-2/
- Good Electronics. (2015). 'Fair' smartphones compared Fairphone scores better than TCO-certified smartphones (p. 46). Good Electronics. Retrieved from http://goodelectronics.org/news-en/2018fair2019-smartphones-compared-fairphone-scores-better-than-tco-certified-smartphones
- iFixit. (2015). Fairphone 2 Teardown. Retrieved 26 February 2016, from https://www.ifixit.com/Teardown/Fairphone+2+Teardown/52523
- Joshi, S., & Pargman, T. C. (2015a). In Search of Fairness: Critical Design Alternatives for Sustainability. *Aarhus Series on Human Centered Computing*, *I*(1), 4. https://doi.org/10.7146/aahcc.v1i1.21301
- Joshi, S., & Pargman, T. C. (2015b). On Fairness & Sustainability: Motivating Change in the Networked Society. In *EnviroInfo and ICT for Sustainability 2015*. Atlantis Press. Retrieved from http://www.atlantis-press.com/php/download_paper.php?id=25836182
- Leibbrand, I. (2016). Conflict Minerals in the Global Capitalist World: Chances for Challenging Initiatives.
- Lempers, M. (2016, August 18). Progress and challenges to improving working conditions with our Fairphone 2 manufacturer. Retrieved 19 November 2017, from https://www.fairphone.com/en/2016/08/18/progress-challenges-improving-working-conditions-fairphone-2-manufacturer/
- Manhart, A., & et al. (2016). Resource Efficiency in the ICT Sector (p. 86). Freiburg: Oeko-Institut e.V.
- Mier, J. (2013, June 12). Fairphone | Fairware Perspective. Retrieved 28 February 2014, from http://www.fairphone.com/2013/06/12/design-bootcamp-results/1b afairware-perspective-2/
- Mu, M. (2013, December 20). Production Photo Blog. Retrieved 27 February 2014, from http://www.fairphone.com/2013/12/20/production-photo-blog/
- Nitish Singh. (2015). Commentary: what's behind the price tag: understanding cost transparency? *European Journal of Marketing*, 49(11/12), 1987–1991. https://doi.org/10.1108/EJM-07-2015-0454
- Olsthoorn, L. (2014). Pushing for Peace: A case study on Fairphone as an exploration of conflict-sensitive consumerism. Radboudt University, Nijmegen.
- Proske, M., Clemm, C., & Richter, N. (2016). *Life Cycle Assessment of the Fairphone 2* (p. 73). Berlin: Fraunhofer IZM.
- Proske, M., Schischke, K., Sommer, P., Trinks, T., Nissen, N. F., & Lang, K.-D. (2016). Experts View on the Sustainability of the Fairphone 2 (pp. 1–7). IEEE. https://doi.org/10.1109/EGG.2016.7829811
- SOMO. (2017). Stop Child Labour. Retrieved from http://www.stopchildlabour.eu/assets/Overview.pdf
- van Abel, B., Evers, L., Klaassen, R., & Troxler, P. (2011). *Open Design Now*. Amsterdam: Waag Society. Retrieved from http://opendesignnow.org/index.php/tag/newly-opened/
- van der Velden, M. (2014). Re-politicising Participatory Design: What can we learn from Fairphone. *Culture and Technology and Communication (CaTaC14)*. Retrieved from http://dis.ifi.uio.no/sites/default/files/googlescholar/maja-van-der-velden-fairphone.pdf
- Waag Society, & Fairphone. (2013). Fairphone Open Design Bootcamp (p. 24). Amsterdam. Retrieved from http://waag.org/sites/waag/files/public/Publicaties/bootcamp-booklet.pdf
- Wernink, T. (2013, July 26). Fairphone | Transparency: a Mission and a Challenge. Retrieved 27 February 2014, from http://www.fairphone.com/2013/07/26/transparency-a-mission-and-a-challenge/
- Wernink, T. (2014). Criticism in a blog what do you think about this? Retrieved 28 February 2014, from https://fairphone.zendesk.com/hc/communities/public/questions/200680086
- Wernink, T., & Strahl, C. (2015). Fairphone: Sustainability from the Inside-Out and Outside-In. In M. D'heur (Ed.), *Sustainable Value Chain Management* (pp. 123–139). Springer International Publishing. Retrieved from http://link.springer.com/chapter/10.1007/978-3-319-12142-0 3
- Widenhorn. (2015). Partnership beyond the first tier: social impact with sub-supplier GSN. Retrieved from https://www.fairphone.com/wp-content/uploads/2015/10/GSN-Improvement-Plan-Oct-2015.pdf#page=6

Resources

- [1] W. Steffen *et al.*, 'Planetary boundaries: Guiding human development on a changing planet', *Science*, vol. 347, no. 6223, p. 1259855, Feb. 2015.
- [2] J. Rockström *et al.*, 'A safe operating space for humanity', *Nature*, vol. 461, no. 7263, pp. 472–475, Sep. 2009.
- [3] K. Raworth, *Doughnut Economics: Seven Ways to Think Like a 21st-Century Economist.* Chelsea Green Publishing, 2017.
- [4] K. Raworth, 'A safe and just space for humanity: can we live within the doughnut', *Oxfam Policy Pract. Clim. Change Resil.*, vol. 8, no. 1, pp. 1–26, 2012.
- [5] R. E. Stake, The Art of Case Study Research. Thousand Oaks: Sage Publications, 1995.
- [6] B. Flyvbjerg, 'Five Misunderstandings About Case-Study Research', *Qual. Inq.*, vol. 12, no. 2, pp. 219–245, Apr. 2006.
- [7] iFixit, 'Smartphone Repairability Scores', 2017. [Online]. Available: https://www.ifixit.com/smartphone-repairability. [Accessed: 12-Nov-2017].
- [8] Duurzaam Ondernemen, 'Bas van Abel (CEO Fairphone) wins prestigious German Environmental Award', Duurzaam Ondernemen, 14-Oct-2016.
- [9] Greenpeace, 'Guide to Greener Electronics', Greenpeace International, Washington, 2017.
- [10] A. S. G. Andrae, 'Method based on market changes for improvement of comparative attributional life cycle assessments', *Int. J. Life Cycle Assess.*, vol. 20, no. 2, pp. 263–275, Feb. 2015.
- [11] A. S. G. Andrae, 'Life-Cycle Assessment of Consumer Electronics: A review of methodological approaches.', *IEEE Consum. Electron. Mag.*, vol. 5, no. 1, pp. 51–60, Jan. 2016.
- [12] M. Güvendik, 'From Smartphone to Futurephone: Assessing the Environmental Impacts of Different Circular Economy Scenarios of a Smartphone Using LCA', TU Delft, Delft University of Technology, 2014.
- [13] Å. Moberg *et al.*, 'Simplifying a life cycle assessment of a mobile phone', *Int. J. Life Cycle Assess.*, vol. 19, no. 5, pp. 979–993, Feb. 2014.
- [14] D. da G. e S. V. M. de Moraes, T. B. Rocha, and M. R. Ewald, 'Life cycle assessment of cell phones in Brazil based on two reverse logistics scenarios', *Production*, vol. 24, no. 4, pp. 735–741, Dec. 2014.
- [15] M. Proske, C. Clemm, and N. Richter, 'Life Cycle Assessment of the Fairphone 2', Fraunhofer IZM, Berlin, 2016.
- [16] D. Prunel, E. Lees Perasso, A. Roy, and C. Moulin, 'Environmental labelling of mobile phones: LCA standardisation process', in *ICT for Sustainability 2014 (ICT4S-14)*, 2014.
- [17] E. Rodriguez, O. Carrasquillo, C. Lee, J. Lee, and A. Zhou, 'iGo Green: A Life Cycle Assessment of Apple's iPhone', Mar. 2015.
- [18] Samsung, 'Life-cycle Assessment for Mobile Phones'.
- [19] J. Seppälä and T. Mattila, 'Final Deliverable W6, D6.3: Case Study: Information technology (Multifunctional mobile devices) Final sustainability assessment', Finnish Environment Institute, Helsinki, 2013.
- [20] J. Suckling and J. Lee, 'Redefining scope: the true environmental impact of smartphones?', *Int. J. Life Cycle Assess.*, vol. 20, no. 8, pp. 1181–1196, Jun. 2015.
- [21] M. Wilhelm, M. Hutchins, C. Mars, and C. Benoit-Norris, 'An overview of social impacts and their corresponding improvement implications: a mobile phone case study', *J. Clean. Prod.*, vol. 102, pp. 302–315, Sep. 2015.
- [22] T. Zink, F. Maker, R. Geyer, R. Amirtharajah, and V. Akella, 'Comparative life cycle assessment of smartphone reuse: repurposing vs. refurbishment', *Int. J. Life Cycle Assess.*, vol. 19, no. 5, pp. 1099–1109, May 2014.
- [23] J. R. Suckling and J. Lee, 'Integrating Environmental and Social Life Cycle Assessment: Asking the Right Question', *J. Ind. Ecol.*, p. n/a-n/a, Mar. 2017.
- [24] M. Ercan, J. Malmodin, P. Bergmark, E. Kimfalk, and E. Nilsson, 'Life Cycle Assessment of a Smartphone', Ericsson Research, Ericsson AB, Stockholm, 2016.
- [25] E. M. Ercan, 'Global warming potential of a smartphone: Using life cycle assessment methodology', 2013.
- [26] O. Andersen, J. Hille, G. Gilpin, and A. S. G. Andrae, 'Life Cycle Assessment of electronics', in 2014 IEEE Conference on Technologies for Sustainability (SusTech), 2014, pp. 22–29.
- [27] A. S. G. Andrae and M. S. Vaija, 'Precision of a Streamlined Life Cycle Assessment Approach Used in Eco-Rating of Mobile Phones', *Challenges*, vol. 8, no. 2, p. 21, Aug. 2017.

- [28] UNEP, 'Hotspots Analysis Overarching Methodological Framework', Final draft, 2016.
- [29] K. Bienge *et al.*, 'Sustainability Hot Spot Analysis: A streamlined life cycle assessment towards sustainable food chains', in *9th European IFSA Symposium*, *Vienna*, 2010, pp. 4–7.
- [30] H. Wallbaum and N. Kummer, 'Entwicklung einer Hot Spot-Analyse zur Identifizierung der Ressourcenintensitäten in Produktketten und ihre exemplarische Anwendung: Projekt-Ergebnisse', 2006.
- [31] C. Liedtke, C. Baedeker, S. Kolberg, and M. Lettenmeier, 'Resource intensity in global food chains: the Hot Spot Analysis', *Br. Food J.*, vol. 112, no. 10, pp. 1138–1159, Sep. 2010.
- [32] H. Rohn, M. Lukas, K. Bienge, J. Ansorge, and C. Liedke, 'Sustainable resource management: global trends, visions and policies', *Agris Online Pap. Econ. Inform.*, vol. 6, no. 4, pp. 133–143, 2014.
- [33] E. Rodriguez, O. Carrasquillo, C. Lee, J. Lee, and A. Zhou, 'iGo Green: A Life Cycle Assessment of Apple's iPhone', Mar. 2015.
- [34] M. Proske, C. Clemm, and N. Richter, 'Life Cycle Assessment of the Fairphone 2', Fraunhofer IZM, Berlin, 2016
- [35] Å. Moberg *et al.*, 'Simplifying a life cycle assessment of a mobile phone', *Int. J. Life Cycle Assess.*, vol. 19, no. 5, pp. 979–993, Feb. 2014.
- [36] M. Ercan, J. Malmodin, P. Bergmark, E. Kimfalk, and E. Nilsson, 'Life Cycle Assessment of a Smartphone', Ericsson Research, Ericsson AB, Stockholm, 2016.
- [37] ETSI, 'Environmental Engineering (EE); Methodology for environmental Life Cycle Assessment (LCA) of Information and Communication Technology (ICT) goods, networks and services', ETSI, Sophia Antipolis, France, ETSI ES 203 199 V1.3.1 (2015-02), 2015.
- [38] J. Suckling and J. Lee, 'Redefining scope: the true environmental impact of smartphones?', *Int. J. Life Cycle Assess.*, vol. 20, no. 8, pp. 1181–1196, Jun. 2015.
- [39] Samsung, 'Product Life Cycle Assessment for Mobile Product', Samsung, 2017.
- [40] Samsung, 'Life-cycle Assessment for Mobile Phones', n.d.
- [41] S. Joshi and T. C. Pargman, 'In Search of Fairness: Critical Design Alternatives for Sustainability', *Aarhus Ser. Hum. Centered Comput.*, vol. 1, no. 1, p. 4, Oct. 2015.
- [42] K. Müller, 'Design for Environment', in *Organizations' Environmental Performance Indicators*, Springer, Berlin, Heidelberg, 2013, pp. 45–52.
- [43] European Commission, 'Ecodesign Growth European Commission', *Growth*, 2017. [Online]. Available: /growth/industry/sustainability/ecodesign en. [Accessed: 26-Nov-2017].
- [44] European Commission, 'Eco-Design Your Future', 2012.
- [45] D. Maxwell and R. van der Vorst, 'Developing sustainable products and services', *J. Clean. Prod.*, vol. 11, no. 8, pp. 883–895, Dec. 2003.
- [46] L. M. Birou and S. E. Fawcett, 'Supplier Involvement in Integrated Product Development: A Comparison of US and European Practices', *Int. J. Phys. Distrib. Logist. Manag.*, vol. 24, no. 5, pp. 4–14, Jun. 1994.
- [47] P. Thompson and C. Sherwin, 'Awareness': sustainability by industrial design', in *Sustainable Solutions*, Sheffield, UK: Greenleaf, 2001, pp. 349–363.
- [48] iFixit, 'Smartphone Repairability Scores', 2017. [Online]. Available: https://www.ifixit.com/smartphone-repairability. [Accessed: 27-Nov-2017].
- [49] Statista, 'Most used materials in a smartphones | Statistics', *Statista*, 2017. [Online]. Available: https://www.statista.com/statistics/270454/top-10-materials-in-a-smartphone/. [Accessed: 13-Nov-2017].
- [50] Oeko-Institut, 'Outlining Environmental Challenges in the Non-Fuel Mining Sector', Oeko-Institut, Freiburg, 2016.
- [51] J. J. Swenson, C. E. Carter, J.-C. Domec, and C. I. Delgado, 'Gold Mining in the Peruvian Amazon: Global Prices, Deforestation, and Mercury Imports', *PLOS ONE*, vol. 6, no. 4, p. e18875, Apr. 2011.
- [52] E. de Haan, F. Scheele, and V. Kiezebrink, 'Cobalt blues: Environmental pollution and human rights violations in Katanga's copper and cobalt mines', SOMO, Amsterdam, 2016.
- [53] T. C. Wanger, 'The Lithium future-resources, recycling, and the environment', *Conserv. Lett.*, vol. 4, no. 3, pp. 202–206, 2011.
- [54] D. P. Edwards, S. Sloan, L. Weng, P. Dirks, J. Sayer, and W. F. Laurance, 'Mining and the African Environment', *Conserv. Lett.*, vol. 7, no. 3, pp. 302–311, May 2014.
- [55] H. U. Dibal, E. Emoubome, I. C. Lekmang, and S. J. Mallo, 'Socio economic and environmental impact of artisanal mining in parts of Naraguta sheet 168, north central Nigeria', *Ethiop. J. Environ. Stud. Manag.*, vol. 9, no. 1, pp. 852–864, Jan. 2016.
- [56] S. Dondeyne, E. Ndunguru, P. Rafael, and J. Bannerman, 'Artisanal mining in central Mozambique: Policy and environmental issues of concern', *Resour. Policy*, vol. 34, no. 1–2, pp. 45–50, Mar. 2009.
- [57] A. K. Donkor, V. K. Nartey, J. C. Bonzongo, and D. K. Adotey, 'Artisanal mining of gold with mercury in Ghana', West Afr. J. Appl. Ecol., vol. 9, no. 1, Jan. 2006.

- [58] M. O. Wasiu, O. E. Ayodele, T. I. Ayodele, O. I. Oluremi, O. K. Temitope, and F. O. Temitope, 'Heavy metal contamination in stream water and sediments of gold mining areas of South Western Nigeria', *Afr. J. Environ. Sci. Technol.*, vol. 10, no. 5, pp. 150–161, Jan. 2016.
- [59] B. Agnieszka, C. Tomasz, and W. Jerzy, 'Chemical properties and toxicity of soils contaminated by mining activity', *Ecotoxicology*, vol. 23, no. 7, pp. 1234–1244, Sep. 2014.
- [60] D. P. Tripathy and J. P. Lem, 'Environmental impacts of disposal of mining wastes and mill tailings in Papua New Guinea (PNG) mines', *ResearchGate*, vol. 28, no. 1, pp. 21–28, Jan. 2009.
- [61] UNDP, 'Mapping Mining to the Sustainable Development Goals: An Atlas', UNDP, 2016.
- [62] Y. Li, Y. Wang, X. Gou, Y. Su, and G. Wang, 'Risk assessment of heavy metals in soils and vegetables around non-ferrous metals mining and smelting sites, Baiyin, China', *J. Environ. Sci. China*, vol. 18, no. 6, pp. 1124–1134, 2006.
- [63] S. Squadrone *et al.*, 'Human exposure to metals due to consumption of fish from an artificial lake basin close to an active mining area in Katanga (D.R. Congo)', *Sci. Total Environ.*, vol. 568, pp. 679–684, Oct. 2016.
- [64] N. Tsurukawa, S. Prakash, and A. Manhart, 'Social impacts of artisanal cobalt mining in Katanga, Democratic Republic of Congo', Oeko-Institut, Freiburg, 2011.
- [65] Institute for Applied Ecology, 'Resource Efficiency in the ICT Sector', Greenpeace Germany, Berlin, 2016.
- [66] E. M. Attua, S. T. Annan, and F. Nyame, 'Water quality analysis of rivers used as drinking sources in artisanal gold mining communities of the Akyem-Abuakwa area: A multivariate statistical approach', *Ghana J. Geogr.*, vol. 6, no. 1, pp. 24 41, Jan. 2014.
- [67] Human Rights Watch, "You'll Be Fired if You Refuse": Labor Abuses in Zambia's Chinese State-owned Copper Mines', HRW, Washington, 2011.
- [68] J. Amankwah-Amoah, 'Global business and emerging economies: Towards a new perspective on the effects of e-waste', *Technol. Forecast. Soc. Change*, vol. 105, pp. 20–26, Apr. 2016.
- [69] Human Rights Watch, 'A Poisonous Mix: Child Labor, Mercury, and Artisanal Gold Mining in Mali', HRW, Washington, 2011.
- [70] Human Rights Watch, 'Toxic Oil: Child Labor and Mercury Exposure in Tanzania's Small-Scale Gold Mines', HRW, Washington, 2013.
- [71] G. Agyei, 'Internationalisation of Artisanal and Small Scale Mining in Ghana: Opportunities and Challenges', *Ghana Min. J.*, vol. 16, no. 2, pp. 20–27, Jan. 2016.
- [72] Partnership Africa Canada, 'Women in the Artisanal Gold Mining Sector in the Democratic Republic of Congo', PAC, Ottawa, 2014.
- [73] Human Rights Watch, 'Precious Metal, Cheap Labor: Child Labor and Corporate Responsibility in Ghana's Artisanal Gold Mines', HRW, Washington, 2015.
- [74] I. Schipper, E. de Haan, and M. van Dorp, 'Gold from children's hands: Use of child-mined gold by the electronics sector', SOMO, Amsterdam, 2015.
- [75] P. B. Olayide, J. E. Olawoye, and O. E. Olayide, 'Gender Dimensions of Rural Livelihoods in Artisanal and Small-scale Mining in Itesiwaju Local Government Area of Oyo State, Nigeria', *Afr. J. Sustain. Dev.*, vol. 3, no. 1, pp. 72–87, Jan. 2013.
- [76] Partnership Africa Canada, 'All That Glitters is Not Gold: Dubai, Congo, and the Illicit Trade of Conflict Minerals', PAC, Ottawa, 2014.
- [77] Partnership Africa Canada, 'The West African El Dorado: Mapping the Illicit Trade of Gold in Côte d'Ivoire, Mali and Burkina Faso', PAC, Ottawa, 2017.
- [78] L. Gerritsen, 'Fairphone 2 good vibrations with conflict-free tungsten', *Fairphone*, 20-Jun-2016. [Online]. Available: https://www.fairphone.com/en/2016/06/20/fairphone-2-good-vibrations-with-conflict-free-tungsten-2/. [Accessed: 21-Nov-2017].
- [79] Fairtrade International, 'Fairtrade International (FLO): Standards for Small Producer Organizations'. [Online]. Available: https://www.fairtrade.net/standards/our-standards/small-producer-standards.html. [Accessed: 20-Nov-2017].
- [80] SOMO, 'Electronics companies are doing far too little yet to eradicate child labour from gold mining', *Stop Child Labour*, 08-Jun-2016. [Online]. Available: http://www.stopchildlabour.eu/electronics-companies-are-yet-doing-far-too-little-to-eradicate-child-labour-from-gold-mining/. [Accessed: 29-Nov-2017].
- [81] Fairphone, 'Smartphone Material Profiles', The Dragonfly Initiative, 2017.
- [82] Fairphone, 'A closer look at our efforts to improve cobalt sourcing', *Fairphone*, 15-Nov-2017. [Online]. Available: https://www.fairphone.com/nl/2017/11/15/closer-look-efforts-improve-cobalt-sourcing/. [Accessed: 20-Nov-2017].
- [83] Fairphone, 'Fairphone Factsheet', Fairphone, Amsterdam, 2016.

- [84] A. Harris, 'Dragging out the best deal: How billion dollar margins are played out on the backs of electronics workers', GoodElectronics, Amsterdam, 2014.
- [85] R. Andrew, 'Structural Path Analyses of "Electronic Equipment Manufacturing" in four countries (Internal SMART Report)', Cicero, Oslo [usw.], 2017.
- [86] B. West, 'Chinese coal-fired electricity generation expected to flatten as mix shifts to renewables', *Today in Energy*. [Online]. Available: https://www.eia.gov/todayinenergy/detail.php?id=33092. [Accessed: 27-Nov-2017].
- [87] D. Prunel, E. Lees Perasso, A. Roy, and C. Moulin, 'Environmental labelling of mobile phones: LCA standardisation process', in *ICT for Sustainability 2014 (ICT4S-14)*, 2014.
- [88] M.-H. Kim, H. Kim, and D. Paek, 'The health impacts of semiconductor production: an epidemiologic review', *Int. J. Occup. Environ. Health*, vol. 20, no. 2, pp. 95–114, Jun. 2014.
- [89] Asia Monitor Resource Centre, 'Labour Rights in High Tech Electronics: Case Studies of Workers' Struggles in Samsung Electronics and its Asian Suppliers', AMRC, Hong Kong, 2013.
- [90] J. Chan, P. Fung, and P. Overeem, 'The Poisonous Pearl: Occupational chemical poisoning in the electronics industry in the Pearl River Delta, People's Republic of China', Good Electronics, Amsterdam, 2016
- [91] J. Seppälä and T. Mattila, 'Final Deliverable W6, D6.3: Case Study: Information technology (Multifunctional mobile devices) Final sustainability assessment', Finnish Environment Institute, Helsinki, 2013.
- [92] China Labor Watch, 'Study Casts Doubts on Apple's Ethical Standards: Research on 1,261 pay stubs shows that Apple's protection of workers is false advertisement', CLW, New York, 2016.
- [93] China Labor Watch, 'Apple is the Source of Mistreatment of Chinese Workers', CLW, 2016.
- [94] China Labor Watch, 'The Dark Side of Samsung's Corporate Social Responsibility Comparative Studies Cast Doubt on the Reliability of Samsung's Sustainability Report', CLW, New York, 2016.
- [95] A. Evermann, 'The ICT sector in the spotlight: Leverage of public procurement decisions on working conditions in the supply chain', WEED, Berlin, 2014.
- [96] K. Matsuzaki, 'Electronics industry, organizing and fighting against precarious work', Industriall, 2015.
- [97] J. Wilde-Ramsing and E. de Haan, 'The High Cost of Calling: Critical Issues in the Mobile Phone Industry', Social Science Research Network, Rochester, NY, SSRN Scholarly Paper ID 1660422, Dec. 2006.
- [98] Industriall and ITUC, 'Samsung Modern Tech, Medieval Conditions', Industriall, Geneva, 2016.
- [99] Greenpeace, 'Guide to Greener Electronics', Greenpeace International, Washington, 2017.
- [100] Fairphone, 'Fairphone List of Suppliers'. 2017.
- [101] M. Proske, K. Schischke, P. Sommer, T. Trinks, N. F. Nissen, and K.-D. Lang, 'Experts View on the Sustainability of the Fairphone 2', 2016, pp. 1–7.
- [102] Fairphone, 'Worker Welfare Fund Fairphone 2', Fairphone, 15-Jun-2015. .
- [103] Widenhorn, 'Partnership beyond the first tier: social impact with sub-supplier GSN'. 2015.
- [104] M. Lempers, 'Progress and challenges to improving working conditions with our Fairphone 2 manufacturer', Fairphone, 18-Aug-2016. [Online]. Available: https://www.fairphone.com/en/2016/08/18/progress-challenges-improving-working-conditions-fairphone-2-manufacturer/. [Accessed: 19-Nov-2017].
- [105] Fairphone, 'Social Assessment Program: Hi-P', Amsterdam, 2015.
- [106] eMarketer, 'Mobile Phone, Smartphone Usage Varies Globally', 2017. [Online]. Available: https://www.emarketer.com/Article/Mobile-Phone-Smartphone-Usage-Varies-Globally/1014738. [Accessed: 12-Nov-2017].
- [107] J. Suckling and J. Lee, 'Redefining scope: the true environmental impact of smartphones?', *Int. J. Life Cycle Assess.*, vol. 20, no. 8, pp. 1181–1196, 2015.
- [108] J. Moltó, S. Egea, J. A. Conesa, and R. Font, 'Thermal decomposition of electronic wastes: Mobile phone case and other parts', *Waste Manag.*, vol. 31, no. 12, pp. 2546–2552, 2011.
- [109] K. Becker, 'The Informal Economy', SIDA, 2004.
- [110] M. K. Akormedi, 'Working Conditions of Electronic Waste Workers at Abgogbloshie, Accra', University of Ghana, Accra, 2012.
- [111] J. O. Babayemi, O. Osibanjo, and R. Weber, 'Material and substance flow analysis of mobile phones in Nigeria: a step for progressing e-waste management strategy', *J. Mater. Cycles Waste Manag.*, pp. 1–12, Feb. 2016.
- [112] G. Zhao, H. Zhou, and Z. Wang, 'Concentrations of selected heavy metals in food from four e-waste disassembly localities and daily intake by local residents', *J. Environ. Sci. Health Part A*, vol. 45, no. 7, pp. 824–835, May 2010.

- [113] L. Zheng *et al.*, 'Blood lead and cadmium levels and relevant factors among children from an e-waste recycling town in China', *Environ. Res.*, vol. 108, no. 1, pp. 15–20, Sep. 2008.
- [114] M. Oteng-Ababio, 'An Overview of Waste Electrical and Electronic Recycling activities at Accra, Ghana', University of Ghana, Accra, 2017.
- [115] C.-C. Wu, L.-J. Bao, S. Tao, and E. Y. Zeng, 'Dermal Uptake from Airborne Organics as an Important Route of Human Exposure to E-Waste Combustion Fumes', *Environ. Sci. Technol.*, vol. 50, no. 13, pp. 6599–6605, Jul. 2016.
- [116] G. Zhao *et al.*, 'PBBs, PBDEs, and PCBs in foods collected from e-waste disassembly sites and daily intake by local residents', *Sci. Total Environ.*, vol. 407, no. 8, pp. 2565–2575, Apr. 2009.
- [117] ILO, 'Tackling informality in e-waste management: The potential of cooperative enterprises', ILO, Geneva, 2014.
- [118] S. B. Wath, P. S. Dutt, and T. Chakrabarti, 'E-waste scenario in India, its management and implications', *Environ. Monit. Assess.*, vol. 172, no. 1–4, pp. 249–262, 2011.
- [119] M. Oteng-Ababio, 'When necessity begets ingenuity: e-waste scavenging as a livelihood strategy in Accra, Ghana', *Afr. Stud. Q.*, vol. 13, no. 1/2, p. 1, 2012.
- [120] K. Daum, J. Stoler, and R. J. Grant, 'Toward a More Sustainable Trajectory for E-Waste Policy: A Review of a Decade of E-Waste Research in Accra, Ghana', *Int. J. Environ. Res. Public. Health*, vol. 14, no. 2, Feb. 2017.
- [121] M. Ballester, 'Collecting used phones, from Africa to Europe', *Fairphone*, 01-Aug-2017. [Online]. Available: https://www.fairphone.com/nl/2017/08/01/collecting-used-phones-from-africa-to-europe/. [Accessed: 21-Nov-2017].

SMART DELIVERABLE No. D4.1



SMART.UIO.NO